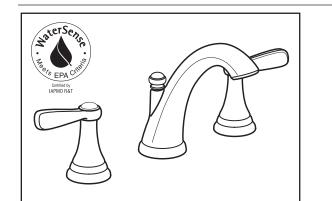
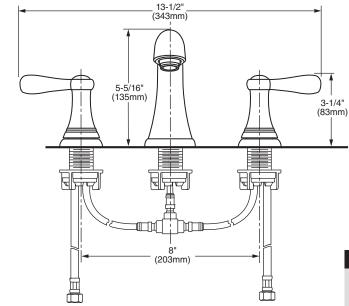
merican Standard

MARQUETTE[™]

Style That Works Better





GENERAL DESCRIPTION:

Cast brass valve bodies with reinforced flexible hose connections for 6" to 12" (152mm to 305mm) installations. 1/4 turn washerless ceramic disc valve cartridges. One-half inch brass male inlets. 20" (500mm) long flexible stainless steel drain cable is pre-assembled to faucet body. Speed Connect[®] pre-assembled drain body with 1-1/4 inch (32mm) tail piece. 1.5 gpm/5.6L/min. maximum flow rate.

PRODUCT INCLUDES:

Brass Construction: Durable. Ideal for prolonged contact with water.

Ceramic Disc Valve Cartridges: Smooth handle operation and assures a lifetime of drip-free performance.

Lead Free: Faucet contains $\leq 0.25\%$ total lead content by weighted average.

SUGGESTED SPECIFICATION:

MODEL NUMBER:

7768F Widespread Lavatory Speed Connect[®] pre-assembled drain. Lever handles. Polished Chrome finish. SKU# 211-120.

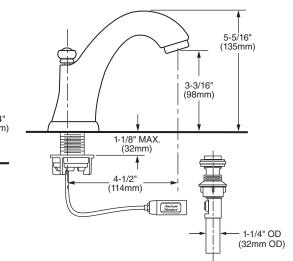
DUAL CONTROL WIDESPREAD BATH FAUCET

FEATURES THE SPEED CONNECT® INSTALLATION SYSTEM

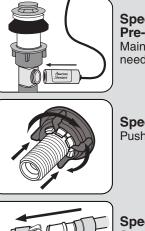
□ 7768SF Widespread Lavatory Speed Connect[®] pre-assembled drain. Lever handles. Satin Nickel (PVD) finish. SKU# 621-193.

7768EBF Widespread Lavatory

Speed Connect[®] pre-assembled drain. Lever handles. Estate Bronze finish. SKU# 563-863.



No-Tools Speed Connect[®] Installation System



Speed Connect[®] Pre-Assembled Drain: Maintenance-Free and never needs adjusting



Speed Connect®: Snap together and lock for easy, watertight connection

Dual control widespread lavatory faucet shall feature cast brass valve bodies with reinforced flexible hose connections for 6" to 12" installations. Shall also feature 1/4 turn washerless ceramic disc valve cartridges. Shall also feature a drain body with stainless steel cable actuation. Fitting shall be American Standard Model # 7768F, SKU# 211-120. Model # 7768SF, SKU# 621-193. Model # 7768EBF, SKU# 563-863.

verican Standard

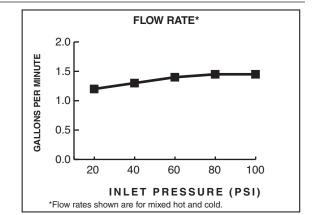
Style That Works Better

MARQUETTE[™] DUAL CONTROL WIDESPREAD BATH FAUCET FEATURES THE SPEED CONNECT[®] INSTALLATION SYSTEM

CODES AND STANDARDS

These products meet or exceed the following codes and standards:

ANSI A117.1 ASME A112.18.1 CSA B 125 NSF 61/Section 9



Product Number	Description
7768F	Lavatory faucet. Lever handles. Speed Connect [®] Installation System. Polished Chrome finish. SKU# 211-120.
7768SF	Lavatory faucet. Lever handles. Speed Connect [®] Installation System. Satin Nickel (PVD) finish. SKU# 621-193.
7768EBF	Lavatory faucet. Lever handles. Speed Connect [®] Installation System. Estate Bronze finish. SKU# 563-863.

Area Meets the American Disabilities Act Guidelines and **ANSI A117.1** Requirements for the physically challenged.