









Quality Tools Main catalogue





Campbell® · Caulk Master® · Crescent® · Lufkin® · Nicholson™ · Plumb® · H.K.Porter® · Weller® · Wiss®

Dear Customers!

Welcome to our new Hand Tools Catalogue

We are pleased to present to you our new programme of handtools. Just everything that you expect from a tool supplier.

Apex Tools is a manufacturer and marketer of premium quality hand tools, chain, and specialty products for the industrial, commercial, and consumer markets. Apex Tools brands and products are recognized worldwide, and include many market leaders, such as Campbell[®] chain, Crescent[®] brand adjustable wrenches, Nicholson[™] files, Weller[®] soldering products, and Wiss[®] snips.

Apex Tools maintains extensive global manufactur-ing and marketing facilities with a network of distributors and whole-salers supplying Apex´s famous product lines to industry worldwide, as well as to hardware stores, mass merchandisers, hobby, crafts and multiple retailers. Tools for every job!

Campbell® - Chains, ropes, clamps, blocks, and fittings

Caulk Master® - Air powered dispensing products

Crescent® - Wrenches, pliers, drivers, and tool sets

Diamond® - Horseshoes and farrier tools

Erem® – Precision pliers, cutters, and tweezers
Kahnetics® – Automated and manual dispensing systems

Lufkin® – Tapes and levels

Nicholson[™] – Files, rasps, saws, and multi-purpose tools

Plumb® — Hammers and wrecking bars
H.K. Porter® — Bolt, cable, and strap cutters
Weller® — Soldering and desoldering tools
Wire-Wrap® — Solderless connection equipment
Wiss® — Scissors, snips, and cutters

Xcelite® - Drivers, pliers, cutters, kits, and sets

With the combined resources of Apex Tool Group, LLC., Apex Tools is soundly based to maintain and develop its reputation for producing quality tools and equipment worthy of tradesmen, professionals, and craftmen.

Experience progress in minute detail with strong brands.





Need more information? Contact us:

Germany

 \searrow

Cooper Tools GmbH Carl-Benz-Str. 2 74354 Besigheim Postfach 13 51 74351 Besigheim

+49 (0)7143 / 580-0

FAX

+49 (0)7143 / 580-108

(Q)

tools-eu@apextoolgroup.com

Italy

M

Apex Tool S.r.l. Viale Europa 80 20090 CUSAGO (MI)

+39 (02) 9033101

FAX

+39 (02) 90394231

(Q)

cht-italy@apextoolgroup.com

The Netherlands

 \square

Cooper Tools B.V. Phileas Foggstraat 16 7821 AK Emmen P.O. Box 53 7800 AB Emmen



+31(0)591 - 66 75 00



+31(0)591 - 66 75 95



cs.emmen@apextoolgroup.com

Great Britain

 \searrow

Cooper Tools A Division of Cooper (GB) Ltd. 4th Floor Pennine House Washington Tyne & Wear **NE37 1LY**



+44 (0)191 419 7700



+44 (0)191 417 9421



UK@apextoolgroup.com

France



Cooper Tools S.A.S. 25 Av. Maurice Chevalier BP 46 77832 Ozoir-la-Ferrière Cedex



+33 (0) 1.60.18.55.49 ou +33 (0) 1.60.18.55.40



+33 (0) 1.64.40.33.05



cht-France@apextoolgroup.com

Subject to technical alterations and amendments! Errors and Omissions excluded.

www.apextoolgroup.eu





Campbell®

$\textbf{Campbell}^{^{\text{o}}}$

Campbell® Table of Contents

Contents	Page No.
Chain Shop 1000	9-11
Rope Shop 1000	12-15
Free Standing Chain and Rope Displays "Type 670"	16–19
Chain Display "ECD 1"	20
Chains	21–24
Ropes	25-26
Tie Downs & Slings	27
Accessories	28-32
Parts for Displays	33-35
Hooks	36-37
Latch Kits for Hooks	38
Swivels	39
Swaging Tool & Ferrules and Stops	40
Magnet Chains (bell type)	41
Lifting Clamps	42-53
Drum Deheader	54
Campbell® Numerical Index	243



Chain Shop 1000

Campbell® introduces into the European market a simple and easily maintained display system – of a similar design to that which has already become the top selling method in DIY shops and large multiple retail outlets in the USA. This display system was developed specially for the European market and fits to most display units.

A newly developed tray-system removes the need for axles – chain dispensing is easy, as its reel replacement when re-stocking is required.

This style of storage and display ensures the maximum amount of products shown in the minimum amount of space.

Chain Shop 1000

A complete chain shop consists of:

· Display shelves

The number of display shelves that can be fixed depends on the height of the display unit.

· Metre rule

The metre rule is labelled with EAN-codes and product code no. and have free space for price labels.


· Chain cutter

The powerful chain cutter for easy cutting of all steel chains up to 6 mm link diameter.

The chain cutter is of a rugged construction and maintenance free.

· Display header

The header can be fixed to pegboards with adapters and special hooks and is available in different languages.





Chain Shop 1000

Shelves of chains on reels for merchandiser display with 1000 mm width, code no. T0120721000.

- inside use
- outside use
- stainless steel



Stainless steel				
Code No.	Description	d x t x b / mm	Reel-Type	m per Reel
Row 1 (complete)				
T0120711017	Deco-Chain round, brass plated	2,0 x 15 x 10	В	50
T0120711077 •	Deco-Chain round, black	2,0 x 15 x 10	В	50
T0120711314 •	Deco-Chain round, solid brass	2,8 x 19 x 15	В	30
T0120716077	Deco-Chain squared, black	4,0 x 29 x 17	В	20
T0120717277 •	Deco-Chain squared, black	3,5 x 38 x 20	В	20
T0120717297 •	Deco-Chain squared, burnished	3,5 x 38 x 20	В	20
T0120713217	Deco-Chain cathedral, brass plated	2,8 x 39 x 20	В	20
T0120713277	Deco-Chain cathedral, black	2,8 x 39 x 20	В	20
T0120713297 •	Deco-Chain cathedral, burnished	2,8 x 39 x 20	В	20
Row 2 (complete)				
T0120711027	Deco-Chain round, nickel plated	2,0 x 15 x 10	В	50
T0120711027	Deco-Chain round, mcker plated Deco-Chain round, white epoxy coated	2,0 x 15 x 10	В В	50
T0120711007	Deco-Chain round, write epoxy coated Deco-Chain squared, brass plated	2,0 x 16 x 9	В В	50
T0120714017	Deco-Chain squared, black		В	50
T0120714077	Deco-Chain squared, burnished	2,0 x 16 x 9 2,0 x 16 x 9	В В	50 50
T0120714097 • T0120715017 •	Deco-Chain squared, burnished Deco-Chain squared, brass plated	3,0 x 28 x 14	В В	20
	• • • •	· · · · · · · · · · · · · · · · · · ·	В В	20
T0120715077 • T0120715097 •	Deco-Chain squared, black	3,0 x 28 x 14	В	20
T0120715097 •	Deco-Chain squared, burnished Deco-Chain squared, white epoxy coated	3,0 x 28 x 14 3,0 x 28 x 14	В	20
Row 3A (complete) T0120711917	Forcat-Chain, brass plated	1,1 x 5 x 5	А	25
T0120711927 •	Forcat-Chain, nickel plated	1,1 x 5 x 5	A	25
T0120717017 •	Gourmette-Chain, brass plated	1,2 x 3,5 x 4	A	25
T0120717027	Gourmette-Chain, nickel plated	1,2 x 3,5 x 4	A	25
T0120719017 •	Gourmette-Chain, brass plated	1,5 x 4 x 5	A	25
T0120719027	Gourmette-Chain, nickel plated	1,5 x 4 x 5	A	25
T0120712017 •	Twist link Chain, brass plated	2,0 x 8 x 7	A	15
T0120712027	Twist link Chain, nickel plated	2,0 x 8 x 7	A	15
T0120712517 •	Twist link Chain, brass plated	2,5 x 7 x 9	A	10
T0120712527	Twist link Chain, nickel plated	2,5 x 7 x 9	A	10
T0120710767 •	Clock-Chain, Inox, stainless steel	1,6 x 8 x 6	А	25
Row 3B (complete)				
T0120710317	Clock-Chain, brass plated	1,1 x 7 x 4,5	А	50
T0120710517 •	Clock-Chain, brass plated	1,3 x 7,5 x 5	A	25
T0120710527	Clock-Chain, nickel plated	1,3 x 7,5 x 5	A	25
T0120710717 •	Clock-Chain, brass plated	1,6 x 8 x 6	A	25
T0120710727	Clock-Chain, nickel plated	1,6 x 8 x 6	A	25
T0120710737 •	Clock-Chain, lead coloured	1,6 x 8 x 6	A	25
T0120710747 •	Clock-Chain, white epoxy coated	1,6 x 8 x 6	A	25
T0120710757 •	Clock-Chain, solid brass	1,6 x 8 x 6	A	25
T0120713627 •	Ball-Chain, solid brass, nickel plated	3,6	A	25
T0120710217 •	Sash-Chain, solid brass	0,4 x 12,5 x 5	A	50
T0120710227 •	Sash-Chain, solid brass, nickel plated	0,4 x 12,5 x 5	A	50
	ous onam, oona braoo, monor platou	0, 1 A 12,0 A 0	/\	

Campbell®

Chain Shop 1000

inside use

outside use





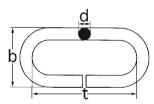
• otaliliooo otool				
Code No.	Description	d x t x b / mm	Reel-Type	m per Reel
Row 4 (complete)			
T0120710624	Victor-Chain, el. galvanized & blue chromed	1,4 x 20 x 6,5	В	90
T0120710524	Victor-Chain, el. galvanized & blue chromed	1,6 x 23 x 7	В	60
T0120710324	Victor-Chain, el. galvanized & blue chromed	2,0 x 28 x 9	В	50
T0120710124	Victor-Chain, el. galvanized & blue chromed	2,5 x 35 x 11	В	30
T0120712034	Victor-Chain, el. galvanized & blue chromed	3,1 x 41 x 14	В	20
T0120710284	Victor-Chain, white epoxy coated	2,2 x 31 x 10	В	30
T0120332007	C-Link Chain, el. galvanized & blue chromed	2,0 x 22 x 9	В	60
T0120313027	A-Link Chain, el. galvanized & blue chromed	2,0 x 12 x 8	В	60
T0120193007	C-Link Chain, Inox, stainless steel	3,0 x 26 x 12	В	25
	C-Link Chain, el. galvanized & blue chromed C-Link Chain, el. galvanized & blue chromed C-Link Chain, el. galvanized & blue chromed	3,0 x 26 x 12 4,0 x 32 x 16 5,0 x 35 x 20	C C	60 58 32
Row 6 (complete T0120313037) A-Link Chain, el. galvanized & blue chromed	3,0 x 16 x 11	С	100
T0120313047	A-Link Chain, el. galvanized & blue chromed	4,0 x 19 x 15	С	50
T0120313067	A-Link Chain, el. galvanized & blue chromed	6,0 x 24 x 23	С	35
Row 7 (complete	•			
T0120993007	Plastic Chain, red/white	6,0 x 40 x 22	С	25
T0120998007	Plastic Chain, black	10,0 x 61 x 33	С	12,5
T0120996060	C-Link Chain, galvanized and red/white epoxy coated	6,0 x 42 x 24	С	25

Chain Dimensions:

d = diameter mm

t = inner length mm

b = outer width mm





Rope Shop 1000

The Campbell® Rope Shop carries all important items for the DIY- and Hardware market:

- · Polypropylene (PP-ropes), twisted and braided versions.
- Natural ropes (sisal)
- Sailing-ropes
- Nylon ropes
- · Wire ropes el. galvanized (also PVC-coated)



Rope Shop 1000

A complete rope shop consists of:

· Display shelves

The number of display shelves that can be fixed depends on the height of the display unit.

· Metre rule

The metre rule is labelled with EAN-codes and code no. and have free space for price labels.

· Rope cutting gun

The rope cutting gun ensures that cut ends do not become frayed.

· Cable cutter

The special cabel cutter cuts all cables easily and ensures that cut ends do not become frayed.

· Display header

The header can be fixed to pegboards with adapters and special hooks and is available in different languages.



Rope Shop 1000

Shelves of ropes on reels for merchandiser display with 1000 mm width, code no. T0120983050.

- Natural ropes
- Universal ropes

Code No.	Description	Diameter mm	Reel-Type	m per Reel
Row 1 (complete)				
T0120980630	Braided Twine PP-multifil, white	3,0	D	450
T0120980631	Braided Twine PP-multifil, yellow	3,0	D	450
T0120980632	Braided Twine PP-multifil, orange	3,0	D	450
T0120980634	Braided Twine PP-multifil, red	3,0	D	450
T0120980635	Braided Twine PP-multifil, mint	3,0	D	450
T0120980637	Braided Twine PP-multifil, blue	3,0	D	450
T0120980638	Braided Twine PP-multifil, brown	3,0	D	450
T0120980639	Braided Twine PP-multifil, black	3,0	D	450
T0120980220	Jalousietwine, 16 x braided, white	2,2	D	500
Row 2 (complete)				
T0120980640	Braided rope PP-multifil, white	4,0	D	180
T0120980650		5,0	D	120
T0120980660		6.0	D	100
T0120980661		6.0	D	100
T0120980662		6.0	D	100
T0120980665		6,0	D	100
T0120980666		6,0	D	100
T0120980761		6,0	D	60
T0120980860	Nylon-Rope twisted, white	6,0	D	60
Row 3 (complete)			_	
T0120980560		6,0	D	60
T0120980060 •		6,0	D	60
T0120981520		2,0	D	153
T0120981530 •		3,0	D	153
T0120981540 •		4,0	D	100
T0120981620		2,0/3,0	D	153
T0120981630 •		3,0/4,5	D	76
T0120980681	Braided Rope PP-multifil, yellow	8,0	E	120
Row 4 (complete)				
T0120980682	Braided Rope PP-multifil, red	8.0	E	120
T0120980683	Braided Rope PP-multifil, blue	8.0	Е	120
T0120980685	Braided Rope PP-multifil, mint	8,0	E	120
T0120980686	Braided Rope PP-multifil, red/green	8.0	Е	120
Row 5 (complete)				
T0120980880	Nylon-Pone twicted white	8.0	С	120
T0120980780	Nylon-Rope twisted, white PP-Rope twisted, orange	8.0	<u>Е</u> Е	120
T0120980580	Sisal-Rope twisted, natural	8.0	E	120
T0120980800	Nylon-Rope twisted, white	10,0	E E	70
10120300000	rayion-mope twisted, white	10,0	L	70
Row 6 (complete)				
T0120980000	Spleitex-Rope twisted, natural	10,0	E	70
T0120980500	Sisal-Rope twisted, natural	10.0	E	70
T0120980700	PP-Rope twisted, orange	10,0	E	70
T0120980100	Sailing-Rope double braided, white/red	10,0	E	70

Recommended accessories are indicated by a • on the pages 28-32



Rope Shop with Prepacked Ropes

The highest possible turnover with rope goods is most commonly reached with prepacked products. Therefore, Campbell® offers all bestsellers in skinpacked versions in baskets or on hasps.

In addition, Campbell® offers a assortment of tie-downs and lifting slings. These products are of the highest quality and are of certified production. All belts are branded with a quality mark and show the stamp of the manufacturer.

Starting with the smallest 250 kg ratchet tie-down for bicycles up to the 3 ton-belt for the professional constructor, Campbell® has everything to offer.

Rope Shop 1000 with Prepacked Ropes

A complete rope shop consists of:

· Display basket racks

The basket racks are delivered with seperate divisions for each individual product.

· Hooks

Hooks for tie-downs, lifting-slings and hasps.

· Metre rule

The metre rule is labelled with EAN-codes and code no. and have free space for price labels.

· Display headers

The header can be fixed at the pegboard with adapters and special hooks and is available in different languages.





First equipment

Length m

Rope Shop with Prepacked Ropes 1000

Width mm

Shelves of ropes with prepacked ropes for merchandiser display with 1000 mm width, code-no. T0120983052.

Load limit

Natural ropes

Code No.

T0120988700

T0120988704

All Purpose Rope, orange

PP-Rope twisted, black/white & Snaphook

Universal ropes

Description

Row 1 (Campbell Tie Downs, 100% Polyester, DIN 60060), complete

now i (Campu	GII 11G	Downs, 100 /0 Folyesiel, Din 00000), complete	•				
T0120982000		Cam Buckle Tie Down, blue	250 kg	25	3	5	5
T0120982001		Cam Buckle Tie Down, blue	250 kg	25	5	5	5
T0120982010		Ratchet Tie Down, one-part, orange	500 kg	25	5	5	5
T0120982011		Ratchet Tie Down & Hook, two-part, orange	500 kg	25	5	5	5
T0120982020		Ratchet Tie Down, one-part, violet	2.000 kg	35	6	5	5
T0120982021		Ratchet Tie Down & Hook, two-part, violet	2.000 kg	35	6	5	5
T0120982030		Ratchet Tie Down, one-part, yellow	3.000 kg	50	8	2	2
T0120982031		Ratchet Tie Down & Hook, two-part, yellow	3.000 kg	50	8	2	2
Code No.		Description	Diameter mm	Length m			First equipment
Row 2 (prepact	ked ro	pe hasps), complete					
T0120986820		Braided Nylon Twine, white	2,5	20	Hasp	5	5
T0120986830	•	Braided Nylon Twine, white	3,5	20	Hasp	5	5
T0120986900	•	PP-Blocking Tape 80 mm, red/white	_	25	Hasp	5	5
T0120986901	•	PP-Blocking Tape 80 mm, red/white	_	50	Hasp	5	5
T0120986760	•	PP-Rope twisted, orange	6,0	20	Hasp	5	5
Row 3 (prepact	ked ro	pe hasps), complete					
T0120986560		Sisal-Rope twisted, natural	6,0	20	Hasp	5	5
T0120986580	•	Sisal-Rope twisted, natural	8,0	10	Hasp	5	5
T0120986660	•	PP-Rope braided, blue/red	6,0	20	Hasp	5	5
T0120986860	•	PA-Rope twisted, white	6,0	20	Hasp	5	5
T0120986880	•	PA-Rope twisted, white	8,0	10	Hasp	5	5
Row 4 (prepact	ked ro	pes in display basket racks/6 cases), complete					
T0120988842		Poly Laundry Twine (Fibre Filling)	4,0	30	Skein	10	20
T0120989300	•	Poly Laundry Twine (Steel Core)	4,0	20	Ring	5	10
T0120989301	•	Poly Laundry Twine (Steel Core)	4,0	30	Ring	5	10
T0120987801	•	Twinny-Twine (2 Balls)	2,0/1,0	10/30	Ball	10	20
T0120987410	•	Hemp-Twine 50 g	0,9	35	Ball	10	40
T0120987800	•	Poly Packing Twine, assorted colours	1,0	80	Ball	10	40
Row 5 (prepact	ked ro	pes in display basket racks/4 cases), complete					
T0120988781		PP-All Purpose Rope, orange	8,0	20	Skein	5	10
T0120988160	•	PP-Boat Rope, twisted & Snaphook, orange	6,0	8	Skein	5	15
T0120987411	•	Cotton Twine, white	1,2	135	Ball	10	10
T0120988840	•	Universal Rope, white	4,8	15	Skein	10	30
Row 6 (prepact	ked ro	pes in display basket racks/3 cases), complete					
T0120988850	•	Synthetic Laundry Twine & 1 Loup	5,0	20	Skein	10	20
T0120988851	•	Synthetic Laundry Twine & 1 Loup	5,0	30	Skein	10	20
T0120988580	•	Sisal Rope twisted	8,0	15	Skein	5	20
		·	,-	-		-	
Row 7 (prepact	ked ro	pes in display basket racks/3 cases), complete					
T0120988780	•	All Purpose Rope, orange	8,0	25	Skein	5	5
		1 1 / "	,-				

10,0

14,0

25

10

Skein

Skein

5

5

5



Free-Standing Chain and Rope Displays

The new free-standing chain and rope displays from Campbell® ensures the maximum amount of products shown in the minimum amount of space.

The displays feature:

- · Display header with colour code in different languages.
- Tray-system without need for axles chain dispensing is easy, as its reel replacement when re-stocking is required.
- · Built-in metric rule.
- · Colored labels.
- · Built-in chain cutter and/or rope cutting heat gun.
- · Size: Width 700 mm, Height 2250 mm, Depth 600 mm.

Campbell® Chain Display Free-Standing Type 670



Campbell® Rope Display Free-Standing Type 670



Campbell® Chain & Rope Display Free-Standing Type 670





Chain Display "Type 670"

- inside use
- outside use
- stainless steel



Stanness steel		- t		
Code No.	Description	d x t x b / mm	Reel-Type	m per Ree
Row 1 (complete)				
T0120711017 •	Deco Chain round, brass plated	2,0 x 15 x 10	В	50
T0120711077 •	Deco Chain round, black	2,0 x 15 x 10	В	50
T0120717277 •	Deco Chain twisted, black	3,5 x 37 x 20	В	20
T0120717297 •	Deco Chain twisted, burnished	3,5 x 37 x 20	В	20
T0120713217 •	Deco Chain chathedral, brass plated	2,8 x 39 x 20	В	20
T0120713277 •	Deco Chain chathedral, black	2,8 x 39 x 20	В	20
Row 2 (complete)				
T0120711027	Deco Chain round, nickel plated	2,0 x 15 x 10	В	50
T0120711087 •	Deco Chain round, white	2,0 x 15 x 10	В	50
T0120714017	Deco Chain squared, brass plated	2,0 x 16 x 9	В	50
T0120714077	Deco Chain squared, black	2,0 x 16 x 9	В	50
T0120715017	Deco Chain squared, brass plated	3,0 x 29 x 14	В	20
T0120715077 •	Deco Chain squared, black	3,0 x 29 x 14	В	20
Row 3A (complete)				
T0120711927	Forcat Chain, nickel plated	1,1 x 5 x 5	A	25
T0120719017 •	Gourmette Chain, brass plated	1,5 x 4 x 5	A	25
T0120719027	Gourmette Chain, nickel plated	1,5 x 4 x 5	Α	25
T0120712027	Twist Link Chain, nickel plated	2,0 x 8 x 7	Α	15
T0120712517	Twist Link Chain, brass plated	2,5 x 7 x 9	A	10
T0120712527	Twist Link Chain, nickel plated	2,5 x 7 x 9	Α	10
T0120710767 •	Clock Chain, Inox, stainless steel	1,6 x 8 x 6	А	25
Dow 2D (complete)				
Row 3B (complete) T0120710527	Clock Chain, nickel plated	1,3 x 7,5 x 6	A	25
T0120710717	Clock Chain, brass plated	1,6 x 8 x 6	A	25
T0120710727	Clock Chain, nickel plated	1,6 x 8 x 6	A	25
T0120710727	Clock Chain, lead coloured	1,6 x 8 x 6	A	25
T0120710747 •	Clock Chain, white	1,6 x 8 x 6	A	25
T0120713627 •	Ball Chain, nickel plated	d = 3,6	A	25
T0120710227 •	Sash chain, nickel plated	0,4 x 12,5 x 5	A	50
		-, <u>-,</u>	•	
Row 4 (complete) T0120710524	Victor Chain, el. galvanized	1,6 x 23 x 7	В	60
T0120710324 •	Victor Chain, el. galvanized	2,5 x 35 x 11	В	30
T0120712034 •	Victor Chain, el. galvanized	3,1 x 41 x 14	В В	20
T0120712034 •	Victor Chain, white epoxy coated	2.2 x 31 x 10	В В	30
T0120313027	A-Link Chain, el. galvanized & blue chromed	2,0 x 12 x 8	В	60
T0120313027 •	C-Link Chain, Inox, stainless steel	3,0 x 26 x 12	В В	25
10120130007	o Elik Ollani, mox, staniess steel	0,0 X 20 X 12	ь	20
Row 5 (complete)	O Link Ohain all makeni al O Marahama	0.000 40	0	00
T0120333007	C-Link Chain, el. galvanized & blue chromed	3,0 x 26 x 12	<u>C</u>	60
T0120335007 •	C-Link Chain, el. galvanized & blue chromed	5,0 x 35 x 20	С	32
Row 6 (complete)				
T0120313047 •	A-Link-Chain, el. galvanized & blue chromed	4,0 x 19 x 16	С	50
T0120313067 •	A-Link-Chain, el. galvanized & blue chromed	6,0 x 24 x 24	С	35
Row 7 (complete)				
T0120993007	Plastic Chain, red/white	6,0 x 40 x 22	С	25
T0120998007 •	Plastic Chain, black	10,0 x 61 x 33	C	12,5



Chain and Rope Display "Type 670"

- Natural ropes
- inside use
- Universal ropes
- outside use



Universal ropes	Outside use			
	stainless steel	' F		
Code No.	Description	d x t x b / mm	Reel-Type	m per Reel
Row 1 (complete)			•	
T0120980660	Braided Rope, white	d = 6,0	D	100
T0120980800 •	Nylon Rope, white	d = 10,0	E	70
T0120980560	Sisal Rope, natural	d = 6,0	D	60
T0120980500	Sisal Rope, natural	d = 10,0	Е	70
Row 2 (complete)				
T0120981620	Wire Rope, PVC coated	d = 2,0/3,0	D	153
T0120981520	Wire Rope, el. galvanized	d = 2,0	D	153
T0120981530	Wire Rope, el. galvanized	d = 3,0	D	153
T0120980761	PP-Rope, orange	d = 6,0	D	60
T0120980700	PP-Rope, orange	d = 10,0	Е	70
Row 3A (complete)				
T0120711927 •	Forcat Chain, nickel plated	1,1 x 5 x 5	A	25
T0120719017 •	Gourmette Chain, brass plated	1,5 x 4 x 5	А	25
T0120719027	Gourmette Chain, nickel plated	1,5 x 4 x 5	А	25
T0120712027	Twist Link Chain, nickel plated	2,0 x 8 x 7	А	15
T0120712517 •	Twist Link Chain, brass plated	2,5 x 7 x 9	A	10
T0120712527 •	Twist Link Chain, nickel plated	2,5 x 7 x 9	Α	10
T0120710767 •	Clock Chain, Inox, stainless steel	1,6 x 8 x 6	A	25
Row 3B (complete)				
T0120710527	Clock Chain, nickel plated	1,3 x 7,5 x 6	А	25
T0120710717 •	Clock Chain, brass plated	1,6 x 8 x 6	А	25
T0120710727 •	Clock Chain, nickel plated	1,6 x 8 x 6	A	25
T0120710737 •	Clock Chain, lead colour	1,6 x 8 x 6	A	25
T0120710747 •	Clock Chain, white	1,6 x 8 x 6	A	25
T0120713627 •	Ball Chain, nickel plated	d = 3,6	A	25
T0120710227 •	Sash chain, nickel plated	0,4 x 12,5 x 5	A	50
Row 4 (complete)				
T0120715017	Deco Chain, squared, brass plated	3,0 x 29 x 14	В	20
T0120715077	Deco Chain, squared, black	3,0 x 29 x 14	В	20
T0120713297	Deco Chain, cathidral, burnished	2,8 x 39 x 20	В	20
T0120711017	Deco Chain, round, brass plated	2,0 x 15 x 10	В	50
T0120711077	Deco Chain, round, black	2,0 x 15 x 10	В	50
T0120711087 •	Deco Chain, round, white epoxy coated	2.0 x 15 x 10	В В	50
	2000 Shain, roana, mile opony soulou	_,o x 10 x 10		
Row 5 (complete)				
T0120333007 •	C-Link Chain, galvanized & blue chromed	3,0 x 26 x 12	C	60
T0120710324 •	Victor Chain, galvanized & blue chromed	2,0 x 28 x 9	В	50
T0120313027 •	A-Link Chain, galvanized & blue chromed	2,0 x 12 x 8	В	60
T0120193007 •	C-Link Chain, Inox, stainless steel	3,0 x 26 x 12	В	25
Row 6 (complete)				
T0120313047	A-Link-Chain, galvanized & blue chromed	4,0 x 19 x 16	С	50
T0120335007 •	C-Link Chain, galvanized & blue chromed	5,0 x 35 x 20	C	32
	, , ,	-, 	<u> </u>	
Row 7 (complete)				
T0120993007 •	Plastic Chain, Polyethylene, red/white	6,0 x 40 x 22	С	25
T0120998007	Plastic Chain, Polyethylene, black	10,0 x 61 x 33	С	12,5



Rope Display "Type 670"

- Natural ropes
- Universal ropes

Code No.	Description	Diameter mm	Reel Type	m per Reel
Row 1 (complete				
T0120980630	 Braided Twine PP-multifil, white 	3,0	D	450
T0120980631	Braided Twine PP-multifil, yellow	3,0	D	450
T0120980634	Braided Twine PP-multifil, red	3,0	D	450
T0120980637	Braided Twine PP-multifil, blue	3,0	D	450
T0120980639	Braided Twine PP-multifil, black	3,0	D	450
T0120980220	Jalousie Twine, 16 x braided, white	2,2	D	500
Row 2 (complete				
T0120980640	Braided Rope PP-multifil, white	4,0	D	180
T0120980650	Braided Rope PP-multifil, white	5,0	D	120
T0120980660	Braided Rope PP-multifil, white	6,0	D	100
T0120980666	Braided Rope PP-multifil, blue	6,0	D	100
T0120980761	PP-Rope twisted, orange	6,0	D	60
T0120980860	Nylon Rope twisted, white	6,0	D	60
Row 3 (complete				
	Sisal Rope twisted, natural	6,0	D	60
	Wire Rope, el. galvanized	2.0	D	153
	Wire Rope, el. galvanized	3,0	D	153
	Wire Rope, el. galvanized	4.0	D	100
	Wire Rope, el. galvanized, PVC coated	2.0/3.0	D	153
	Wire Rope, el. galvanized, PVC coated	3,0/4,5	D	76
Row 4 (complete				
	Braided Rope PP-multifil, red	8,0	E	120
	Braided Rope PP-multifil, red/green	8,0	E	120
	Spleitex-Rope twisted, hemp coloured	6,0	D	60
	Braided Rope PP-multifil, green	6,0	<u>D</u>	100
1012030000	Draided Hepo FF Hilatanii, green	0,0		100
Row 5 (complete				
	PP-Rope twisted, orange	8,0	E	120
	Nylon-Rope twisted, white	10,0	E	70
	Braided Rope PP-multifil, red	6,0	D	100
T0120980661	Braided Rope PP-multifil, yellow	6,0	D	100
Row 6 (complete				
T0120980500	Sisal Rope twisted, natural	10,0	Е	70
T0120980700	PP-Rope twisted, orange	10,0	E	70
T0120980638	Braided PP-multifil Twine, brown	3,0	D	450
T0120980632	Braided PP-multifil Twine, orange	3,0	D	450



Chain Display "ECD 1"



Display Stand ECD 1, Code No. T0120000010, including header Code No. T0055681210

Width: 410 mm Depth: 510 mm

Height: 1730 mm (including header)

- inside use
- outside use
- stainless steel



stainless steel		'		
Code No.	Description	d x t x b / mm	Reel-Type	m per Red
Assortment CAMDIS	1			
T0120711024 •	Victor-Chain, el. galvanized & blue chromed	2,8 x 39 x 12,5	В	30
Г0120712034	Victor-Chain, el. galvanized & blue chromed	3,1 x 41 x 14	В	20
Г0120332007	C-Link Chain, el. galvanized & blue chromed	2,0 x 22 x 8	В	60
Г0120334007	C-Link Chain, el. galvanized & blue chromed	4,0 x 32 x 16	С	58
Г0120335007	C-Link Chain, el. galvanized & blue chromed	5,0 x 35 x 20	С	32
T0120336007 •	C-Link Chain, el. galvanized & blue chromed	6,0 x 42 x 24	С	28
Г0120337007	C-Link Chain, el. galvanized & blue chromed	7,0 x 48 x 28	С	26
7508695	Chain Cutter			
Assortment CAMDIS	2			
r0120313037 •	A-Link Chain, el. galvanized & blue chromed	3,0 x 16 x 12	С	100
T0120313047 •	A-Link Chain, el. galvanized & blue chromed	4,0 x 19 x 16	С	50
ГО120313057 •	A-Link Chain, el. galvanized & blue chromed	5,0 x 21 x 20	С	35
Г0120313067	A-Link Chain, el. galvanized & blue chromed	6,0 x 24 x 24	С	35
Г0120313087	A-Link Chain, el. galvanized & blue chromed	8,0 x 32 x 32	С	20
Г0120313087	A-Link Chain, el. galvanized & blue chromed	8,0 x 32 x 32	С	20
7509195	Ratchet Chain Cutter			
Acceptance CAMDIC				
Assortment CAMDIS T0120336007	C-Link Chain, el. galvanized & blue chromed	6,0 x 42 x 24	С	28
T0120337007	C-Link Chain, el. galvanized & blue chromed	7,0 x 48 x 28	C	26
T0120337007 •	C-Link Chain, el. galvanized & blue chromed	8.0 x 52 x 32	C	20
T0120333007	A-Link Chain, el. galvanized & blue chromed	6,0 x 24 x 24	C	35
Γ0120313007 • ·	A-Link Chain, el. galvanized & blue chromed	8,0 x 32 x 32	C	20
T0120313087 •	A-Link Chain, el. galvanized & blue chromed	8,0 x 32 x 32	C	20
7509195	Ratchet Chain Cutter	0,0 x 32 x 32	0	20
1009190	natoret Grain Gutter			
Assortment CAMDIS				
T0120333007	C-Link Chain, el. galvanized & blue chromed	3,0 x 26 x 12	С	60
Г0120313057	A-Link Chain, el. galvanized & blue chromed	5,0 x 21 x 20	С	35
T0120313067 •	A-Link Chain, el. galvanized & blue chromed	6,0 x 24 x 24	С	35
Г0120313087	A-Link Chain, el. galvanized & blue chromed	8,0 x 32 x 32	С	20
Г0120313087	A-Link Chain, el. galvanized & blue chromed	8,0 x 32 x 32	С	20
T0120313107	A-Link Chain, el. galvanized & blue chromed	10,0 x 40 x 32	С	10
7509195	Ratchet Chain Cutter			

Campbell®

Assorted Chains

- inside use
- outside use
- stainless steel



Code No.	Description	dxtxb/mm	Reel-Type	m per Reel
Hobby-Chains				
T0120711917	Forcat-Chain, brass plated	1,1 x 5 x 5	Α	25
T0120711927	Forcat-Chain, nickel plated	1,1 x 5 x 5	Α	25
T0120717017	Gourmette-Chain, brass plated	1,2 x 3,5 x 4	Α	25
T0120717027	Gourmette-Chain, nickel plated	1,2 x 3,5 x 4	Α	25
T0120719017	Gourmette-Chain, brass plated	1,5 x 4 x 5	Α	25
T0120719027	Gourmette-Chain, nickel plated	1,5 x 4 x 5	Α	25
T0120712017	Twist Link Chain, brass plated	2,0 x 8 x 7	Α	15
T0120712027	Twist Link Chain, nickel plated	2,0 x 8 x 7	Α	15
T0120712077	Twist Link Chain, black	2,0 x 8 x 7	Α	15
T0120712517	Twist Link Chain, brass plated	2,5 x 7 x 9	Α	10
T0120712527	Twist Link Chain, nickel plated	2,5 x 7 x 9	Α	10
T0120712577	Twist Link Chain, black	2,5 x 7 x 9	Α	10
T0120710317	Clock-Chain, brass plated	1,1 x 7 x 4,5	Α	50
T0120710327	Clock-Chain, nickel plated	1,1 x 7 x 4,5	Α	50
T0120710329	Clock-Chain, nickel plated	1,1 x 7 x 4,5	Α	25
T0120710377	Clock-Chain, black	1,1 x 7 x 4,5	Α	50
T0120710379	Clock-Chain, black	1,1 x 7 x 4,5	Α	25
T0120710387	Clock-Chain, lead coloured	1,1 x 7 x 4,5	Α	50
T0120710397	Clock-Chain, antique copper	1,1 x 7 x 4,5	Α	50
T0120710399	Clock-Chain, antique brass	1,1 x 7 x 4,5	Α	25
T0120710517	Clock-Chain, brass plated	1,3 x 7,5 x 5	Α	25
T0120710527	Clock-Chain, nickel plated	1,3 x 7,5 x 5	Α	25
T0120710717	Clock-Chain, brass plated	1,6 x 8 x 6	Α	25
T0120710727	Clock-Chain, nickel plated	1,6 x 8 x 6	Α	25
T0120710777	Clock-Chain, black	1,6 x 8 x 6	Α	25
T0120710737	Clock-Chain, lead coloured	1,6 x 8 x 6	Α	25
T0120710797	Clock-Chain, antique brass	1,6 x 8 x 6	Α	25
T0120710747	Clock-Chain, white epoxy coated	1,6 x 8 x 6	Α	25
T0120710757	Clock-Chain, solid brass	1,6 x 8 x 6	Α	25
T0120710767	Clock-Chain, Inox, stainless steel	1,6 x 8 x 6	Α	25
T0120711624	Jack Chain, el. galvanized & blue chromed	1,6	Α	20
T0120712024**	Jack Chain, el. galvanized & blue chromed	2,0	А	15











**Discontinued, while quantity lasts

Victor	Chains	DIN	5686

VICIOI CIIAIIIS DI	1 0000			
T0120710624	 Victor Chain, el. galvanized & blue chromed 	1,4 x 20 x 6,5	В	90
T0120710524	• Victor Chain*, el. galvanized & blue chromed	1,6 x 23 x 7	В	60
T0120710424	• Victor Chain*, el. galvanized & blue chromed	1,8 x 26,5 x 8	В	50
T0120710324	• Victor Chain*, el. galvanized & blue chromed	2,0 x 28 x 9	В	50
T0120710224	 Victor Chain, el. galvanized & blue chromed 	2,2 x 31 x 10	В	30
T0120710124	 Victor Chain, el. galvanized & blue chromed 	2,5 x 35 x 11	В	30
T0120711024	 Victor Chain, el. galvanized & blue chromed 	2,8 x 39 x 12,5	В	30
T0120712034	• Victor Chain*, el. galvanized & blue chromed	3,1 x 41 x 14	В	20
T0120713524	 Victor Chain, el. galvanized & blue chromed 	3,4 x 44 x 15,5	В	15
T0120710284	 Victor Chain, white epoxy coated 	2,2 x 31 x 10	В	30
T0120710294**	 Victor Chain, pink epoxy coated 	2,2 x 31 x 10	В	30
T0120710295	 Victor Chain, turquoise epoxy coated 	2,2 x 31 x 10	В	30
T0120710494	 Victor Chain, Inox, stainless steel 	1,8 x 28 x 9	В	60



^{**}Discontinued, while quantity lasts





Assorted Chains









	COCOCOCO
000000	
Ball-Chain	

& h & h
C-Link Chain

			Reel-	m per	working load
Code No.	Description	d x t x b / mm	Type	Reel	limit kg **
Sanitary Chains					
T0120710117	 Sash-Chain, solid brass 	0,3 x 10,5 x 4	Α	50	_
T0120710127	 Sash-Chain, solid brass, nickel plated 	0,3 x 10,5 x 4	Α	50	_
T0120710217	 Sash-Chain, solid brass 	0,4 x 12,5 x 5	Α	50	_
T0120710227	 Sash-Chain, solid brass, nickel plated 	0,4 x 12,5 x 5	Α	50	_
T0120713017	 Sash-Chain, solid brass 	0,5 x 19,5 x 7	Α	25	_
T0120713027	 Sash-Chain, solid brass, nickel plated 	0,5 x 19,5 x 7	Α	25	-
T0120712617	 Ball-Chain, solid brass, nickel plated 	2,5	Α	100	_
T0120713627	 Ball-Chain, solid brass, nickel plated 	3,6	Α	25	_
T0120713617	 Ball-Chain, solid brass 	4,5	Α	25	-

Welded round li	nk chains, form C long links, el. galva	nized and blue chromed,	DIN 568	35	
T0120332007	C-Link Chain*	2,0 x 22 x 8	В	60	30
T0120333007	C-Link Chain*	3,0 x 26 x 12	С	60	70
T0120334007	C-Link Chain*	4,0 x 32 x 16	С	58	125
T0120335007	C-Link Chain*	5,0 x 35 x 20	С	32	195
T0120336007	C-Link Chain*	6,0 x 42 x 24	С	28	290
T0120337007	C-Link Chain*	7,0 x 48 x 28	С	26	375
T0120338007	C-Link Chain*	8,0 x 52 x 32	С	20	500

(*also available in 30 m bundles)



	£	0	5
3			

C-Link Chain



Calibrated Chain



Plastic Chain

Wolded round link chains	form A chart links al	galvanized and blue chromed,	DIN 5685
Weinen ionlin lilly cliality	, IUIIII A SIIUIT IIIIKS, EI.	yaivailizeu allu blue cilivilleu,	נסטנ אווע

T0120313027		A-Link Chain*	2,0 x 12 x 8	В	60	30
T0120313037	•	A-Link Chain*	3,0 x 16 x 12	С	100	70
T0120313047	•	A-Link Chain*	4,0 x 19 x 16	С	50	125
T0120313057	•	A-Link Chain*	5,0 x 21 x 20	С	35	195
T0120313067	•	A-Link Chain*	6,0 x 24 x 24	С	35	290
T0120313087	•	A-Link Chain*	8,0 x 32 x 32	С	20	500
T0120313107		A-I ink Chain	10.0 x 40 x 37	C	10	630

(*also available in 30 m bundles)

T0120192007	•	C-Link Chain, Inox	2,0 x 22 x 8	В	30	30
T0120193007		C-Link Chain, Inox	3,0 x 26 x 12	В	25	70
T0120194007		C-Link Chain, Inox	4,0 x 32 x 16	В	20	125
T0120195007		C-Link Chain, Inox	5,0 x 35 x 20	В	15	195

Calibrated round link chains,	, el. galvanized and blue chrom	ed, DIN 766
-------------------------------	---------------------------------	-------------

T0120147665	Calibrated Chain	5,0 x 18,5 x 17	С	40	250
Plastic Chains,	'olyethylene				
T0120992007	 Plastic Chain, yellow/black 	6,0 x 40 x 22	С	25	_
T0120993007	 Plastic Chain, red/white 	6,0 x 40 x 22	С	25	-
T0120994007	 Plastic Chain, white 	6,0 x 40 x 22	С	25	-
T0120995007	 Plastic Chain, black 	6,0 x 40 x 22	С	25	-
T0120997007	Plastic Chain, copper coloured	6,0 x 40 x 22	С	25	_
T0120991207	Plastic Chain, yellow/black	8.0 x 48 x 26	С	25	_
T0120991807	 Plastic Chain, red/white 	8,0 x 48 x 26	С	25	-
T0120998007	Plastic Chain, black	10,0 x 61 x 33	С	12,5	_
T0120999007	 Plastic Chain, copper coloured 	10,0 x 61 x 33	С	12,5	_
T0120991017*	 Plastic Chain, red/white 	10,0 x 61 x 33	С	12,5	_

^{**} Specifications on the working load limit only for A and C formed chains

^{*} Discontinued, while quantity lasts

Campbell®

Assorted Chains

- inside use
- outside use
- stainless steel



Code No.	Description	d x t x b / mm	Reel-Type	m per Reel
Round link chains for	m C long links			
T0120996060 •	C-Link Chain, galvanized &	6,0 x 42 x 24	С	25
	red/white epoxy coated			
Deco- and Lamp-Chai				
T0120711017 •	Deco-Chain round, brass plated	2,0 x 15 x 10	В	50
T0120711077	Deco-Chain round, black	2,0 x 15 x 10	В	50
T0120711027	Deco-Chain round, nickel plated	2,0 x 15 x 10	В	50
T0120711097 •	Deco-Chain round, burnished	2,0 x 15 x 10	В	50
T0120711087 •	Deco-Chain round, white epoxy coated	2,0 x 15 x 10	В	50
T0120711317 •	Deco-Chain round, brass plated	2,8 x 19 x 15	В	30
T0120711377 •	Deco-Chain round, black	2,8 x 19 x 15	В	30
T0120711327 •	Deco-Chain round, nickel plated	2,8 x 19 x 15	В	30
T0120711397* •	Deco-Chain round, burnished	2,8 x 19 x 15	В	30
T0120711387 •	Deco-Chain round, white epoxy coated	2,8 x 19 x 15	В	30
T0120711314 •	Deco-Chain round, solid brass	2,8 x 19 x 15	В	30
T0120710097	Deco-Chain round, antique brass	2,8 x 19 x 15	В	30
T0120714017	Deco-Chain squared, brass plated	2,0 x 16 x 9	В	50
T0120714077	Deco-Chain squared, black	2,0 x 16 x 9	В	50
T0120714097	Deco-Chain squared, burnished	2,0 x 16 x 9	В	50
T0120715017	Deco-Chain squared, brass plated	3,0 x 29 x 14	В	20
T0120715077	Deco-Chain squared, black	3,0 x 29 x 14	В	20
T0120715097	Deco-Chain squared, burnished	3,0 x 29 x 14	В	20
T0120715087	Deco-Chain squared, white epoxy coated	3,0 x 29 x 14	В	20
T0120716077	Deco-Chain squared, black	4,0 x 29 x 17	В	20
T0120717217 •	Deco-Chain squared, twisted, brass plated	3,5 x 37 x 20	В	20
T0120717277	Deco-Chain squared, twisted, black	3,5 x 37 x 20	В	20
T0120715297	Deco-Chain squared, twisted, antique brass	3,5 x 37 x 20	В	20
T0120717297	Deco-Chain squared, twisted, burnished	3,5 x 37 x 20	В	20
T0120713117	Deco-Chain cathedral, brass plated	2,2 x 24 x 15	В	30
T0120713177	Deco-Chain cathedral, black	2,2 x 24 x 15	В	30
T0120713197	Deco-Chain cathedral, burnished	2,2 x 24 x 15	В	30
T0120713167*	Deco-Chain cathedral, antique brass	2,2 x 24 x 15	В	20
T0120713217	Deco-Chain cathedral, brass plated	2,8 x 39 x 20	В	20
T0120713277	Deco-Chain cathedral, black	2,8 x 39 x 20	В	20
T0120713297	Deco-Chain cathedral, burnished	2,8 x 39 x 20	В	20
T0120713267	Deco-Chain cathedral, antique brass	2,8 x 39 x 20	В	20













^{*} Discontinued, while quantity lasts

Code No.	Description	d x Length	
Security Chains	, round links, 60 HRC case hardened		
0122101506	Security Chain, el. galvanized, polycoated blue	5,0 x 600	5
0122101509	Security Chain, el. galvanized, polycoated blue	5,0 x 900	5
0122101512	Security Chain, el. galvanized, polycoated blue	5,0 x 1200	5
0122101709	Security Chain, el. galvanized, polycoated blue	7,0 x 900	5
0122101715	Security Chain, el. galvanized, polycoated blue	7,0 x 1500	2
0122102506*	Top Security Chain with squared links, el. galvanized with poly sleeve	5,0 x 600	5
0122102709*	Top Security Chain with squared links, el. galvanized with poly sleeve	7,0 x 900	5
0122102712	Top Security Chain with squared links, el. galvanized with poly sleeve	7,0 x 1200	5
0122102112	Top Security Chain with squared links, el. galvanized with poly sleeve	10,0 x 1200	2

^{*} Discontinued, while quantity lasts

working load

Campbell®

Chains in Bundles





stainless steel







6	h

C-link chain



A-link chain



Plastic chain

				working load
Code No.	Description	d x t x b /mm	m per Bundle	limit kg **
Victor chains, el. gal	vanized and blue chromed, DIN	5686		
T0120719524	Victor chain	1,6 x 23 x 7	30	_
Г0120719424 •	Victor chain	1,8 x 26,5 x 8	30	_
T0120719324 •	Victor chain	2,0 x 28 x 9	30	_
T0120719224 •	Victor chain	2,2 x 31 x 10	30	_
T0120719124 •	Victor chain	2,5 x 35 x 11	30	_
T0120719024 •	Victor chain	2,8 x 39 x 12,5	30	
Г <u>0120719034</u> •	Victor chain	3,1 x 41 x 14	30	_
Welded round link ch	ains, form C long links, el. galv	anized and blue chrome	ed, DIN 5685	
T0120332097 •	C-link chain	2,0 x 22 x 8	30	30
T0120333097	C-link chain	3,0 x 26 x 12	30	70
0120334097	C-link chain	4,0 x 32 x 16	30	125
T0120335097 •	C-link chain	5,0 x 35 x 20	30	195
0120336097	C-link chain	6,0 x 42 x 24	30	290
0120337097	C-link chain	7,0 x 48 x 28	30	375
0120338097	C-link chain	8,0 x 52 x 32	30	500
Velded round link ch	ains, form A short links, el. galv	vanized and blue chrom	ed DIN 5685	
Г0120313927	A-link chain	2,0 x 12 x 8	30	30
T0120313937 •	A-link chain	3,0 x 16 x 12	30	70
0120313947	A-link chain	4.0 x 19 x 16	30	125
T0120313957 •	A-link chain	5,0 x 21 x 20	30	195
T0120313967 •	A-link chain	6,0 x 24 x 24	30	290
T0120313987 •	A-link chain	8,0 x 32 x 32	30	500
Plastic chains, Polye	thylene Plastic chain, yellow/black	6.0 x 40 x 22	25	_
T0120993097 •	Plastic chain, red/white	6,0 x 40 x 22	25	_
T0120995097* •	Plastic chain, black	6,0 x 40 x 22	25	_
Blocking chains T0120996160*	welded chain galvanized red/w	·	15	-
	ains, form C, straight, long link			70
T0120333197 •	C30 C-link chain	3,0 x 26 x 12	30	70
T0120335197 •	C50 C-link chain	5,0 x 35 x 20	30	195
T0120336197 •	C60 C-link chain	6,0 x 42 x 24	30	290
T0120338197 •	C80 C-link chain	8,0 x 52 x 32	30	500
	ains, form C, straight, long link	,		
T0120193107* •	C30 C-link chain	3,0 x 26 x 12	30	70
T0120194107 •	C40 C-link chain	4,0 x 32 x 16	30	125
T0120195107* •	C50 C-link chain	5,0 x 35 x 20	30	195
T0120196107* •	C60 C-link chain	6,0 x 42 x 24	30	290
	ains, form A, straight, short link	, •	22	70
T0120314937* •	A-link chain	3,0 x 16 x 12	30	70
T0120314947* •	A-link chain	4,0 x 19 x 16	30	125

^{**} Specifications on the working load limit only for A and C formed chains

^{*}Discontinued, while quantity lasts

Campbell®

Assorted Ropes

Natural ropes


Universal ropes

		Diameter	Reel-	m per	working
Code No.	Description	mm	Type	Reel	load limit kg
Sisal-Ropes					
T0120980560	Sisal-Rope twisted, natural	6,0	D	60	_
T0120980580	Sisal-Rope twisted, natural	8,0	Е	120	_
T0120980500	Sisal-Rope twisted, natural	10,0	E	70	_
Braided Twines					
T0120980630	Braided Twine PP-multifil, white	3,0	D	450	60
T0120980631		3,0	D	450	60
T0120980632*		3,0	D	450	60
T0120980633*		3,0	D	450	60
T0120980634	Braided Twine PP-multifil, red	3,0	D	450	60
T0120980635		3,0	D	450	60
T0120980636		3,0	D	450	60
T0120980637		3,0	D	450	60
T0120980638 •		3,0	D	450	60
T0120980639 •		3,0	D	450	60
T0120980640		4,0	D	180	180
T0120980650		5,0	D	120	240
T0120980660 •		6,0	D	100	380
T0120980661 •		6,0	D	100	380
T0120980662		6,0	D	100	380
T0120980663*		6,0	D	100	380
T0120980665		6,0	D	100	380
T0120980666 •		6,0	D	100	380
T0120980680 •		8,0	E	120	550
T0120980681* •		8.0	E	120	550
T0120980682	Braided Rope PP-multifil, red	8.0	E	120	550
T0120980683		8.0	Е	120	550
T0120980685		8,0	E	120	550
T0120980686 •	Braided Rope PP-multifil, red/green	8.0	E	120	550
Discontinued, while	e quantity lasts				
PP-Ropes			_		
T0120980760*	11 Hope timeted, slacit jenem, ed	6,0	D	100	380
T0120980761	TT Tropo timotou, orango	6,0	D	60	380
T0120980780	TT Tropo timotou, orango	8,0	E	120	800
T0120980700	PP-Rope twisted, orange	10,0	E	70	1350
T0120980781*	PP-Rope twisted, orange/beige	8,0	Е	120	800
Discontinued, while	• •				
Nylon and Spleite:	•	0.0		00	700
T0120980860	Nylon Hope twisted, white	6,0	<u>D</u>	60	700
T0120980880	Nylon-Rope twisted white	8,0	E	120	1100
T0120980800	Nylon-Rope twisted, white	10,0	<u>E</u>	70	1700
T0120980060	Spleitex-Rope twisted, hemp coloured	6,0	D	60	290
T0120980080*	Spleitex-Rope twisted, hemp coloured	8,0	<u>E</u>	120	510
T0120980000	Spleitex-Rope twisted, hemp coloured	10,0	E	70	800
Discontinued, while	e quantity lasts				
Sailing-Ropes	Callian Dana daulate te et de de 1897 et 1	40.0	-	70	000
T0120980100	Sailing-Rope double braided, white/red	10.0	Е	70	800
lalauaiaturinaa					
Jalousietwines	Jalousistuina 16 v braidad white	0.0	D	E00	100
T0120980220	Jalousietwine, 16 x braided, white Jalousietwine, 16 x braided, white	2,2	D	500	120
T0120980230	Jaiousietwille, To X Draided, Wille	3,0	D	300	150

Description	Diameter mm	Reel- Type	m per Reel	min. breaking strength*
g DIN EN 12385-4				
Wire rope cable el. galvanized	2,0	D	153	2.35
Wire rope cable el. galvanized	3,0	D	153	5.29
Wire rope cable el. galvanized	4,0	D	100	9.41
Wire rope cable el. galvanized PVC coated	2,0/3,0	D	153	2.35
Wire rope cable el. galvanized PVC coated	3,0/4,5	D	100	5.29
1	g DIN EN 12385-4 Wire rope cable el. galvanized PVC coated	y DIN EN 12385-4 Wire rope cable el. galvanized 2,0 Wire rope cable el. galvanized 3,0 Wire rope cable el. galvanized 4,0 Wire rope cable el. galvanized PVC coated 2,0/3,0 Wire rope cable el. galvanized PVC coated 3,0/4,5	g DIN EN 12385-4 Wire rope cable el. galvanized 2,0 D Wire rope cable el. galvanized 3,0 D Wire rope cable el. galvanized 4,0 D Wire rope cable el. galvanized PVC coated 2,0/3,0 D Wire rope cable el. galvanized PVC coated 3,0/4,5 D	g DIN EN 12385-4 Wire rope cable el. galvanized 2,0 D 153 Wire rope cable el. galvanized 3,0 D 153 Wire rope cable el. galvanized 4,0 D 100 Wire rope cable el. galvanized PVC coated 2,0/3,0 D 153 Wire rope cable el. galvanized PVC coated 3,0/4,5 D 100

^{*} in Kilo Newton - kN; (10 Newton = 1 kg)









Assorted Prepacked Ropes







Code No.	Description	Diameter mm	Length m		
Hasps					
T0120986820*	Braided Nylon Twine, white	2,5	20	Hasp	5
T0120986830	Braided Nylon Twine, white	3,5	20	Hasp	5
T0120986900*	Blocking Tape PP 80 mm, red/white	_	25	Hasp	5
T0120986901	Blocking Tape PP 80 mm, red/white	_	50	Hasp	5
T0120986760*	PP-Rope twisted, orange	6,0	20	Hasp	5
T0120986560	Sisal Rope twisted, natural	6,0	20	Hasp	5
T0120986580*	Sisal Rope twisted, natural	8,0	10	Hasp	5
T0120986660 •	PP-Rope braided, blue/red	6,0	20	Hasp	5
T0120986860	PA-Rope twisted, white	6,0	20	Hasp	5
T0120986880*	PA-Rope twisted, white	8,0	10	Hasp	5

^{*} Discontinued, while quantity lasts



Balls						
T0120987800		Poly Packing Twine, assorted colours	1,0	80	Ball	10
T0120987801		Twinny-Twine (2 Balls)	2,0/1,0	10/30	Ball	10
T0120987410	•	Hemp-Twine 50 g	0,9	35	Ball	10
T0120987411*		Cotton Twine, white	1.2	135	Ball	10

^{*} Discontinued, while quantity lasts



Skeins					
T0120988840	Universal Rope, white	4,8	15	Skein	10
T0120988740	All Purpose Rope, assorted colours	4,0	9	Skein	10
T0120988841*	Poly Laundry Twine (Fibre Filling)	4,0	20	Skein	10
T0120988842*	Poly Laundry Twine (Fibre Filling)	4,0	30	Skein	10
T0120988850	Synthetic Laundry Twine & 1 Hook	5,0	20	Skein	10
T0120988851*	Synthetic Laundry Twine & 1 Hook	5,0	30	Skein	10
T0120988580	Sisal Rope twisted	8,0	15	Skein	5
T0120988780	All Purpose Rope, orange	8,0	25	Skein	5
T0120988160	PP-Boat Rope, twisted & Snaphook, orange	6,0	8	Skein	5
T0120988781	All Purpose PP-Rope, orange	8,0	20	Skein	5
T0120988700	All Purpose PP-Rope, orange	10,0	25	Skein	5
T0120988704	PP-Rope twisted, black/white	14,0	10	Skein	5

^{*} Discontinued, while quantity lasts



Ring						
T0120989500		Sisal rope	10,0	10	Ring	10
T0120989300*	•	Poly Laundry Twine (Steel Core)	4,0	20	Ring	5
T0120989301*	•	Poly Laundry Twine (Steel Core)	4,0	30	Ring	5

^{*} Discontinued, while quantity lasts



Tie Downs & Slings

Tie & Lift 100% Polyester belts, Tie downs DIN 60060 / Slings DIN 61360

Code No.	Description	Load Limit kg	Width mm	Length m	
Tie down up to 2	50 kg (prepacked)				
T0120982000	Cam Buckle Tie Down, blue (2 pcs.)	250	25	3	5
T0120982001	Cam Buckle Tie Down, blue	250	25	5	5
Tie down up to 2	50 kg (bulk)				
T0120982700	Cam Buckle Tie Down, blue	250	25	3	5
T0120982701	Cam Buckle Tie Down, blue	250	25	5	5



Tie down up to 50	0 kg (prepacked)				
T0120982010	Ratchet Tie Down, one part, orange	500	25	5	5
T0120982011	Ratchet Tie Down & Hook, two part, orange	500	25	5	5
Tie down up to 50	0 kg (bulk)				
T0120982710	Ratchet Tie Down, one part, orange	500	25	5	5



Tie down up to 2.	000 kg (prepacked)				
T0120982020	Ratchet Tie Down, one part, violet	2.000	35	6	5
T0120982021	Ratchet Tie Down & Hook, two part, violet	2.000	35	6	5
Tie down up to 2.	000 kg (bulk)				
T0120982720	Ratchet Tie Down, one part, violet	2.000	35	6	5
	7 1 7				



T0120982030*	Ratchet Tie Down, one part, yellow	3.000	50	8	2
T0120982031	Ratchet Tie Down & Hook, two part, yellow	3.000	50	8	2
Discontinued, while	y quantity lasts				
Tie down up to 3.0					
,		3.000	50	8	2



Code No.	Description	Capacity kg	Length m	
Round Slings up t	to 1.000 kg (prepacked)			
T0120982050	Round Sling, violet	1.000	3	5
Round Slings up t	to 1.000 kg (bulk)			
T0120982750	Round Sling, violet	1.000	3	5







Code No.	Description	Diameter mm	Pcs./Card	
Welded Rings (prepa	cked)			
T0120983502 •△	Welded ring, round, el. galv., 25 mm	4,0	2	10
T0120983503	Welded ring, round, el. galv., 40 mm	5,0	1	10

Code No.	Description	Diameter mm	Pcs./Polybag	
Welded Rings (bulk)				
T0120984502	Welded ring, round, el. galv., 25 mm	4,0	100	
T0120984503	Welded ring, round, el. galv., 40 mm	5,0	100	



Code No.	Description	Diameter mm	Pcs./Card	
Rope shortening & Bl	ocking (prepacked)			
T0120983511 •△	Rope shortening & blocking, el. galvanize	d 5,4	1	10

Code No.	Description	Diameter mm	Pcs./Polybag	
Rope shortening & Blocking (bulk)				
T0120984511	Rope shortening & blocking, el. galvanize	d 5,4	100	

Code No.	Description	Length mm	Pcs./Card	
Simplex Snap Hooks (prepacked)				
T0120983524*	Simplex snap hook, el. galvanized	30,0	2	10
T0120983525*	Simplex snap hook, el. galvanized	40,0	2	10





Code No.	Description	Length mm	Pcs./Polybag		
Simplex Snap Hool	Simplex Snap Hooks (bulk)				
T0120984524	Simplex snap hook, el. galvanized	30,0	100		
T0120984525	Simplex snap hook, el. galvanized	40,0	100		

Code No.	Description	Diameter mm	Pcs./Card	
S-Hooks (prepacked)				
T0120983540	S-Hook, el. galvanized	2,5	2	10
T0120983541*	S-Hook, el. galvanized	3,0	2	10
T0120983542 •△	S-Hook, el. galvanized	4,0	2	10
T0120983543	S-Hook, el. galvanized	5,0	2	10
T0120983544	S-Hook, el. galvanized	6,0	2	10

^{*} Discontinued, while quantity lasts



Code No.	Description	Diameter mm	Pcs./Polybag	
S-Hooks (bulk)				
T0120984540	S-Hook, el. galvanized	2,5	100	
T0120984541	S-Hook, el. galvanized	3,0	100	
T0120984542	S-Hook, el. galvanized	4,0	100	
T0120984543	S-Hook, el. galvanized	5,0	100	
T0120984544	S-Hook, el. galvanized	6,0	100	

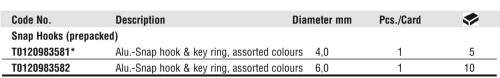
^{• =} Recommended accessories for 1000 mm shop / \triangle = Recommended accessories for 1250 mm shop



Code No.	Description	Diameter mm	Pcs./Card	
Connecting Links ((prepacked)			
T0120983560*	Connecting link, el. galvanized	3,5	2	5
T0120983561*	Connecting link, el. galvanized	4,0	2	5
T0120983562*	Connecting link, el. galvanized	5,0	2	5
T0120983563	Connecting link, el. galvanized	6,0	2	5

^{*} Discontinued, while quantity lasts

Code No.	Description	Diameter mm	Pcs./Polybag
Connecting Links	(bulk)		
T0120984560	Connecting link, el. galvanized	3,5	100
T0120984561	Connecting link, el. galvanized	4,0	100
T0120984562	Connecting link, el. galvanized	5,0	100
T0120984563	Connecting link, el. galvanized	6,0	100



^{*} Discontinued, while quantity lasts

Code No.	Description	Diameter mm	Pcs./Polybag	
Snap Hooks (bulk)				
T0120984581*	AluSnap hook & key ring, assorted colou	ırs 4,0	25	
T0120984582	AluSnap hook & key ring, assorted colou	ırs 6,0	25	

^{*} Discontinued, while quantity lasts

Code No.	Description	Diameter mm	Pcs./Card	
Wire Rope Clips (pre	epacked)			
T0120983590	Wire rope clips, el. galvanized	3,0	2	10
T0120983591 •△	Wire rope clips, el. galvanized	5,0	2	10
T0120983592*	Wire rope clips, el. galvanized	6,0	2	10

^{*} Discontinued, while quantity lasts

Code No.	Description	Diameter mm	Pcs./Polybag	
Wire Rope Clips (bul	k)			
T0120984590	Wire rope clips, el. galvanized	3,0	100	
T0120984591	Wire rope clips, el. galvanized	5,0	100	
T0120984592	Wire rope clips, el. galvanized	6,0	100	

Code No.	Description	Diameter mm	Pcs./Card	
Single and Double	e Clamps (prepacked)			
T0120983610	Simplex clamp, el. galvanized	3,0	2	10
T0120983611	Simplex clamp, el. galvanized	5,0	2	10
T0120983612	Duplex clamp, el. galvanized	3,0	2	10
T0120983613	Duplex clamp, el. galvanized	5,0	1	10

Code No.	Description	Diameter mm	Pcs./Polybag	
Single and Double	Clamps (bulk)			
T0120984610	Simplex clamp, el. galvanized	3,0	100	
T0120984611	Simplex clamp, el. galvanized	5,0	100	
T0120984612	Duplex clamp, el. galvanized	3,0	100	
T0120984613	Duplex clamp, el. galvanized	5,0	100	

^{• =} Recommended accessories for 1000 mm shop $/ \triangle$ = Recommended accessories for 1250 mm shop















Code No.	Description	Diameter mm	Pcs./Card	
Thimbles (prepacked))			
T0120983631	Thimble, el. galvanized	4,5	2	10
T0120983632 •△	Thimble, el. galvanized	5,5	2	10
T0120983633*	Thimble, el. galvanized	6,5	2	10
T0120983634*	Thimble, el. galvanized	9,0	1	10

^{*} Discontinued, while quantity lasts

Code No.	Description	Diameter mm	Pcs./Polybag	
Thimbles (bulk)				
T0120984631	Thimble, el. galvanized	4,5	100	
T0120984632	Thimble, el. galvanized	5,5	100	
T0120984633	Thimble, el. galvanized	6,5	100	
T0120984634	Thimble, el. galvanized	9,0	100	



Code No.	Description	Diameter mm	Pcs./Card	
Quick Links (prepa	cked)			
T0120983670	Quick link, el. galvanized	3,5	2	10
T0120983671	Quick link, el. galvanized	4,0	2	10
T0120983672	Quick link, el. galvanized	5,0	2	10
T0120983673*	Quick link, el. galvanized	6,0	1	10
T0120983674	Quick link, el. galvanized	8,0	1	5

^{*} Discontinued, while quantity lasts

Code No.	Description	Diameter mm	Pcs./Polybag	
Quick Links (bulk)				
T0120984670	Quick link, el. galvanized	3,5	50	
T0120984671	Quick link, el. galvanized	4,0	50	
T0120984672	Quick link, el. galvanized	5,0	50	
T0120984673	Quick link, el. galvanized	6,0	50	
T0120984674	Quick link, el. galvanized	8,0	25	



Code No.	Description	Length mm	Pcs./Card	
Snap Hooks 'Zamal	r' (prepacked)			
T0120983690	Snap hook 'Zamak', nickel plated	53,0	2	10
T0120983691 △	Snap hook 'Zamak', nickel plated	75,0	1	10
T0120983692	Snap hook 'Zamak', nickel plated	85,0	1	10
T0120983710	Key snap hook 'Zamak', nickel plated	80,0	1	10

Code No.	Description	Length mm	Pcs./Polybag		
Snap Hooks 'Zamak' (bulk)					
T0120984690	Snap hook 'Zamak', nickel plated	53,0	50		
T0120984691	Snap hook 'Zamak', nickel plated	75,0	50		
T0120984692	Snap hook 'Zamak', nickel plated	85,0	50		
T0120984710	Key snap hook 'Zamak', nickel plated	80,0	50		

ullet = Recommended accessories for 1000 mm shop / \triangle = Recommended accessories for 1250 mm shop



Code No.	Description	Diameter mm	Pcs./Card	
Fire Brigade Snap H	ooks (prepacked)			
T0120983720	Fire brigade snap hook, el. galvanized	4,0	2	10
T0120983721	Fire brigade snap hook, el. galvanized	5,0	1	10
T0120983722 •△	Fire brigade snap hook, el. galvanized	6,0	1	10
T0120983723	Fire brigade snap hook, el. galvanized	8,0	1	5

Code No.	Description	Diameter mm	Pcs./Polybag	
Fire Brigade Snap	Fire Brigade Snap Hooks (bulk)			
T0120984720	Fire brigade snap hook, el. galvanized	4,0	100	
T0120984721	Fire brigade snap hook, el. galvanized	5,0	100	
T0120984722	Fire brigade snap hook, el. galvanized	6,0	100	
T0120984723	Fire brigade snap hook, el. galvanized	8,0	50	



Code No.	Description	Diameter mm	Pcs./Card	
Shackles (prepacked)				
T0120983740	Shackles, el. galvanized	5,0	2	10
T0120983741 •△	Shackles, el. galvanized	6,0	2	10
T0120983742	Shackles, el. galvanized	8,0	1	5
T0120983743	Shackles, el. galvanized	10,0	1	5

Code No.	Description	Diameter mm	Pcs./Polybag	
Shackles (bulk)				
T0120984740	Shackles, el. galvanized	5,0	50	
T0120984741	Shackles, el. galvanized	6,0	50	
T0120984742	Shackles, el. galvanized	8,0	30	
T0120984743	Shackles, el. galvanized	10,0	30	



Code No.	Description	Diameter mm	Pcs./Card	
Turnbuckles (prepact	ked)			
T0120983760	Turnbuckle (eye & hook), el. galvanized	5,0	2	5
T0120983761 △	Turnbuckle (eye & hook), el. galvanized	6,0	2	5

Code No.	Description	Diameter mm	Pcs./Polybag	
Turnbuckles (bulk)				
T0120984760	Turnbuckle (eye & hook), el. galvanized	5,0	50	
T0120984761	Turnbuckle (eye & hook), el. galvanized	6,0	50	



ullet = Recommended accessories for 1000 mm shop / \triangle = Recommended accessories for 1250 mm shop





Code No.	Description	Diameter mm	Pcs./Card		
Plastic Connecting	Plastic Connecting Links (prepacked)				
T0120983780*	Plastic connecting link, red/white	6,0	2	10	
T0120983781*	Plastic connecting link, red	8,0	1	10	
T0120983782	Plastic connecting link, red	10,0	1	10	
T0120983784	Plastic hook, red/white	6,0	2	10	
T0120983785*	Plastic S-Hook, red/white	6,0	1	10	

^{*} Discontinued, while quantity lasts

Code No.	Description	Diameter mm	Pcs./Polybag
Plastic Connecting	Links (bulk)		
T0120984780	Plastic connecting link, red/white	6,0	50
T0120984781*	Plastic connecting link, red	8,0	50
T0120984782	Plastic connecting link, red	10,0	50
T0120984784	Plastic hook, red/white	6,0	50
T0120984785	Plastic S-Hook, red/white	6,0	50

^{*} Discontinued, while quantity lasts



Code No.	Description	Diameter mm	Pcs./Card	*
Rings (prepacked)				
T0120983802*	Ring unwelded, nickel plated	2,0	8	10
T0120983805*	Ring unwelded, nickel plated	2,5	4	10
T0120983808*	Ring unwelded, nickel plated	3,0	3	10
T0120983812*	Ring unwelded, nickel plated	4,0	2	10

^{*} Discontinued, while quantity lasts

Code No.	Description	Diameter mm	Pcs./Polybag	
Rings (bulk)				
T0120984802*	Ring unwelded, nickel plated	2,0	100	
T0120984805*	Ring unwelded, nickel plated	2,5	100	
T0120984808*	Ring unwelded, nickel plated	3,0	100	
T0120984812*	Ring unwelded, nickel plated	4,0	100	

^{*} Discontinued, while quantity lasts



Display Frame "Type 670"

Code No.	Width mm	Description
T0120001007	670	Display Frame 670 free-standing

Display Trays

Code No.	Width mm	Description
T0120001008	670	Tray A 670
		for 14 reels type A
T0120001009	670	Tray BCDE 670
		for 6 reels type B or
		2 reels type C or
		1 reel type C and 3 reels type B or
		2 reels type E and 2 reels type D or
		1 reel type E and 4 reels type D or
		6 reels type D
T0120001000	1000	Tray A 1000
		for 22 reels type A
T0120001001	1000	Tray BCDE 1000
		for 9 reels type B or
		3 reels type C and 2 reels type B or
		9 reels type D or
		7 reels type D and 1 reel type E or
		4 reels type E



Code No.	Width mm	Description	
T0120983000	1000	Basket rack 1000	
T0120983005	-	Division for Basket	





Display Header Chains



Code No.	Width mm	Description
(height 300 mm)		
T0055681500	670 mm	French, Spanish, Italian, Dutch
T0055681300	670 mm	German, English, Swedish, Finnish
T0055625500	1000 mm	German, English, Swedish, Finnish
T0055625600	1000 mm	French, Spanish, Italian, Dutch
T0055681210	410 mm	English for ECD1

Display Header Ropes



Code No.	Width mm	Width mm Description					
(height 300 mm)							
T0055681600	670 mm	French, Spanish, Italian, Dutch					
T0055681400	670 mm	German, English, Swedish, Finnish					
T0055631200	1000 mm	German, English, Swedish, Dutch					
T0055631400	1000 mm	French, Spanish, Italian, Portuguese					

Display Header Chains & Ropes



Code No.	Width mm	Description
(height 300 mm)		
T0055681200	670 mm	French, Spanish, Italian, Dutch
T0055681100	670 mm	German, English, Swedish, Finnish

Accessories



Code No.	Description
Rope cutting	
T0120983010	Shelf for rope cutting gun
T0050208799	Rope cutting gun for PP-ropes



free, up to diameter 6,0 mm

Cable cutting	
T0139113101	Cable cutter up to diameter 0,5 mm with chain (1m)
0690TN	Cable cutter up to diameter 0,5 mm without chain



Hook for Display Header

Code No.	Description
T0055627300	Display hook for display header,
	for Shop 1000
	3 pieces recommended
T0055627200	Adapter for display header hook,
	for Shop 1000
	3 pieces recommended



Metre Rule & Polyfilm

Code No.	Description	
T0055624400	Metre rule,	
	for shop 670 and 1000	
	1330 mm length, can be shortened	
T0055624500	Polyfilm for metre rule,	
	for shop 670 and 1000	
	1330 mm length, transparent	



Label Sets for Chain & Rope Shops

Code No.	Description					
T0120300001	Label Set for Chain Shop, German					
T0120300002	Label Set for Chain Shop, International					
T0120300003	Label Set for Rope Shop, German					
T0120300004	Label Set for Rope Shop, International					

Reels

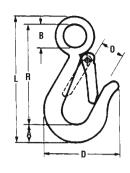
Code No.	Types of reels	Width x Length
T0120983201	Type A for chains	90 x 90
T0120983202	Type B for chains	110 x 200
T0120983203	Type C for chains	325 x 200
T0120983204	Type D for ropes	100 x 200
T0120983205	Type E for ropes	220 x 200





Snap Hooks 478-G





- Standard Material: Drop-forged carbon steel heat treated
- Standard Finish: Galvanized to ASTM A-153 specification
- Design Factor: 5 to 1

Но	ok	Packed Each	Working		Weight/					
Size	e A	Code	Load Limit	d Limit B		L	0	R	100	
in.	mm	No.	lb kg	in. mn	in. mn	n in. mn	n in. mm	in. mm	lb	kg
⁷ / ₁₆	11	4530735	750 340	³ / ₄ 19	27/16 6	2 4 ¹ ⁄ ₁₆ 10	3 ²¹ / ₃₂ 17	3 ¹ ⁄ ₄ 83	28	12
9/16	14	4530935	1000 454	11/8 29	2 ³¹ / ₃₂ 7	5 51/32 12	3 1 25	41/32 102	45	20

Sorting Hooks 479-S





- · Standard Material: Drop-forged alloy steel heat treated
- · Standard Finish: Painted orange
- Design Factor: 5 to 1

	W	orking L	oad Lin	nit	Dimensions							Weight/		
Code	Tip Bottom			B L		R		0		100				
No.	ton	kg	ton	kg	in.	mm	in.	mm	in.	mm	in.	mm	lb	kg
3899500	2	1814	7½	6804	1¾	35	93/4	248	5/8	16	2 ¹³ ⁄16	71	600	272

WARNING

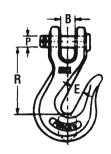
To prevent the possibility of serious bodily injury:

- DO NOT EXCEED the working load limit.
- DO NOT shock or impact load.
- DO NOT USE if the fitting is visibly distorted or worn.



Clevis Grab Hooks 473

- Standard Material: Drop-forged carbon steel steel (system 3 & 4) or alloy steel.
- · Standard Finish: System 3 & 4 hooks available with blue-Chrome or self-colored finish.
- · S/C finish hooks are bulk packed, blue-chrome hooks are available packed 10 per box.
- · Order unit is "Each"





473, System 3 & 4															
Chain Size		Self-coloured (Bulk)	Blue-Chrome (10/Box)	Working Load Limit		Dimensions B E P R								Weight Each	
in.	mm	Code No.	Code No.	lb	kg	in.	mm	in.	mm	in.	mm	in.	mm	Ib	kg
1/4	6	4500405	4500424	2600	1179	3/8	10	11/32	9	5/16	8	1 ²³ /32	44	0,32	0,150
5/16	8	4500505	4500524	3900	1769	¹⁵ / ₃₂	12	7/16	11	3/8	10	1 ³¹ /32	50	0,59	0,270
3/8	10	4500605	4500624	5400	2449	17/32	13	1/2	13	⁷ / ₁₆	11	21/4	57	0,92	0,420
7/16	11	4500705	-	7200	3266	¹⁹ / ₃₂	15	19/32	15	1/2	13	25//8	67	1,32	0,600
1/2	13	4500805	-	9200	4173	²¹ / ₃₂	17	21/32	17	⁹ / ₁₆	13	31/64	77	2,00	0,910
5/8	16	4501005	-	11500	5216	¹³ / ₁₆	21	²⁵ / ₃₂	20	3/4	19	3 ²⁵ /32	96	3,90	1,770



To prevent the possibility of serious bodily injury: • DO NOT EXCEED the working load limit.

- · DO NOT shock or impact load.
- DO NOT USE if the fitting is visibly distorted or worn.



Latch Kits For Hooks

916-G Campbell Latch Kit 916-U Universal Latch Kit

READ AND UNDERSTAND THESE WARNINGS AND INSTRUCTIONS BEFORE USING HOOK AND LATCH.



916-G LATCH KIT FOR CAMPBELL HOOK



916-U UNIVERSALLATCH KIT – FOR ALL MAJOR HOOK BRANDS

WARNING

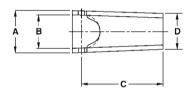
- Failure to follow the Instructions For Use below an these warnings may cause death or serious injury.
- Loads may disengage from hook if proper procedures are not followed
- A falling load may cause serious injury or death.
- · The load must never be supported by the latch.
- Latches must always be inspected for wear or damage before use.
- If worn, distorted or damaged, discard and replace.
- · Always stand clear of loads being lifted.

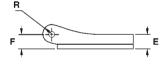
IMPORTANT: Instructions For Use

- 1. Always inspect the hook and latch before using.
- **2.** *Always* make sure the spring forces the latch against the point of the hook.
- **3.** Check the load before lifting to make sure the hook (not the latch) is supporting the load.
- To assemble latches on hooks, follow instructions supplied with latch kit.

Campbell offers latches already assembled to the hook as well as kits for field installation.

- Universal kits fit Campbell as well as competitive hooks, including Crosby and Midland, that are drilled for latches.
- · Spring spacer adapts latch to hooks with narrow cam.
- · Bolt and nut permit fast, easy installation.





			916-G kit	Universal kit	it Dimensions											Wei	ight/		
Size	е	Size	Code	Code	Α	В	}	C	;	D	(E		F		F	}	10	00
in. n	nm	No.	No.	No.	in. mm	in.	mm	in.	mm	in.	mm	in.	mm	in.	mm	in.	mm	lb	kg
1/4	6	2-22	3990101	3991401	²³ / ₃₂ 18	9/16	14	11/4	32	5/8	16	1/4	6	1/4	6	5/32	4	3,3	1
⁵ ⁄ ₁₆	8	3-23	3990201	3991402	²³ / ₃₂ 18	9/16	14	1¾	39	³⁹ / ₆₄	16	1/4	6	1/4	6	⁵ / ₃₂	4	3,7	2
	-	4-24	3990301	3991403	¹⁵ ⁄ ₁₆ 24	²⁵ / ₃₂	20 1	17/32	43	¹⁵ ⁄16	24	9/32	7	9/32	7	³ ⁄16	5	5	2
³ / ₈ 1	10	5-25	3990401	3991404	¹⁵ ⁄ ₁₆ 24	²⁵ / ₃₂	20 1	11/16	43	¹⁵ ⁄ ₁₆	24	9/32	7	9/32	7	³ ⁄16	5	5,6	3
_	-	6-26	3990501	-	¹⁵ ⁄ ₁₆ 24	²⁵ / ₃₂	20 1	31/32	50	¹⁵ ⁄ ₁₆	24	9/32	7	9/32	7	³ ⁄ ₁₆	5	6,2	3
_	-	7-27	3990601	3991405	¹⁵ ⁄ ₁₆ 24	²⁵ / ₃₂	20	1 1 1/8	48	¹⁵ ⁄ ₁₆	24	9/32	7	9/32	7	³ ⁄ ₁₆	5	6,5	3
⁷ / ₁₆ 1	11	8-28	3990701	-	1 1 32 32	1	25	23//8	60	13/32	32	3/8	10	⁹ ⁄16	14	¹⁷ / ₆₄	7	12	5
1/2 1	13	9-29	3990801	3991406	1 1 32 32	1	25 2	211/16	68	13/32	32	3/8	10	⁹ ⁄16	14	¹⁷ / ₆₄	7	16,5	7
_	-	10-30	3990901	-	1 1 32 32	1	25 2	231/32	75	13/32	32	3/8	10	⁹ ⁄16	14	¹⁷ / ₆₄	7	18,2	8
5/8 1	16	11-31	3991001	3991407	1 1 32 32	1	25	37/32	82	1 1 1/32	32	3/8	10	⁹ ⁄16	14	¹⁷ / ₆₄	7	36	16
_	_	12-32	3991101	3991408	2 51	1 ¹⁷ /32	39	3 ⁷ ⁄16	87	15%	41	⁹ ⁄16	14	23/32	18	3/8	10	52	24
_	-	34	-	3991409	23/16 56	13/4	45 4	1 ¹ / ₃₂	110	13/4	45	9/16	14	11/16	18	13/32	10	70,7	32

MARNING

- DO NOT EXCEED the working load limit.
- · DO NOT shock or impact load.
- DO NOT USE if the fitting is visibly distorted or worn.



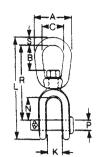
Jaw & Eye Swivels 275-G Drop-Forged Carbon Steel – Galvanized

· Standard Material: Drop-forged carbon steel

• Standard Finish: Galvanized to ASTM A-153 specification

• Design Factor: 5 to 1

 Other Features: Meets Federal Specification RR-C-271 Type VII, Class 3





			Worki	ing	Dimensions									Weig	ht/							
Siz	ze	Code	Load I	.imit	ŀ	4	В	}	С		K		L		N			Р	ı	R	100)
in.	mm	No.	lb	kg	in.	mm	in.	mm	in.	mm	in.	mm	in.	mm	in.	mm	in.	mm	in.	mm	lb	kg
1/4	6	3640435	850	386	11/4	32	3/4	19	3/4	19	1/2	13	3 ⁵ / ₃₂	80	3/4	19	1/4	6	27/16	62	21	10
5/16	8	3640535	1250	567	1%	41	3/4	19	1	25	1/2	13	33/4	95	¹³ / ₁₆	21	⁵ ⁄ ₁₆	8	27/8	73	32	15
3/8	10	3640635	2250	1021	2	51	1	25	11/4	32	11/16	17	4 ⁵ %	117	11/16	27	3/8	10	3½	89	71	32
1/2	13	3640835	3600	1633	21/2	64	11/4	32	1½	38	3/4	19	6 ¹ / ₈	156	1%	35	1/2	13	4 ¹¹ / ₁₆	119	122	55
5/8	16	3641035	5200	2359	3	76	1%	41	13/4	44	¹⁵ / ₁₆	24	7 ³ / ₈	187	1½	38	5/8	16	5½	140	228	104
3/4	19	3641235	7200	3266	3½	89	13/4	44	2	51	11//	29	8	203	13/4	44	3/4	19	5 1/8	149	345	157
7/8	22	3641435	10000	4536	4	102	21/%	54	21/4	57	1 ³ ⁄16	30	9¾	238	21/16	52	7/8	22	7	178	564	256
1	25	3641635	12500	5670	4½	114	21/4	57	21/2	64	13/4	44	117/16	291	27/16	62	11//	29	85%	219	933	424
11/4	32	3642035	18000	8165	5%	143	31/4	83	31/8	79	21/16	52	12	305	2 ¹³ /16	71	1%	35	87/16	214	1651	750



- DO NOT EXCEED the working load limit.
- DO NOT shock or impact load.
- DO NOT USE if the fitting is visibly distorted or worn.



Swaging Tool



· Uses: For swaging ferrules onto wire rope or cable.

Warning:

- · Do Not use on coated cable.
- · Follow assembly instructions.

		F	or Fer	rules			Wei	ight
Swaging Tools		a	nd St	ops		Code	Eac	ch
Description	Pkd	in.	mm	in.	mm	No.	lb	kg
18" Swaging Tool	Bulk	1/16	1	³ ⁄ ₁₆	5	7679038	6,0	3

Ferrules and Stops







Cable Ferrule and Stop

Warning; To prevent injury:

- **Do Not** use on coated cable. If used on coated cable, remove the coating from the assembly area.
- · Follow assembly instructions.

		Dimensions for Cable		Code	Shelf	Case	Case \	Weight
Description	Material	in.	mm	No.	Pack	Pack	lb	kg
Cable Ferrules (2) and Stops (2)	Aluminium	1/16	1	B7675304	10	100	4	2
Cable Ferrules (2) and Stops (2)	Aluminium	3/32	2	B7675314	10	100	5	2
Cable Ferrules (2) and Stops (2)	Aluminium	1/8	3	B7675324	10	100	6	3
Cable Ferrules (2) and Stops (2)	Aluminium	³ ⁄ ₁₆	5	B7675344	10	100	8	4
Cable Ferrules (2) and Stops (2)	Aluminium	1/4	6	B7675354	10	100	14	6

WARNING

To prevent the possibility of serious bodily injury:

- DO NOT USE for overhead lifting, to support human weight, for
- playground or athletic equipment, or as a safety device.
- DO NOT USE if visibly worn or distorted.



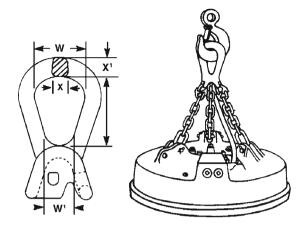
- DO NOT EXCEED the working load limit.
- · DO NOT shock or impact load.
- DO NOT USE if the fitting is visibly distorted or worn.



Magnet Chains (bell type)

The Campbell Magnet Bell

- · Alloy casting with no moving parts.
- · Designed for operational ease and long life.
- · Supplied with Quik-Alloy® coupling links.
- · Equally spaced legs.
- · All legs operate without twist.
- · Entire assembly is proof tested alloy steel.
- · Bell stands upright when at rest.



Cha Si in.		Code No.		Magnet Diameter in. mm		dard tal ch* mm		yth of Links mm	Wg	orox. t. of ssy. kg	Wg	rox. t. of Only kg	Asser Worl Load Ib	king
Bell Ty	pe '		'				'		•					
3/4	20	T0431235	39-44	991-1118	$33\frac{1}{2}$	851	$4\frac{3}{8}$	111	75	34	37	17	59.700	27.100
7/8	22	T0431435	44-45	1118-1143	35½	902	47/8	124	92	42	37	17	74.700	33.900
1	26	T0431635	45-60	1143-1524	39½	1003	5%	143	137	62	60	27	100.600	45.700
11/4	32	T0432035	60 & over	1524 & over	49½	1257	7	178	281	127	124	56	149.400	67.800

	Dimesions																		
													End	d Link D	imensio	ns			
Cha	in					Bell Din	nensions							I	nside Di	mensi	ons	Leng	th of
Siz	ze	X	1		Χ	1	N		L	V	V1	Dia	Diameter Width Length						Links
in.	mm	in.	mm	in.	mm	in.	mm	in.	mm	in.	mm	in.	mm	in.	mm	in.	mm	in.	mm
Bell T	ype																		
3/4	20	2	51	2	51	41/4	108	7	178	3	76	7/8	22	2	51	6	152	43/8	111
7/8	22	2	51	2	51	41/4	108	7	178	3	76	1	25	21/8	54	6	152	$4\frac{7}{8}$	124
1	26	23/4	70	21/4	57	5 ³ ⁄16	132	8	203	3½	89	11//	29	21/4	57	6	152	5 1/8	143
11/4	32	21/2	64	21/2	64	7½	191	11	279	6	152	1½	38	25/8	67	7	178	7	178

^{*} Reach shown is standard unless otherwise specified. If additional reach is required, add 2 link increments to each leg. Dimensions and weights are approximate. These items are made to order.



- DO NOT EXCEED the working load limits for chain or components.
- DO NOT USE if the chain or components are visibly distorted or worn.



Campbell Lifting Clamps

Campbell clamps are known and used throughout the world for lifting, conveying and positioning of sheet, plate, weldments and structurals. The heavier the load, the tighter they grip. Parts are drop forged for strength, dependability and long life, and all clamps are individually proof tested. Replacement parts are available when needed. If you have any doubts as to the clamp best suited to your application, contact your Apex Tool Group salesman.

NOTICE: The product specifications and dimensions are as accurate as possible at the time of printing. However, because we are constantly improving the quality and design of our products, they can change without notice.

All Working Load Limits are expressed in Metric Tons.

1 Metric Ton = 2.204.6 lbs.

WARNING

- 1. Do not exceed Working Load Limit stamped on Clamp body.
- 2. Inspect clamp before each lift.
- 3. Stand clear of load when lifting.
- 4. Position clamp to balance load.
- 5. Insert plate or unit to full depth of throat opening.
- 6. Lift slowly and smoothly. Do not jerk load.
- 7. Do not lift more than one plate or sheet at a time.
- 8. Do not use a damaged clamp.
- 9. Read manufacturer's instructions before using clamps.
- 10. Do not use any Campbell clamp to lift tapered plates or beams.
- 11. When lifting plates with a hardness over 43 Rockwell C/400 BRINELL, consult the clamp manufacturer.
- Campbell clamps are designed to be used at temperatures between 0°F/-17°C and 200°F/93°C.

Inspection, Maintenance & Repair

It is important to establish a regular procedure for clamp inspection. Frequency of inspection will depend upon the amount of use the clamp receives. Campbell clamps are built to withstand rough treatment, however, grit, dirt, sludge and mud should be removed. This may be done easily by immersing the entire clamp in a can of degreaser and leaving it there overnight. Also, periodic oiling of all pins and rivets will improve performance and help to extend the life of the clamp. You may wish to maintain a written record, indicating inspection dates, condition of the clamp on each of those dates, and any repairs made. Inspection records should be reviewed periodically.

Inspection Procedure

1. Cams — These are the parts likely to receive most wear. The amount of wear, of course, bears a direct relationship to the use the cam receives. Continued usage of plates of the same thickness will result in wear in only one area of the working surface of the cam, and will eventually require that the cam be replaced. The harder the plate is, the sooner the cam will be worn. A simple visual inspection of the cam is all that is required in most cases. The surfaces of the cam should be compared with unused surfaces. If teeth appear to be worn, the cam should be replaced.

Note: The Pad and Cam should be replaced at the same time.

2. Pads — The pads of "GX" and "E" clamps are held in with a bolt and can be replaced simply by removing the bolt. When the serrations of the pad seat are worn, the pad should be replaced.

Note: The Pad and Cam should be replaced at the same time.

3. Spread Jaw — Check the throat width of the clamp. At zero grip, the cam should be in full contact with the pad. If the width at the base (where the pad is located) is greater than the width at the top, the clamp has been overloaded and should be replaced.

Warning: Do not weld on the clamp body, as this may destroy the original heat treatment.

4. Linkage and Shackle Inspection — To remove the linkage from a "GX" clamp, remove the load pins from the body. The pins do not rotate, and under normal load do not require replacement. They

should be inspected for bending, which is caused by overloads, and replaced as needed. Inspect the shackle for bending at the rivet, which is an indication of side pull. If this is a recurrent fault, use a chain connector on the clamp.

5. Rivet Inspection — Rivets may require replacement when a very loose connection is detected. Linkage should normally be free working. Should a rivet hole in the shackle, radius link or connecting link become stretched or enlarged (usually resulting from overloading), those parts should be replaced. It is advisable to replace the rivet as well. To replace any worn parts, drive rivets out over a relief opening, such as a small section of pipe or the opening in a vise.

Warning: Do not weld or substitute bolts for rivets. Check connecting links to ascertain that they are not bent.

- **6. Spring inspection** The spring should be of sufficient strength to hold the cam against the pad. If it is not, the spring should be replaced. In the case of the "E" clamp, the spring should be replaced if it fails to provide initial pressure at near zero grip.
- 7. Chains Chains supplied with clamps should also be inspected carefully. To do this, use a Campbell wear gauge. Inspect chains link by link, checking for distorted, stretched or cracked links, nicks or gouges, pitted links and excessive wear of bearing surfaces and barrels.

- The clamps in this catalog are not intended to serve as a permanent connection to a plate or other object.
- The grip depends on friction and a camming action. If the gripping surfaces are not properly maintained and the clamp is improperly used, the load may fall.
- · Use extreme caution where overhead lifting is involved or where a failure could cause property damage or personal injury.
- Read maintenance materials and use instructions.

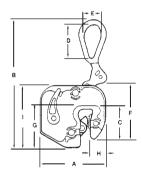
Campbell®

"GXL" Clamps

- Available in a ¹/₂, 1 and 2 ton capacity.
- Drop forged and heat treated components, with gripping surfaces of case hardened alloy steel.
- Exclusive feature is a patented wear indicator system.
 When any of cam's straight line, convex teeth are flattened between unique wear indicator grooves, it is time to change the cam.
- Note: The Pad and Cam should be replaced at the same time.
- Newly designed "Cam Engaging Lever" keeps the cam in contact with the plate. The tension arm and spring mechanism facilitate attaching and removing the clamp. These clamps will not lift plate when in the "lever open" position.
- Clamps are 100% Proof Tested and Certificate of Test supplied with each clamp.
- Warning: Never tamper with a clamp's tension arm and spring mechanism during a lift.



Code No.	Gr Ran in.	•		imp ight kg	Working Load Limit Metric Ton
6422012	1/16 - 5/8	2-16	5.5	2,500	1/2
6422001	1/16 - 3/4	2-16	8	3,630	1
6422002	1/16 - 7/8	2-23	10.5	4,770	2

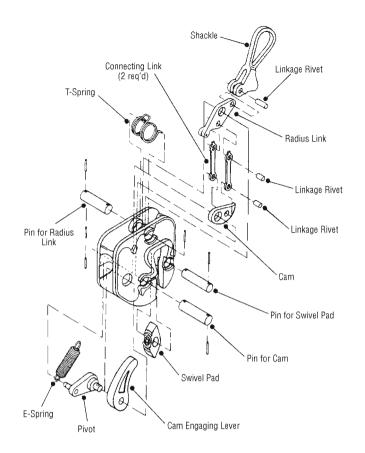


		Dimensions												
Code	. A	. В	C	. D	. E	F	G	. Н	. 1					
No.	in. mm	in. mm	in. mm	in. mm	in. mm	in. mm	in. mm	in. mm	in. mm					
6422012	5 ¹⁵ ⁄16 151	10 254	2 1/8 54	2 % 67	2 51	4 102	3 1/4 83	1 3/16 30	5 ³ ⁄ ₁₆ 132					
6422001	6 % 167	11 ½ 286	3 ¹³ ⁄ ₁₆ 97	3 1/16 78	2 1/16 52	5 127	3 % 92	1 % 41	5 % 149					
6422002	7 1/4 184	12 ½ 308	2 % 65	3 1/6 84	2 1/4 57	4 % 124	3½ 89	1 % 41	5 ¹⁵ ⁄16 151					

- · Select proper size clamp for the job.
- Determine the weight of the plate to be lifted.
- Do not exceed WLL (Working Load Limit) shown on clamp.
- Plate thickness must be within grip range shown on clamp.



Repair Kits for "GXL" Clamps





Shackle Kit components



Cam / Pad Kit components

Capacity	½ Ton	1 Ton	2 Ton
Description	Code No.	Code No.	Code No.
Shackle Kit	6506200	6506210	6506220
Kit includes:			
1 Shackle, 1 Radius Link, 1 T-Spring, 2 Connecting Links, 1 Radius Link Pin,			
1 Pivot, 1 Lever, 1 E-Spring, 1 Drive Pin, 3 Linkage Rivets			
Cam/Pad Kit	6506201	6506211	6506221
Kit includes:			
1 Cam, 1 Pad, 1 Cam Pin, 1 Pad Pin, 1 T-Spring, 1 E-Spring, 1 Rivet, 4 Sel-locs			

- Select proper size clamp for the job.
- Determine the weight of the plate to be lifted.
- Do not exceed WLL (Working Load Limit) shown on clamp.
- Plate thickness must be within grip range shown on clamp.

Campbell®

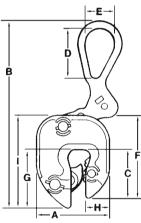
"GX" Clamps

- "GX" clamp is entirely drop forged and heat treated.
- · Can be used for both vertical and horizontal-to-vertical lifting.
- Exclusive feature is a patented wear indicator system.
 When any of cam's straight line, convex teeth are flattened between unique wear indicator grooves, it is time to change the cam.
- Shackle and "G" link combined into one part for fewer stress points and less chance of side loading damage.
- 100% proof tested with certificate of test attached to each clamp.
- Note: The Pad and Cam should be replaced at the same time.
- Clamps are 100% Proof Tested and Certificate of Test supplied with each clamp.





Code No.		rip nge mm		imp ight kg	Working Load Limit Metric Ton
6423000	1/16 - 5/8	1 - 16	4	2	1/2
6423920	⁵ %-1 ¹ %	16 - 28	5	2	1/2
6423005	1/16 - 3/4	1 - 19	8	4	1
6423923	3/4 - 1 3/8	19 - 35	9	4	1
6423010	1/16-1	1 - 25	17	8	3
6423925	1 - 1 3/4	25 - 44	20	9	3
6423015	1/2 - 2	13 - 51	40	18	5



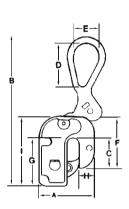
									Dimen	sions								
Code		4	В	}	(;	D		E			=	G	ì	Н		I	
No.	in.	mm	in.	mm	in.	mm	in.	mm	in.	mm	in.	mm	in.	mm	in.	mm	in.	mm
6423000	4	102	9½	241	2 3/16	56	2 3/4	67	2	51	4 1/8	105	2 1/8	73	1%	35	4 1/8	124
6423920	5	127	9½	241	2 3/16	56	2 %	67	2	51	4 1/8	105	2 1/8	73	1 %	41	4 1/8	124
6423005	$4\frac{3}{4}$	121	11 1/4	286	3 1/16	78	3 1/16	78	2 1/16	52	5 1/4	133	3 %	92	1 %	41	5	149
6423923	5 1/8	149	11 1/4	286	3 1/16	78	3 1/16	78	2 1/16	52	5 1/4	133	3 %	92	1 %	54	5 %	149
6423010	6	152	14	356	3 %16	90	3 ¹³ / ₁₆	97	3	76	6¾	171	4 1/16	113	2	51	7 %	194
6423925	7 1/4	184	14	356	3 %16	90	3 ¹³ / ₁₆	97	3	76	6¾	171	4 1/16	113	2 1/4	57	7 %	194
6423015	8 %	225	20	508	4 11/16	119	5	127	3 15/10	i 100	8 3/4	219	5 ¹⁵ / ₁₆	151	3 13/16	97	9 15/16	252

- · Select proper size clamp for the job.
- Determine the weight of the plate to be lifted.
- Do not exceed WLL (Working Load Limit) shown on clamp.
- · Plate thickness must be within grip range shown on clamp.



Short Leg Structural "GX" Clamps





- Designed for a secure bite on small or odd shaped, wide flanged beams.
- Designed to be used with the short leg under the plate when lifting the plate from horizontal to vertical position.
- Replacement parts are same as for standard "GX" clamps.
- Note: The Pad and Cam should be replaced at the same time.
- Clamps are 100% Proof Tested and Certificate of Test supplied with each clamp.

Code No.	Gri Ran in.	•	Clan Weig Ib	•	Working Load Limit Metric Ton
6423100	1/16-5/8	1-16	4	2	1/2
6423105	1/16-3/4	1-19	7	3	1
6423108	1/16-7/8	1-22	15	7	2
6423110	1/16-1	1-25	18	8	3

									Dimen	sions								
Code	- A	1	В		C	;	D		Е		F		G	ì	Н		I	
No.	in.	mm	in.	mm	in.	mm	in.	mm	in.	mm	in.	mm	in.	mm	in.	mm	in.	mm
6423100	4	102	9½	241	2 1/8	54	2 1/8	67	2	51	4 1/16	103	2 1/8	73	1¾	35	4 3/4	121
6423105	4 3/4	121	11 ½6	287	2 1/8	67	3 1/16	78	2 1/16	52	4 1/8	124	3 ⁹ ⁄16	90	1 ²¹ / ₃₂	42	5 ¹³ / ₁₆	148
6423108	5 1/8	130	12 1/8	308	2 %	67	3 ⁵ ⁄16	84	2 1/4	57	5	127	3 ⁹ ⁄16	90	1%	41	5 ¹⁵ /16	151
6423110	6	152	15 1/16	383	3 1/16	87	3 ¹³ / ₁₆	97	3	76	6 %16	167	4 3/16	106	2	51	7 1/16	186

A

- · Select proper size clamp for the job.
- Determine the weight of the plate to be lifted.
- Do not exceed WLL (Working Load Limit) shown on clamp.
- Plate thickness must be within grip range shown on clamp.



Repair Kits for "GX" Clamps

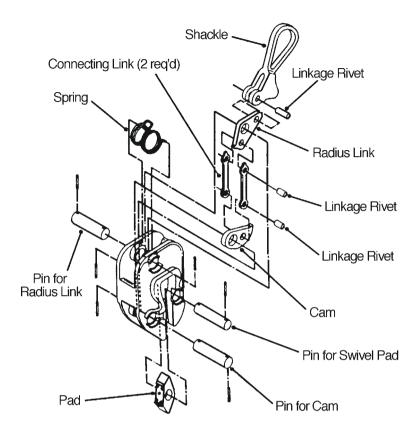


Shackle Kit components



Cam/Pad Kit components





Capacity	½ Ton	1 Ton	2 Ton	3 Ton	5 Ton
Description	Code No.				
Shackle Kit	6506000	6506010	6506020	6506030	6506050
Kit includes:					

1 Shackle, 1 Radius Link, 1 T-Spring, 2 Connection Links, 1 Radius Link Pin,

3 Linkage Rivets, 2 Sel-locs

Cam/Pad Kit 6506011 6506051 6506001 6506021 6506031

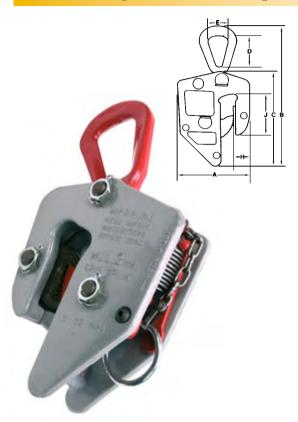
Kit includes:

1 Cam, 1 Pad, 1 Cam Pin, 1 Pad Pin, 1 T-Spring, 1 Rivet, 4 Sel-locs

- · Select proper size clamp for the job.
- · Determine the weight of the plate to be lifted.
- · Do not exceed WLL (Working Load Limit) shown on clamp.
- · Plate thickness must be within grip range shown on clamp.



Locking "E" Clamps



- · Clamp lifts from either horizontal or vertical position.
- Clamps turn plates through 90°.
- · Locks open or closed with a lever.
- · Has large throat that gives a secure bite and wide grip range.
- Note: Be sure clamp is in lock closed position before making lift.
- Note: The Pad and Cam should be replaced at the same time.
- Clamps are 100% Proof Tested and Certificate of Test supplied with each clamp.

Merrill	Code	Grip Rang			mp ight	Working Load Limit
Model No.	No.	in.	mm	lb	kg	Metric Ton
3E	6420701	0-11/4	0-32	20	9	3
5E	6420702	0-1½	0-38	28	13	5
5E	6420703	11/4-21/2	32-64	33	15	5
8E	6420705	1/2-21/2	13-64	81	37	8

							Dimer	sions						
Code	A		В		C)	E	:	Н		J	
No.	in.	mm	in.	mm	in.	mm	in.	mm	in.	mm	in.	mm	in.	mm
6420701	71/4	184	143%	365	91/4	235	3 1/2	89	2	51	2	51	4 3/8	111
6420702	8 1/8	225	16	406	10½	267	3 ½	89	2 ½	64	2 11/16	68	5	127
6420703	10½	267	16%	422	11 1/4	286	3 ½	89	2 ½	64	3 1/8	79	5 1/4	133
6420705	14 1/8	359	22 3/4	578	15 ¾	400	5	127	3½	89	4 1/8	124	8 ½	216

- · Select proper size clamp for the job.
- $\boldsymbol{\cdot}$ Determine the weight of the plate to be lifted.
- Do not exceed WLL (Working Load Limit) shown on clamp.
- Plate thickness must be within grip range shown on clamp.



Repair Kits for Locking "E" clamps

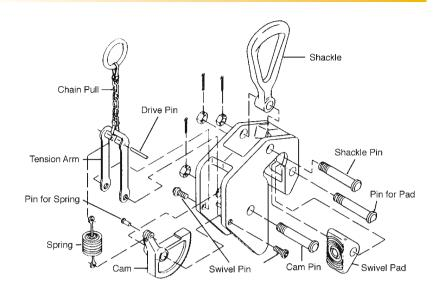


Shackle Kit components



Cam / Pad Kit components

2 Swivel Pins, 2 Cotter Pins.



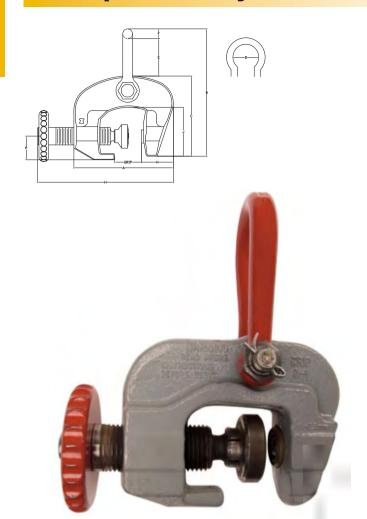
Capacity	3 Ton	5 Ton	8 Ton	8 Ton	12 Ton
	All	All	1/2"-21/2"	2"-4", 4"-6"	All
Description	Code No.	Code No.	Code No.	Code No.	Code No.
Shackle Kit	6507030	6507050	6507080	6507082	6507082
Kit includes:					
1 Shackle, 1 Shackle Bolt, 1 Nut, 1 Cotter Pin					
Cam/Pad Kit	6507031	6507051	6507081	6507081	6507081
Kit includes:					
1 Cam, 1 Pad, 1 Cam Bolt, 1 Pad Bolt, 2 Nuts, 2 Rivets,					
1 Drive Pin 1 Spring 1 Chain Pull Clip 1 Tension Arm					

Λ	\//Λ	BN	ING
	VV H		$\mathbf{H}\mathbf{V}$

- Select proper size clamp for the job.
- Determine the weight of the plate to be lifted.
- Do not exceed WLL (Working Load Limit) shown on clamp.
- Plate thickness must be within grip range shown on clamp.



SAC (Screw-Adjusted Cam) Plate Clamps





Cam position under no load.



Cam under load. The heavier the load, the greater the bite.

- Recommended for turning plates from horizontal to vertical as well as through a 180° arc.
- The convex, serrated cam swivels on a ball joint so that the area of cam engagement increases as load increases.
- Drop forged body and shackle.
- The Pad and Cam should be replaced at the same time.
- Clamps are 100% Proof Tested and Certificate of Test supplied with each clamp.

Note: SCREW NEEDS TO BE HAND TIGHT ONLY! DO NOT OVERTIGHTEN.

Merrill Model No.	Code No.		rip nge mm	Clan Weig Ib	•	Working Load Limit Metric Ton
SAC-1	6421000	0-1	0-25	6 1/4	3	1
SAC-3	6421001	0-2	0-51	14 1/4	6	3
SAC-6	6421002	0-3	0-76	40	18	6

		Dimensions																	
Code	ı	١	В		С	,	D		E		F		Н		J		0)**	Р
No.	in.	mm	in.	mm	in.	mm	in.	mm	in.	mm	in.	mm	in.	mm	in.	mm	in.	mm	in. mr
6421000	5 ½	133	7 3/4	197	4	102	$1\frac{3}{4}$	44	2 1/8	73	1/2	13	1 ½	38	2 1/4	57	$6\frac{1}{4}$	159	1 ²³ / ₆₄ 34
6421001	7 3/4	197	10 ½	267	6 ½	165	1 %	48	3 %	86	3/4	19	2 ¾	60	3 3/4	95	9 1/4	235	1 ¹³ / ₁₆ 46
6421002	10	254	14 1/4	362	8 1/4	210	3 1/4	83	4 ½	114	1 1//	29	3	76	4 ½	114	12	305	2 1/4 57

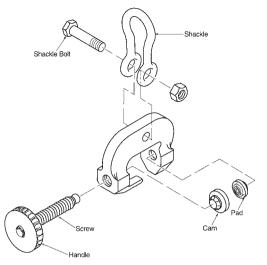
^{**} At 0" grip.

- · Select proper size clamp for the job.
- Determine the weight of the plate to be lifted.
- Do not exceed WLL (Working Load Limit) shown on clamp.
- · Plate thickness must be within grip range shown on clamp.



Repair Kits for SAC Clamps

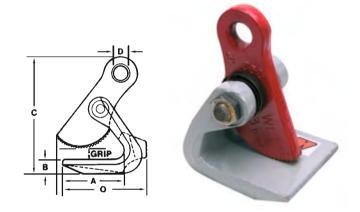
Capacity	1 Ton	3 Ton	6 Ton
Description	Code No.	Code No.	Code No.
Cam / Pad Kit	6501000	6501010	6501020
Kit includes:			
1 Cam, 1 Pad, 1 Pad Bolt, 1 Nut, 1 Washer			
Screw / Handle Kit	6501101	6501011	6501021
Kit includes:			
1 Screw, 1 Handle			
Shackle / Bolt Kit	6501111	6501012	6501022
Kit includes:			
1 Shackle, 1 Shackle Bolt, 1 Nut, 1 Cotter Key			



Horizontal Plate Clamp



- · One man can handle plates with this clamp.
- Dual springs hold cam on the work while the second clamp is placed.
- · Sold in pairs ONLY.
- Clamps are 100% Proof Tested and Certificate of Test supplied with each clamp.



		Working	Grip Cam				Dimensions											Weight	
		Load Limit	Range	Range Widt		Width Width		Width A		В		C		D		0		Per	
Merrill	Code	Per Pair																Pair	
Part No.	No.	Metric Ton	in. mm	in.	mm	in.	mm	in.	mm	in.	mm	in.	mm	in.	mm	in.	mm	lb	kg
6H	6421701	6	0-1 ½ 0-38	5	127	3/4	19	4½	114	1	25	8	203	1	25	7½	191	30	13,6

Repair Kit for Horizontal Plate Clamp

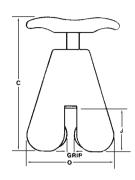
Description	Code No.
Cam Kit	6501700
Kit includes:	
1 Cam. 1 Cam Bolt. 2 Springs. 2 Nuts	

- · Select proper size clamp for the job.
- Determine the weight of the plate to be lifted.
- Do not exceed WLL (Working Load Limit) shown on clamp.
- · Plate thickness must be within grip range shown on clamp.



Duplex Hand Grip







- · Designed to carry or pull any object that will fit into its jaws.
- · Grips and releases automatically.

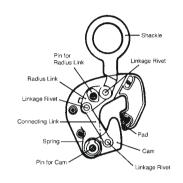
	Wor	king	Han	dle	Gr	ip								
Code	Load	Limit	Len	gth	Range		C		J		0		Weight	
No.	lb	kg	in.	mm	in.	mm	in.	mm	in.	mm	in.	mm	lb	kg
6421801	500	227	2	50	$0-\frac{5}{16}$	8-0	6	152	1 1/8	48	3 3/4	95	2	1
6421802	500	227	Eye	nut	$0-\frac{5}{16}$	0-8	8	203	1 %	48	3 ¾	95	2	1
6421803	500	227	6	150	0-5/16	0-8	12	305	1 %	48	3 ¾	95	3	1
6421805	500	227	10	250	$0-\frac{5}{16}$	0-8	16	406	1 %	48	3 ¾	95	3	1
6421806	500	227	18	450	0-5/16	8-0	23	584	1 %	48	3 ¾	95	4	2

- Select proper size clamp for the job.
- Determine the weight of the plate to be lifted.
- · Do not exceed WLL (Working Load Limit) shown on clamp.
- Plate thickness must be within grip range shown on clamp.



Drum Handling Equipment, Single Drum Lifter No. 52

- · Lifts drums with or without heads removed.
- Drums can be lifted from either horizontal or vertical positions and then reversed.
- Snaps onto drum and is held there by its spring-loaded cam even when there is no load.
- Note: THIS CLAMP IS NOT SUITABLE FOR LIFTING PLATES OR SHEETS!







			Dimensions										
	Working	Ove				1.1	D. Bead			Max. Jaw]	
Code	Load Limit	Wid	dth Pad Center		Eye		Recess		Opening		Weight		
No.	Metric Ton	in.	mm	in.	mm	in.	mm	in.	mm	in.	mm	lb	kg
6410101	1/2	5	127	6	152	1 3/4	44	½ x ¾	13 x 19	7/8	22	4 3/4	2

Replacement Parts for Drum Lifter

Part Name	Pkg. Qty.	Code No.
Shackle	1	6500023
Cam, pad, rivet and spring	1 each	6505011

- · Select proper size clamp for the job.
- $\boldsymbol{\cdot}$ Determine the weight of the plate to be lifted.
- Do not exceed WLL (Working Load Limit) shown on clamp.
- · Plate thickness must be within grip range shown on clamp.



Drum Deheader





- · All parts are drop forged and heat treated.
- · Cuts the heads out of steel drums without leaving dangerous edges.
- · Blade and fulcrum are detachable.
- · For initial cut, the tool has a point in the rear and a striking surface in front.
- · Available with either alloy blade or non-sparking blade.

Code		Length	of Tool	Weight		
No.	Description	in.	mm	lb	kg	
6410701*	Deheader with alloy blade	24	610	5 ½	2	
6410702*	Deheader with non-sparking blade	24	610	5½	2	

^{*} Discontinued, while quantity lasts

Replacement Parts for Drum Deheader

Part Name	Code No.	We lb	ight g
Alloy Blade	6500140*	1/2	227
Non-sparking blade	6500141*	1/2	227
Pivot with nut	6500142*	1/16	28
Bolts and nuts for blade	6500143*	1/8	57

^{*} Discontinued, while quantity lasts

- · Select proper size clamp for the job.
- Determine the weight of the plate to be lifted.
- · Do not exceed WLL (Working Load Limit) shown on clamp.
- Plate thickness must be within grip range shown on clamp.



Caulk Master®

Caulk Master®

Caulk Master® Table of Contents

Saving time and much more.

Whether you're a do-it-yourselfer or a pro, Caulk Master® can dramatically increase your productivity and make it easier for you to produce the perfect bead ... all while reducing fatigue and the chance of injury.

Caulk Master® air powered dispensing guns give you a level of control simply unattainable with manual guns. The patented trigger mechanism gives you the exact amount of caulk, sealant, or adhesive you need, so you can dispense material at a smooth, steady pace. Even "weep" at the end of a run is a thing of the past ... when you stop squeezing the trigger, the flow stops immediately.



It's no wonder that demanding industries such as construction, automotive, marine and aerospace are loyal users of Caulk Master® products.

Contents	Page No.
TPG100 Professional Air Powered Dispensing Gun	58
PG110 Professional Air Powered Metal Dispensing Gun	58
Caulk Master® Numerical Index	246

Caulk Master® Application Chart

	Model:	TPG100 Standard Cartridge	PG110 High Viscosity
1	Automotive	X III	X
as	Construction	X	χ
ll oi	Do-it-Yourselfer	X	
Application/User	Maint./Repair	X	χ
dd	Marine	X	χ
<	OEM	X	X
ţ	Low	X	X
Viscosity	Medium	X	Χ
Nis	High	6	X
Cartridge Capacity	1/10th Gallon Tube	X	X



Air Powered Dispensing Guns

Caulk Master® Features and Benefits

• Time Saving - reduces the average caulking job up to 80%.



All Caulk Master® dispensing guns come with a 3-foot air hose and standard ¹/₄" NPT fitting. Easily connects to a high-pressure regulator and air tank or compressor (purchase separately).



• Caulk Master® provides a smooth, even flow of material for a superior bead in a fraction of the time needed by outdated manual methods.



• Patented trigger mechanism makes it easy to vary the amount of material being dispensed and reduce operator fatigue.



- · Unique twist lock bayonet barrel mount.
- 1. Twist barrel to unlock. Remove empty cartridge.



2. Drop in new cartridge and twist barrel to lock.



3. Get back to work. It's that simple.



- · High-impact, non-corrosion construction.
- · Common grip will handle all sealant, caulk and adhesives.





PG100 Professional Air Powered Dispensing Gun

TPG100 - Handles Any 10,3 Oz. Cartridge



- 1/10th gallon (10,3 oz.) barrel
- Ergonomic Valox® grip
- Weight: 14,5 oz.
- 4,8 bar maximum operating pressure

Code			Max.	Cartridge	Ship Weight		Case
No.	Packed	Gun Body	pressure	Barrel	lb	kg	Pack
TPG100	Clamshell	Valox	4,8 bar	10,3 oz.	7,5	3,400	5

PG110 Professional Air Powered Metal Dispensing

PG110 - Handles Any 10,3 Oz. Cartridge



- · For high viscosity materials
- 1/10th gallon (10,3 oz.) barrel
- · Ergonomic aluminum grip
- Weight: 1 Lb., 12 Oz.
- 6,8 bar maximum operating pressure

Code No.	Packed	Gun Body	Max. pressure	Cartridge Barrel	Ship V Ib	Veight kg	Case Pack
PG110	Clamshell	Aluminum	6,8 bar	10,3 oz.	11,0	5,000	5



Crescent®

Crescent®

Crescent® Table of Contents

Contents	Page No.
Ratcheting Combination Wrenches	62-66
Adjustable Wrenches	67-69
Wrenches, Tongue & Groove Pliers	69
Slip Joint Pliers	70
Solid Joint Pliers	70–71
Interchangeable Bit Screwdrivers	72
Compound action pliers	73
Locking Pliers	74–75
MultiTool 14-in-1	76
Tool Sets	77–86
Crescent® Numeric Index	247

Key to Sym	Key to Symbols					
: 🖎	Jaw opening					
← L→	Blade length (of screwdriver)					
→ ½	Blade diameter (of screwdriver)					
	Overall length (of screwdriver)					



Ratcheting Combination Wrenches

The producers of the World famous Crescent® adjustable wrench now offer you two new styles of ratcheting wrenches: the *REVERSIBLE* Ratcheting Combination Wrench (works where other wrenches won't), and the Ratcheting Combination Wrench (the simplicity of a combination wrench with the speed of a ratchet). The open end jaw surfaces are parallel to within ± 0.0015" for better contact with fastener surfaces and higher torque transfer. All two styles feature mirror finished chrome vanadium steel construction for maximum strength, durability, and corrosion resistance. The narrow cross-section design on box and open ends allows access to tighter work spaces, making the wrench more versatile.

Packaging that shows and sells:

Every set of Crescent® ratcheting combination wrenches is packaged to grab your customer's attention and immediately make him or her aware of the features and related benefits of these quality tools. All packages have a built-in "Try Me!" feature that allows the consumer to actually touch the product and to see for themselves how the Crescent reversible ratcheting wrench can do more than any combination wrench they've ever seen before.

Four piece sets come with a heavy duty plastic storage tray (except type FRRM4P which comes in a canvas pouch) designed to fit permanently in a tool drawer or toolbox. Trays are made of durable, heavy duty textured plastic and have custom fit cutouts that keep the wrenches organized and close at hand. Supplied on a sturdy, full colour hang card with product features and benefits shown in English, Spanish, French, German, Dutch, Italian and Swedish.



FRM4EU

Seven piece sets come in a heavy duty open face carry case made of tough textured plastic. Wrenches rest in individual channels, held securely by a durable snap-fit closure. Case features an integral carry handle for added convenience. Product features and benefits shown in English, Spanish, French, German, Dutch, Italian and Swedish.



FRM7EU

Open stock is packaged on a sturdy, attractive hang-up card. These serve as back-up stock to the individual parts in each set, and offers other key individual sizes not in our sets.



FRR10



Ratcheting Combination Wrenches







FRM4EU

- Patented ratchet feature turns bolt with just 5° handle swing compared to 30° required in standard combination wrenches.
- · Closed end works in places deep sockets will not reach and the narrow cross-section allows access to tighter working spaces than other styles of ratcheting wrenches.
- Open-end jaw surfaces are parallel to within ± 0,0015" for better contact with fastener and higher torque potential.
- 72 tooth ratcheting mechanism receives special heat treat process for maximum strength. Tools exceeds ANSI torque loads for standard combination wrenches.
- · Mirror finish chrome vanadium steel for maximum strength, durability, aesthetics and corrosion resistance.
- · Ratcheting closed end uses 12 points of contact for less stress to the fastener.
- · 4 piece set comes in a try me blistered pack tray (except type FRRM4P which comes in a canvas pouch).
- 7 piece set comes in a try me blow molded case.
- · Open stock available. See pages 67 and 69.



Ratchet feature turns fasteners with just a 5° swing vs. 30° needed for standard wrenches. Makes jobs go fast with its quick back and forth motion, while standard wrenches must be lifted off the bolt and repositioned with each swing.



The box end ring gear has 72 extra-fine teeth, allowing the ratchet mechanism to engage with just a 5° movement of the wrench. This important component is pre-cision machined and specially heattreated for exceptional strength.



Works in places even deep sockets won't reach. It's the perfect tool for positioning and tightening bolts on threaded rod adjusters like those found on most electric garage door openers.



Pivot head swivels 180° for ultimate versatility. It works at any angles other flat wrenches will not handle.

Code No.	Packed	Description	Contents	Set weight g	Shelf Pack
SAE					
FR4*	Carded	4 Piece SAE Set	3/8", 7/16", 1/2", 9/16"	425	1
FR7*	Carded	7 Piece SAE Set	5/16", 3/8", 7/16", 1/2", 9/16", 5/8", 3/4"	1389	1
Metric					
FRM4EU	Carded	4 Piece Metric Set	8 mm, 10 mm, 13 mm, 15 mm	460	1
FRM7EU	Carry Case	7 Piece Metric Set	8 mm, 10 mm, 13 mm, 16 mm, 17 mm, 18 mm, 19 mm	1280	1
FRRM4P	Pouch	4 Piece Metric Set, Reversible	8 mm, 10 mm, 13 mm, 17 mm	444	1
FRPM4EU	Carded	4 Piece Metric Set, Pivot Head	8 mm, 10 mm, 13 mm, 17 mm	524	1
FRPM7EU	Carry Case	7 Piece Metric Set, Pivot Head	8 mm, 10 mm, 11 mm, 13 mm, 15 mm, 17 mm, 19 mm	1038	1

^{*}Discontinued, while quantity lasts



Ratcheting Combination Wrenches - Open Stock

Crescent® has increased the selection of its popular ratcheting and reversible ratcheting combination wrenches, all available individually packaged. The wrenches work in many places where other wrenches won't, including places deep socket wrenches can't reach.

The reversing feature also allows the ratcheting end to have a 15 degree offset, like standard box-end wrenches. The 15 degree angle allows the wrenches to be gripped easily and allows users to apply more power without the risk of skinned knuckles. The ratcheting feature allows bolts to be turned with just a five degree swing compared to 30 degrees needed for standard wrenches, which must also be lifted off the bolt and repositioned for each swing. The reversible wrenches reverse at the push of a button, even in the tightest spaces. Open end jaw surfaces are parallel to within ±0,0015" for better contact with fastener surfaces and higher torque transfer. Mirror finished chrome vanadium steel construction is employed for maximum strength, durability, and corrosion resistance.

All packages have a built-in "Try Me!" feature that allows the consumer to actually touch the product and to see for themselves how the Crescent® ratcheting wrench can do more than any combination wrench they've ever seen before.

Major areas of use include the repair and maintenance of motor vehicles, industrial and electrical applications, and working on mechanical devices, including small engines, lawn and garden equipment, and pumps.

SAE Wrenches

Code			igth	Jaw Opening	Tool	weight	Shelf
No.	Packed	Inch	mm	Inch mm	0Z	g	Pack
Reversible Ratcheting Wrench, SAE							
FRR10*	Carded	5,67	144	⁵ / ₁₆ " 8	1,92	54	6
FRR12*	Carded	6,22	158	³ / ₈ " 10	2,72	77	6
FRR14*	Carded	6,50	165	⁷ / ₁₆ " 11	3,04	86	6
FRR16*	Carded	7,17	182	¹ / ₂ " 13	4,00	113	6
FRR18*	Carded	7,48	190	⁹ / ₁₆ " 14	4,48	127	6
FRR20*	Carded	8,47	215	⁵ / ₈ " 16	5,92	168	6
FRR22*	Carded	9,02	229	¹¹ / ₁₆ " 17	7,20	204	6
FRR24*	Carded	9,92	252	³ / ₄ " 19	8,64	245	6
FRR26*	Carded	10,83	275	¹³ / ₁₆ " 21	11,68	331	6
FRR28*	Carded	11,22	285	⁷ / ₈ " 22	14,24	404	6
FRR30*	Carded	11,65	296	¹⁵ / ₁₆ " 24	16,32	463	6
Ratcheting Wrench, SAE							
FR10*	Carded	5,67	144	⁵ / ₁₆ " 8	1,92	54	6
FR12*	Carded	6,22	158	³ / ₈ " 10	2,72	77	6
FR14*	Carded	6,50	165	⁷ / ₁₆ " 11	3,04	86	6
FR16*	Carded	7,17	182	¹ / ₂ " 13	4,00	113	6
FR18*	Carded	7,48	190	⁹ / ₁₆ " 14	4,48	127	6
FR20*	Carded	8,47	215	⁵ / ₈ " 16	5,92	168	6
FR22*	Carded	9,02	229	¹¹ / ₁₆ " 17	7,20	204	6
FR24*	Carded	9,92	252	³ / ₄ " 19	8,64	245	6
FR26*	Carded	10,83	275	¹³ / ₁₆ " 21	11,68	331	6
FR28*	Carded	11,22	285	⁷ / ₈ " 22	14,24	404	6
FR30*	Carded	11,65	296	¹⁵ / ₁₆ " 24	16,32	463	6

^{*}Discontinued, while quantity lasts



Ratcheting Combination Wrenches-Open Stock

Metric Wrenches

Code No.	Packed	Length mm	Jaw Opening mm	Tool oz	weight g	Shelf Pack
Reversible Ratcheting Wrench, Metric						
FRRM08	Carded	144	8	1,92	54	6
FRRM09	Carded	150	9	2,24	64	6
FRRM10	Carded	158	10	2,72	77	6
FRRM11	Carded	165	11	3,20	91	6
FRRM12	Carded	173	12	3,68	104	6
FRRM13	Carded	182	13	4,00	113	6
FRRM14	Carded	190	14	4,48	127	6
FRRM15	Carded	202	15	5,28	150	6
FRRM16	Carded	215	16	5,76	163	6
FRRM17	Carded	229	17	6,72	191	6
FRRM18	Carded	240	18	8,00	227	6
FRRM19	Carded	252	19	8,64	245	6
FRRM21	Carded	275	21	11,68	331	1
FRRM22	Carded	285	22	14,24	404	1
FRRM24	Carded	296	24	16,32	463	1
Ratcheting Wrench, Metric	0. 1.1	444		1.00	5.4	۰
FRM08	Carded	144	8	1,92	54	6
FRM09	Carded	150	9	2,24	64	6
FRM10	Carded	158	10	2,72	77	6
FRM11	Carded	165	11	3,20	91	6
FRM12	Carded	173	12	3,68	104	6
FRM13	Carded	182	13	4,00	113	6
FRM14	Carded	190	14	4,48	127	6
FRM15	Carded	202	15	5,28	150	6
FRM16	Carded	215	16	5,76	163	6
FRM17	Carded	229	17	6,72	191	6
FRM18*	Carded	240	18	8,00	227	6
FRM19	Carded	252	19	8,64	245	6
FRM21	Carded	275	21	11,68	331	6
FRM22	Carded	285	22	14,24	404	6
FRM24	Carded	296	24	16,32	463	6

^{*} Discontinued, while quantity lasts

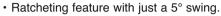


Ratcheting Combination Wrenches-Open Stock

Metric Wrenches

• 72-tooth ratchet mechanism.












Code No.	Packed	Length mm	Jaw Opening mm	Tool oz	weight g	Shelf Pack
Pivot Head Ratcheting Wrench, Metric						
FRPM08	Carded	144	8	1,55	44	6
FRPM09	Carded	150	9	1,92	54	6
FRPM10	Carded	158	10	2,43	69	6
FRPM11	Carded	165	11	2,72	77	6
FRPM12	Carded	173	12	2,95	84	6
FRPM13	Carded	182	13	3,35	95	6
FRPM14	Carded	190	14	3,84	109	6
FRPM15	Carded	202	15	4,25	121	6
FRPM16	Carded	215	16	4,48	127	6
FRPM17	Carded	229	17	5,76	163	6
FRPM18	Carded	240	18	7,58	215	6
FRPM19	Carded	252	19	8,00	227	6



Individual Tool Specifications



Reversible Ratcheting Combination and Ratcheting Combination Wrenches

Individual Tool Specifications - SAE

Individual Tool Specifications - Metric

Wrench Opening Across Flats Inch	Outside Diameter Open Head (A) Inch	Outside Diameter Box (B) Inch	Wrench Head Thickness Open (C) Inch	Wrench Head Thickness Box (D) Inch	Length (E)	Wrench Opening Across Flats mm	Outside Diameter Open Head (A) mm	Outside Diameter Box (B) mm	Wrench Head Thickness Open (C) mm	Wrench Head Thickness Box (D) mm	Length (E) mm
^{5/} 16	0,669	0,709	0,185	0,291	5,669	8	17,0	18,0	4,7	7,4	144
						9	18,8	19,5	5,3	7,4	150
3/8	0,854	0,827	0,224	0,331	6,220	10	21,7	21,0	5,7	8,4	158
⁷ /16	0,906	0,866	0,240	0,331	6,496	11	23,0	22,0	6,1	8,4	165
						12	25,2	23,5	6,4	8,4	173
1/2	1,043	0,984	0,260	0,331	7,165	13	26,5	25,0	6,6	8,4	182
^{9/} 16	1,161	1,043	0,287	0,331	7,480	14	29,5	26,5	7,3	8,4	190
						15	31,3	28,0	7,5	8,4	202
5/8	1,315	1,142	0,303	0,394	8,465	16	33,4	29,0	7,7	10,0	215
11/16	1,429	1,201	0,311	0,394	9,016	17	36,3	30,5	7,9	10,0	229
						18	38,0	32,0	8,4	11,5	240
3/4	1,535	1,339	0,343	0,453	9,921	19	39,0	34,0	8,7	11,5	252
13/ ₁₆	1,713	1,496	0,374	0,492	10,827	21	43,5	38,0	9,5	12,5	275
7 _{/8}	1,831	1,614	0,394	0,531	11,220	22	46,5	41,0	10,0	13,5	285
¹⁵ / ₁₆	1,909	1,772	0,433	0,531	11,654	24	48,5	45,0	11,0	13,5	296



Crescent® Adjustable Wrenches

World famous Crescent® adjustable wrench. These wrenches are made of fine alloy steel to give extra strength and wear. Used by professional mechanics, industrial tradesmen and home mechanics. Dimensions are proportioned for greatest strength with minimum weight. A tension spring under knurl helps prevent jaw opening from changing adjustment. An open handle design permits easier knurl adjustment. Handle made of forged alloy steel and heat treated for toughness and durability. Chrome or black phosphate finishes are available as indicated.

Chrome Finish

- · World famous Crescent® brand
- · For professional, industrial or home use.
- Wide capacity jaw (sizes 6-12) allows each tool to work with more fastener sizes.
- Wider handle (sizes 6–12) provides more comfort and less stress to the hand.
- · Tension spring stabilizes jaw and knurl adjusts easily.
- · Alloy steel and heat treated.
- · Proportioned dimensions for greatest strength and minimum weight.
- · Chrome plated finish resists rust and corrosion.
- · Polished head and regular, satin finished handle.



Code		Ler	ngth	<u>-</u> -	•	Tool v	Shelf	
No.	Packed	Inch	mm	Inch	mm	0Z	g	Pack
AC14*	Boxed	4	100	1/2	13	2,16	61	6
AC16	Boxed	6	150	¹⁵ /16	24	5,00	142	6
AC18	Boxed	8	200	1 ¹ / ₈	29	9,01	255	6
AC110	Boxed	10	250	1 ⁵ / ₁₆	33	16,06	455	6
AC112	Boxed	12	300	1 ¹ / ₂	38	25,97	736	6

^{*} Discontinued, while quantity lasts

Cushion Grip, Chrome Finish

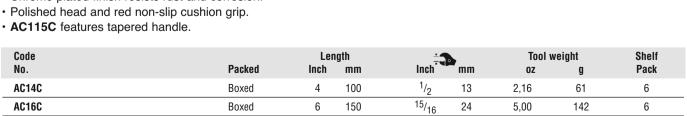
- · World famous Crescent® brand
- · For professional, industrial or home use.
- Wide capacity jaw (sizes 6–12) allows each tool to work with more fastener sizes.
- Wider handle (sizes 6–12) provides more comfort and less stress to the hand.
- Tension spring stabilizes jaw and knurl adjusts easily.
- · Alloy steel and heat treated.

AC18C

AC110C

AC112C

- · Proportioned dimensions for greatest strength and minimum weight.
- · Chrome plated finish resists rust and corrosion.



200

250

300

8

10

12

Boxed

Boxed

Boxed

 $1^{1}/_{8}$

 $1^{5}/_{16}$

 $1^{1}/_{2}$

29

33

38

9,01

16.06

25,97

255

455

736

6

6

6





Black Phosphate Finish



- · World famous Crescent® brand
- · For professional, industrial or home use.
- Wide capacity jaw (sizes 6–12) allows each tool to work with more fastener sizes.
- Wider handle (sizes 6–12) provides more comfort and less stress to the hand.
- · Tension spring stabilizes jaw and knurl adjusts easily.
- · Alloy steel and heat treated.
- Proportioned dimensions for greatest strength and minimum weight.
- · Black phosphate finish resists corrosion.
- · Polished head and regular handle, non-slip grip.

Code	Ler	igth	<u> </u>	•	Tool we	Tool weight		
No.	Packed	Inch	mm	Inch	mm	0Z	g	Pack
AT16V	Carded	6	150	¹⁵ / ₁₆	24	5,00	142	6
AT18V	Carded	8	200	1 ¹ / ₈	29	9,01	255	6
AT110V	Carded	10	250	1 ⁵ / ₁₆	33	16,06	455	6
AT112V*	Carded	12	300	1 ¹ / ₂	38	25,97	736	3

^{*} Discontinued, while quantity lasts

Tapered Handle, Black Phosphate Finish



- · World famous Crescent® brand
- · For professional, industrial or home use.
- · Tension spring stabilizes jaw and knurl adjusts easily.
- · Alloy steel and heat treated.
- Proportioned dimensions for greatest strength and minimum weight.
- · Black phosphate finish resists corrosion.
- Tapered handle for better two-handed grip and less weight.

	ode			Length ‡				Shelf
No.	Packed	Inch	mm	Inch	mm	0Z	g	Pack
AT115	Boxed	15	380	1 ¹¹ / ₁₆	43	52,32	1483	1
AT118	Boxed	18	460	2 ¹ / ₁₆	52	81,44	2309	1

Rapid Slide™



- Slide control in handle for fast, easy, and accurate jaw adjustment.
- · Laser-etched SAE/metric markings on head.
- · Wide handle for strength, comfort, and power.
- · Internal debris shield protects slide mechanism.

Code		Ler	Length <u></u>			Tool weight		Shelf
No.	Packed	Inch	mm	Inch	mm	0Z	g	Pack
AC6NKWMP	Carded	6	150	15/16	24	10,40	294	6
AC8NKWMP	Carded	8	200	1	25	15,10	468	6
AC10NKWMP	Carded	10	250	1,2	30	28,00	794	6



R² Rapid Rench™

- · Adjustable Ratchet Socket Wrench
- · Fits hundereds of fasteners.
- · Replace 38 most popular socket sizes.
- · For SAE and metric
- \bullet Jaw capacity $^{1}/_{4}"$ to $^{7}/_{8}"$ / 6.35 mm to 22.2 mm
- · Tighten or loosen with the flip of a switch.
- · Dial adjusts jaw to exact size of fastener.
- · Rubberized comfort grip for extra power.
- · 2nd generation



Code		Length	-	Tool weight	Shelf
No.	Packed	Inch mm	Inch mm	g	Pack
FR28SEU	Carded	8 200	1 22	537	4

Ratchet Handles

- · Solid version made of Chrome-Vanadium steel
- · Ratchet mechanism with 72 teeth
- Spring loaded square drive
- · Quick release button
- · Left-right-switch
- · Non-slip, ergonomic co-molded grip



Code No.	Packed	Drive	Length mm	Tool weight g	Shelf Pack
CRH14EU	Carded	1/4"	155	142	6
CRH38EU	Carded	3/8"	220	337	6
CRH12EU	Carded	1/2"	270	616	6

Straight Jaws

- · Made from finest quality tool steel.
- Designed to grip all shapes like rods, pipes and cable connections.
- Precision-milled ribs assure smooth, positive interlock between two halves with no chance of halves separating or jumping out of grooves.
- · Straight jaws and self-locking jaw adjustment.
- · Forged, hardened and tempered.
- · Red non-slip cushion handle grips.




Code		Len	gth	3	1	No. of jaw	Tool weight		Shelf
No.	Packed	Inch	mm	Inch	mm	positions	0Z	g	Pack
R27CV	Carded	7	178	1 ¹ / ₈	28	6	7,04	200	6
R210CV	Carded	10	250	1 ¹ / ₂	38	6	15,04	426	6
R212CV	Carded	12	300	2 ¹ / ₂	64	8	25,18	714	6
R216CV	Carded	16	400	4 1/4	108	10	44,26	1372	3
HL120P	Carded	20	500	5 ¹ / ₂	138	12	60,80	1724	2

Crescent®


Curved Jaws

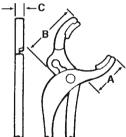
- · Made from finest quality tool steel.
- Designed to grip all shapes like rods, pipes and cable connections.
- Precision-milled ribs assure smooth, positive interlock between two and with no chance of halves separating or jumping out of grooves.
- · Curved jaws and self-locking jaw adjustment.
- · Forged, hardened and tempered.
- Red non-slip cushion handle grips and long handles give powerful leverage.



Code		Len	3 :		No. of jaw	Tool w	Shelf		
No.	Packed	Inch	mm	Inch	mm	positions	0Z	g	Pack
R410CV	Carded	10	250	1 1/2	38	6	13,92	395	6

A-N Connector Pliers



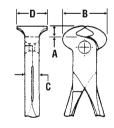


- Fits A-N electrical connectors sizes from 0,75 to 2,5"
- Perfect to work on screw fittings of plastic pipes, valves and accessories
- · Three adjustment positions
- · Replacement insert available
- 52910KITN consists of: 2 pins, 2 pads

Code		Len	igth	Α		В		C	Pacl	wt.	Shelf
No.	Packed	Inch	mm	Inch	mm	Inch m	m Inch	mm	lb	g	Pack
52910N	Boxed	10	250	1 ³⁹ / ₆₄	33	2 ¹⁷ / ₃₂ 6	5 3/8	10	10,56	299	1
52910KITN	Boxed	_	-	-	-			_	2	57	1

End Cutting Nippers





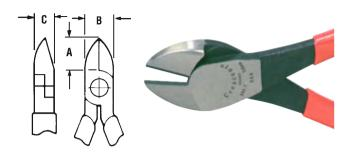
- Top quality end cutting tool.
- Precision manufactured from forged alloy tool steel.
- Handles with carefully designed leverage ratio to blades for easier cutting.
- · Carefully designed throat clearance and rivet size.
- Electronically induction hardened, carefully designed, angled cutting edges and blade sizes.
- Plain handles or red non-slip cushion handle grips (suffix "C").

Code		Length	Α	В	C	D	Tool weight	Shelf
No.	Packed	Inch mm	Inch mm	Inch mm	Inch mm	Inch mm	oz g	Pack
727VN	Carded	7 ¹ / ₄ 184	³ / ₈ 10	1 ³ / ₄ 44	¹⁷ / ₃₂ 13	¹³ / ₁₆ 30	12,00 340	6
727CVN	Carded	7 ¹ / ₄ 184	³ / ₈ 10	1 ³ / ₄ 44	¹⁷ / ₃₂ 13	¹³ / ₁₆ 30	12,00 340	6
728VN	Carded	8 ¹ / ₄ 210	³ / ₈ 10	1 ³ / ₄ 44	¹⁷ / ₃₂ 13	¹³ / ₁₆ 30	16,00 454	6
728CVN	Carded	8 ¹ / ₄ 210	³ / ₈ 10	1 ³ / ₄ 44	¹⁷ / ₃₂ 13	¹³ / ₁₆ 30	16,00 454	6
729CVN	Carded	9 ¹ / ₄ 235	¹³ / ₃₂ 11	1 ⁷ / ₈ 46	¹⁹ / ₃₂ 15	¹¹ / ₄ 32	16,96 481	6



Heavy-Duty Diagonal Cutting

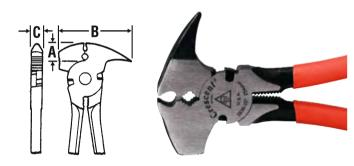
- · Designed for heavy-duty wire cutting.
- Electronically induction hardened and hand-honed, longlasting cutting edges.
- Made of forged alloy tool steel and individually tested for strength and cutting ability.
- · Polished head
- · Plain handles or red non-slip cushion handle grips (suffix "C").



Code		Length		I	Α		В		C		Tool weight	
No.	Packed	Inch	mm	Inch	mm	Inch	mm	Inch	mm	0Z	g	Pack
5427N	Boxed	7	175	25/ ₃₂	20	1 ⁷ / ₃₂	31	15/ ₃₂	12	8,96	254	6
5427CVN	Carded	7	175	²⁵ / ₃₂	20	1 ⁷ / ₃₂	31	15/32	12	8,96	254	6

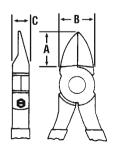
Heavy-Duty Fence Tool Pliers

- 2 staple grips in nose.
- Corrugated hammer head with heavy prong to easily reach and pull rusty staples.
- Special opening in head allows both wire and staple to be gripped.
- 2 electronically induction hardened durable wire cutters.
- · Made of forged alloy tool steel.
- Polished head
- · Plain handles or red non-slip cushion handle grips (suffix "C").



Code		Length		Α		В		C		Tool weight	
No.	Packed	Inch mn	Inch	mm	Inch	mm	Inch	mm	0Z	g	Pack
T193610VN	Carded	10 ⁷ / ₁₆ 265	1 ¹ / ₁₆	27	3 ⁵ / ₈	91	19/32	15	24,96	708	6
193610CVSMN	Carded	10 ⁷ / ₁₆ 265	1 ¹ / ₁₆	27	3 ⁵ / ₈	91	19 _{/32}	15	27,04	767	6

- · Heavy-duty diagonal cutter
- · Flush ground back for close cutting.
- · Adjustable stops prolong cutting edge life.
- · Handle coil springs reduce user fatigue.
- · Plastic cutting only






Code		Length		А	Α		В		C		Pack Wt.	
No.	Packed	Inch	mm	Inch	mm	Inch	mm	Inch	mm	lb	g	Pack
M56RPN	Boxed	6	150	²⁷ / ₃₂	21	²³ / ₃₂	18	13/32	10	0,38	172	1
M57RPN	Boxed	7	175	1 ³ / ₃₂	27	²⁹ / ₃₂	23	³¹ / ₆₄	12	0,56	254	1



Interchangeable Bit Screwdrivers

- The new 7-in-1-Screwdriver SDMB7CDP from Crescent®.
- Ergonomic non-slip handle for improved control.
- S2 Steel bits for improved lifetime.
- · Consists of:

Slotted screwdriver 1 x 7 mm and Phillips PH2 ($^5/_{16}$ " shank) Slotted screwdriver 1 x 5 mm und Phillips PH1 ($^1/_4$ " shank) Nutdriver: 6 mm / $^1/_4$ ", 8 mm / $^5/_{16}$ ", 11 mm / $^7/_{16}$ "



Code No.	Shelf Pack
SDMB7CDP	12 pcs. in counter top display



Diagonal Compound Action Pliers

- Compound leverage design that increases cutting power by 50%.
- · Chrome vanadium steel for increased durability.
- · Co-molded grips for added comfort and superior control.
- Heat treated joint rivet for smooth and consistent operation.
- · Induction hardened edges for long cutting life.
- · Self opening
- · Lighter than standard pliers, reduces fatigue.



Code		Length A		1	В				Tool weight		Shelf
No.	Packed	mm	Inch	mm	Inch	mm	Inch	mm	0Z	g	Pack
PS5429C	Carded	200	1	25	31/32	24	13/32	10	9	249	3

Long Nose Compound Action Pliers

- Compound leverage design that increases cutting power by 50%.
- · Chrome vanadium steel for increased durability.
- Co-molded grips for added comfort and superior control.
- · Heat treated joint rivet for smooth and consistent operation.
- · Induction hardened edges for long cutting life.
- · Self opening
- · Lighter than standard pliers, reduces fatigue.



Code	Code Length		Α	Α		В		C		D		E		Tool weight	
No.	Packed	mm	Inch	mm	Inch	mm	Inch	mm	Inch	mm	Inch	mm	0Z	g	Pack
PS6549C	Carded	225	2 1/8	54	1	25	⁷ /16	11	5/8	16	1/8	3,2	10	272	3

Linesman Compound Action Pliers

- Compound leverage design that increases cutting power by 50%.
- · Chrome vanadium steel for increased durability.
- Co-molded grips for added comfort and superior control.
- Heat treated joint rivet for smooth and consistent operation.
- Induction hardened edges for long cutting life.
- · Self opening
- · Lighter than standard pliers, reduces fatigue.



Code	e Length A			B C			C	[)	Tool weight		Shelf	
No.	Packed	mm	Inch	mm	Inch	mm	Inch	mm	Inch	mm	0Z	g	Pack
PS20509C	Carded	210	1 ¹ / ₈	29	1	25	⁷ /16	11	⁹ /16	14	10	272	3



Locking Pliers

Crescent® locking pliers are manufactured in a high-level procedure, which guarantees an improved durability and a long term performance. The production takes place after the strict ASME Standards B107.24 and B107.36, which cover the applicability, product description, strength and maximum capacity of the jaw openings. Despite the enormous jaw pressure it is possible for the Crescent® Grip pliers to be used in difficult accessible and limited working environments by the means of the special formed jaw. Long nose, curved, and straight jaw pliers feature are just as characteristic for Crescent® locking pliers, as the patented tooth pattern for an optimal grip. Every style has a tough nickel-plated finish for maximum resistance to rust and corrosion.

	Code No.	Description	Packed	Max.Jaw opening Inch / mm	Tool weight g	Shelf Pack
0 tours	C7SV	7" Straight Jaw Locking Pliers	Carded	1 ⁵ / ₈ / 42	408	3
	C10SV	10" Straight Jaw Locking Pliers	Carded	1 ⁷ / ₈ / 48	590	3
	C5CV	5" Curved Jaw Locking Pliers with Wire Cutter	Carded	1 ¹ / ₄ / 32	190	3
	C7CV	7" Curved Jaw Locking Pliers with Wire Cutter	Carded	1 ⁵ / ₈ / 42	385	3
	C10CV	10" Curved Jaw Locking Pliers with Wire Cutter	Carded	1 ⁷ / ₈ / 48	540	3
	C6NV	6" Long Nose Locking Pliers with Wire Cutter	Carded	2 ⁷ / ₈ / 73	204	3
Common Co	C9NV	9" Long Nose Locking Pliers with Wire Cutter	Carded	2 ⁷ / ₈ / 73	417	3
	C6CCV	6" Locking "C" Clamp with Regular Tips	Carded	2 / 51	250	3
	C6CCSV	6" Locking "C" Clamp with Swivel Tips	Carded	2 ¹ / ₈ / 54	281	3



Locking Pliers

Code No.	Description	Packed	Max.Jaw opening Inch / mm	Tool weight g	Shelf Pack	
						0
C11CCV	11" Locking "C" Clamp with Regular Tips	Carded	4 / 102	789	1	600
C11CCSV	11" Locking "C" Clamp with Swivel Tips	Carded	3 ⁷ / ₈ / 99	844	1	0
			- 70 3			
0000011	Oll Landing Chart Matel Oleman	0	43/ /45	F00	0	6000
C8SMV	8" Locking Sheet Metal Clamp	Carded	1 ³ / ₄ / 45	503	3	60
			4			0000
C9W	9" Locking Welder's Clamp	Boxed	2 ¹ / ₈ / 54	612	1	
						0
C20CH	9" Locking Chain Clamp with 18" Chain	Boxed		735	11	61/100
						400
CLP5SET	5-Piece Locking Pliers Set	Carded	1796	3		_
	5" Curved Jaw Locking Pliers with Wire Cut	ter				Crescent'
	7" Curved Jaw Locking Pliers with Wire Cut					A 6 1
	10" Curved Jaw Locking Pliers with Wire Cu					企业的
	6" Long Nose Locking Pliers with Wire Cutto					Vá vá vá Vá Vá
	9" Long Nose Locking Pliers with Wire Cutto	er				
CI DOCET	2 Dioca Looking Dioca Cat	Cordod	000	0		Country to
CLP2SET	2-Piece Locking Pliers Set 7" Curved Jaw Locking Pliers with Wire Cut	Carded ter	939	3		0.54
	10" Curved Jaw Locking Pliers with Wire Cu					MAN AND AND AND AND AND AND AND AND AND A
	<u> </u>					- A
01 000570	O Piece Ouskies Oak Leeling Piles Co.	01-1	4000	0		
CLP3SETC		Carded	1202	3		Course Secure
	5" Cushion Grip Curved Jaw Locking Pliers					Created and account
	7" Cushion Grip Curved Jaw Locking Pliers					-0-8
	10" Cushion Grip Curved Jaw Locking Pliers	with wife C	นแซไ			THE WILLIAM



Multi Tool 14-in-1



- · Stainless steel Multi Tool with pouch.
- · Compact design, closed only 10 cm length.
- · All blades can be used in closed condition.
- Ergonomic, solid, red anodized handles.
- · Coloured display, containing 12 pcs.
- 14 tools in 1
 - Regular pliers
 - Needle nose pliers
 - Wire cutter
 - Large slotted screwdriver
 - Medium slotted screwdriver
 - Small slotted screwdriver
 - Phillips[®] screwdriver PH1
 - Single cut file
 - Double cut file
- Bottle opener
- Can opener
- Saw
- Knife
- Serrated knife

Code		Tool weight	Shelf
No.	Description	g	Pack
CMT14EU	Multi Tool 14 in 1	241	12



$\frac{1}{4}$ " + $\frac{1}{2}$ " Tool Set with 110 Tools

- The Set includes 110 pieces in high-quality Chrome-Vanadium (except pliers).
 All pieces are fixed in a handy plastic case.
- · Sockets matte chromed
- Pliers chrome / nickel, mirror finish, with co-molded handles.



Code No.		Description	Tool weight in g	Shelf Pack
CTK110EU		$^{1}/_{4}$ " + $^{1}/_{2}$ " Tool Set, 110 Pieces	8320	3
		Content:		
	1	¹ / ₂ " Quick Release Ratcheting Drive, 72-toot	h, with cushion grip, CrV	
	1	¹ / ₂ " Extension 125 mm, CrV		
	1	¹ / ₂ " Universal Joint, CrV		
	15	¹ / ₂ " Sockets 10, 11, 12, 13, 14, 15, 17, 18,	19, 20, 21, 22, 23, 24, 27 mm, CrV, 6 pt	
	1	¹ / ₂ " Sliding T-Handle / Extension 250 mm, C	rV	
	1	¹ / ₂ " Spark Plug Socket 16 mm, CrV		
	1	¹ / ₂ " Spark Plug Socket 21 mm, CrV		
	1	1/4" Quick Release Ratcheting Drive, 72-toot	h, with cushion grip, CrV	
	2	$^{1}/_{4}$ " Extension 50 mm and 100 mm, CrV		
	1	¹ / ₄ " Universal Joint, CrV		
	1	¹ / ₄ " Flexible Extension 150 mm, CrV		
	11	¹ / ₄ " Sockets 4, 5, 6, 7, 8, 9, 10, 11, 12, 13,	14 mm, CrV, 6 pt	
	11	Combination Wrenches 8, 9, 10, 11, 12, 13,	14, 15, 17, 18, 19 mm, CrV	
	2	Screwdriver, Slotted 6,5 x 100 mm and 5,5 x	x 75 mm	
	2	Screwdriver, Phillips® No. 1 x 75 mm and No.	o. 2 x 100 mm	
	1	Magnetic Bit Driver, 125 mm, CrV, with left-/	right-Drive	
	40	Screwdriver Bits 1/4", 25 mm long		
	4	Bit Holders		
	8	Hex Keys 1,5 / 2 / 2,5 / 3 / 4 / 5 / 5,5 / 6 mn	1	
	1	Hex Key Holder		
	1	Long Nose Plier w/Spring 8" / 200 mm, CrNi	, with co-molded handles	
	1	Diagonal Cutting Plier w/Spring 6" / 150 mm	, CrNi, with co-molded handles	
	1	Tongue & Groove Plier 10"/250 mm, CrNi, v	vith co-molded handles	
	1	Case with blister inlay and 4c coloured displ	ay box	



$\frac{3}{8}$ " + $\frac{1}{4}$ " Tool Set with 88 Tools



- The Set includes 88 pieces in high Chrome-Vanadium and Flank-Drive-Quality.
 All pieces are fixed in a handy plastic case with carrying handle.
- Sockets in Chrome-Vanadium-Quality and Flank-Drive.
- Pliers with co-molded handle, Chrome-Nickel-Steel-Quality.

Code No.		Description	Tool weight in g	Shelf Pack
CTK88EU		$^{3}/_{8}$ " + $^{1}/_{4}$ " Tool Set, 88 Pieces	5400	3
		Contents:		
	1	³ / ₈ " Quick Release Ratcheting Drive, 72-too	th, with ergonomic cushion grip, CrV	
	1	³ / ₈ " Extension, 75 mm, CrV		
	1	³ / ₈ " Extension, 150 mm, CrV		
	1	³ / ₈ " Universal Joint, CrV		
	1	³ / ₈ " Sliding T-Handle, 200 mm, CrV		
	16	$^{3}/_{8}$ " Sockets 6, 7, 8, 9, 10, 11, 12, 13, 14, 1	5, 16, 17, 18, 19, 20, 21 mm, CrV	
	1	³ / ₈ " Spark Plug Sockets, 16 mm with rubbe	r lining, CrV	
	1	³ / ₈ " Spark Plug Sockets, 18 mm with rubbe	r lining, CrV	
	1	¹ / ₄ " Spinner Handle, 175 mm, CrV		
	1	¹ / ₄ " Flexible Extension Bar, 150 mm, CrV		
	7	$^{1}/_{4}$ " Sockets 4 / 4,5 / 5 / 5,5 / 6 / 7 / 8 mm,	CrV	
	1	Socket Converter, ¹ / ₂ " to ³ / ₈ ", CrV		
	1	Socket Converter, $^{3}/_{8}$ " to $^{1}/_{4}$ ", CrV		
	1	Adapter, $^{3}/_{8}$ " to $^{1}/_{4}$ ", CrV		
	1	Magnetic Bit Driver, 125 mm, CrV		
	1	Magnetic Bit Driver, 50 mm, CrV		
	8	Hex Key 1,5 / 2 / 2,5 / 3 / 4 / 5 / 5,5 / 6 mm	with Holder	
	40	Bit Sockets ¹ / ₄ ", 25 mm (PZ, PH, Slotted, S	quare, Tri Wing, Hex, Torx TR, 2 Adapter)	
	1	Tongue and Groove Plier, 250 mm, with co-	molded handle, CrNi	
	1	Diagonal Side Cutter, 150 mm, with co-mole	ded handle, CrNi	
	1	Combination Plier, 175 mm, with co-molded	l handle, CrNi	
	1	Case with blister inlay and 4c coloured disp	lay box	



1/4" Tool Set with 45 Tools

- The Set includes 45 pieces in high-quality Chrome-Vanadium and SuperLock (except bits and Hex Keys).
- All pieces are fixed in a handy plastic case.
- Sockets, matte, in Chrome-Vanadium and SuperLock-Quality.



Code No.		Description	Tool weight in g	Shelf Pack		
CTK45EU		1/4" Tool Set, 45 Pieces	1300	5		
		Contents:				
	1	1/4" Quick Release Ratcheting Drive, 72	2-tooth, with ergonomic cushion grip, CrV			
	2	¹ / ₄ " Extension 50 mm und 100 mm, C	V			
	1	¹ / ₄ " Universal Joint, CrV				
	1	¹ / ₄ " Flexible Extension Shaft 150 mm,	CrV			
	13	¹ / ₄ " SuperLock Sockets: 4 / 4,5 / 5 / 5,	1/4" SuperLock Sockets: 4 / 4,5 / 5 / 5,5 / 6 / 7 / 8 / 9 / 10 / 11 / 12 / 13 / 14 mm, CrV			
	2	1/4" Phillips® Bit Sockets: No. 1 & No.	2			
	2	1/4" Pozidriv® Bit Sockets: No. 1 & No.	2			
	3	¹ / ₄ " Slotted Bit Sockets: 4, 5, 7 mm				
	4	¹ / ₄ " Hex Bits Sockets: 3, 4, 5, 6 mm				
	6	1/4" Torx® Bit Sockets: T8, T10, T15, T	20, T25, T30			
	8	Hex Key: 1,5 / 2 / 2,5 / 3 / 4 / 5 / 5,5 /	6 mm with Holder			
	1	¹ / ₄ " Spinner Handle				
	1	¹ / ₄ " Sliding T-Handle				
-	1	Case with 4c coloured sleeve		-		



1/2" Tool Set with 25 Tools



- The Set includes 25 pieces in high-quality Chrome-Vanadium and SuperLock.
 All pieces are fixed in a handy plastic case with carrying handle.
- Sockets, matte, in Chrome-Vanadium and SuperLock-Quality.

Code No.		Description	Tool weight in g	Shelf Pack		
CTK25EU		¹ / ₂ " Tool Set, 25 Pieces	3900	5		
		Content:				
	1	1 ¹ / ₂ " Quick Release Ratcheting Drive, 72-tooth, with ergonomic cushion grip, CrV				
	2	2. 1/2" Extension 125 mm and 250 mm, CrV				
	1	1 ¹ / ₂ " Universal Joint, CrV				
	2	1/2" Spark Plug Sockets: 16 mm und	21 mm with rubber lining, CrV			
	18	¹ / ₂ " SuperLock Sockets: 10, 11, 12, 1	3, 14, 15, 16, 17, 18, 19, 20, 21, 22, 23, 24, 27, 30, 32	mm, CrV		
	1	¹ / ₂ " Sliding T-Handle, CrV				
	1	Case with 4c coloured sleeve				

Code No.




Shelf Pack

Tool Set with 100 Tools

- · Professional Home Owner Set with 100 tools.
- Especially designed for home and professional applications.
- All components are fixed in a handy plastic case with carrying handle.
- Difference CTK100EU vs. CTK100UK:
- EU = Hammer 300g, UK = Claw Hammer 8oz
- EU = Measuring Tape 5m, UK = Measuring Tape 5m/16"

Description



Tool weight in g

		Doodription	iooi noight in g	Onon i don
CTK100EU		Tool Set, 100 Pieces	8250	3
CTK100UK		Tool Set, 100 Pieces	8250	3
		Content:		
	1	Crescent® R2 Rapid Wrench - FR28SV	VEU, Adjustable Ratchet Socket Wrench, SAE & metric	
	1	Wiss® folding knife WKFQ4R with one	standard blade	
	10	Blades standard for Wiss® WKFQ4R in	dispenser	
	1	Lufkin® measuring tape L505CM 5 m,	19 mm wide (UK: L516CME)	
	8	Combination wrench 8, 9, 10, 11, 12,	13, 14, 15 mm, CrV	
	1	Magnetic bit driver for 1/4" Bits, with	forward / reverse and lock function	
	1	Magnetic bit holder, 1/4"		
	40	Driver bits with Bit Holder, 25 mm lon	g, 1/4"	
	2	Screwdriver Phillips®, PH1 x 100 mm	and PH2 x 150 mm, 2-Component Handle	
	2	Screwdriver Pozidriv, PZ1 x 80 mm ar	d PZ2 x 100 mm, 2-Component Handle	
	2	Screwdriver slotted, 4 x 100 mm and	3 x 150 mm, 2-Component Handle	
	1	Screwdriver Precision slotted, 2,0 mm	, blade length 75 mm, 2-Component Handle	
	1	Screwdriver Precision slotted, 4,0 mm	, blade length 75 mm, 2-Component Handle	
	1	Screwdriver Precision Phillips®, PH00	blade length 75 mm, 2-Component Handle	
	1	Screwdriver Precision Phillips®, PH0,	plade length 75 mm, 2-Component Handle	
	1	Circuit tester 110-250V, TÜV/GS appro	ved	
	8	Hex keys with Ball End and holder - 1,	5, 2, 2,5, 3, 4, 5, 5,5, 6 mm	
	1	Carpenter`s try and mitre square, Alur	ninium, 300 mm	
	1	Tongue & groove plier, 250 mm, 2-Co	mponent Handle, CrV	
	1	Combination plier, 180 mm, 2-Compo	nent Handle, CrNi	
	1	Long nose plier, 160 mm, 2-Compone	nt Handle , CrNi	
	1	Diagonal cutting plier, 150 mm, 2-Con	nponent Handle, CrNi	
	1	Lufkin® SPIRIT LEVEL with 2 Vials, Al	uminium, 400 x 50 mm	
	1	Hammer (EU version) 300 gr., TÜV/GS	approved (UK: Claw Hammer 8oz.)	
	1	Mini hacksaw with blade 150 mm		
	5	Replacement blades for mini hacksaw,	24 teeth per inch	
	1	Weller® Battery soldering iron BP645,	6W, 4,5V	
	3	Batteries for Weller® Battery soldering	iron BP645, Typ: AA LR6 1,5V	
	1	Tip tool for Weller® Battery soldering i	ron BP645	



Tools Set with 120 Tools



- Professional Tool Set with 120 tools.
- Perfect for the daily work for home and professional applications.
- All components are fixed in a handy plastic case with carrying handle.

Code No.		Description	Tool weight in g	Shelf Pack
CTK120EU		Tool Set, 120 Pieces	8200	3
		Content:		
	1	1/2" 72 Tooth quick release drive - CrV	with co-molded handle	
	1	1/2" Drive extension 125 mm - CrV		
	1	1/2" Drive universal joint - CrV		
	11	1/2" Drive 10, 11, 12, 13, 14, 15, 17, 1	9, 21, 24, 27 mm socket - 6 pt - CrV	
	1	1/2" Drive sliding T-Handle, 10" Long -	CrV	
	3	1/2" Drive 16, 19, 21 mm SPARK PLUC	SOCKET - CrV	
	1	Reduction 3/8" female to 1/4" male		
	1	Reduction 1/2" female to 3/8" male		
	1	Bit Adapter 1/4" square female to 1/4"	hexagonal female	
	1	1/4" 72 Tooth quick release drive - CrV	with co-molded handle	
	1	1/4" Drive 50 mm extension - CrV		
	1	1/4" Drive universal joint - CrV		
	1	1/4" Drive 6" flexible extension bar - Cr	V	
	9	1/4" Drive 5, 6, 7, 8, 9, 10, 11, 12, 13 r	nm socket - 6 pt - CrV	
	11	Combination wrench 8, 9, 10, 11, 12, 1	3, 14, 15, 17, 19, 21 mm - CrV	
	2	Screwdriver Slotted, 6,5 x 100 mm and	5,5 x 75 mm	
	1	Screwdriver Phillips® PH2x100 mm and	I PH1x75 mm	
	1	1/4" Magnetic bit driver, with forward/r	everse and lock function	
	40	Driver bits with holders, 25 mm, 1/4"		
	8	Hex key sets with holder - 1,5, 2, 2,5, 3	, 4, 5, 5,5, 6 mm	
	1	Flexible Magnetic Pick up Tool 500 mm	, 1 kg lift	
	1	Teleskop Shaft Inspection Mirror, Lengl	nt: 290~450 mm, Diameter 52 mm	
	1	Precision Screwdriver: Slot Size 2,0 mr	n, blade length 75 mm, 2-Component Handle	
	1	Precision Screwdriver: Slot Size 4,0 mr	n, blade length 75 mm, 2-Component Handle	
	1	Precision Screwdriver: Phillips® Size Pl	100, blade length 75 mm, 2-Component Handle	
	1	Precision Screwdriver: Phillips® Size Pl	10, blade length 75 mm, 2-Component Handle	
	1	Magnetic Bit Holder 1/4" male to 1/4" f	emale	
	1	Lufkin® Measuring Tape 5 m - type L50	5CM, Width: 19 mm	
	1	· · · · · · · · · · · · · · · · · · ·	EU - Adjustable Ratchet Socket Wrench, SAE & metr	ic
	1	Wiss® Folding Knife WKFQ4R with 1 st		
	10	Standard Blades in dispenser for Wiss®		
	1	Tweezer, 115 mm		
	1	Vernier Caliper 0-150 mm		



Tool Box with 61 Tools

• Professional Tool Box with 61 tools.

• For mechanical works – for home an professional applications

 All components are fixed in a robust, red metal box with carrying handle.



Code No.		Description	Tool weight in g	Shelf Pack		
CTB61EU		Metal Tool Box, 61 pieces	13100	3		
		Content:				
	1	Ratchet Handle, 1/2" Drive, 72 Teeth, Co	-molded Grip, CrV			
	19 Sockets, 1/2" Drive, 6pt Flank Drive: 8, 9, 10, 11, 12, 13, 14, 15, 16, 17, 18, 19, 21, 22, 24, 26, 27, 30, 32 mm, CrV					
	3	Extension Bars, 1/2" Drive: 75, 125, 250	mm, CrV			
	1	1 Sliding T-Bar, 1/2" Drive, 250 mm, CrV				
	17	Combination Wrenches: 6, 7, 8, 9, 10, 1	1, 12, 13, 14, 15, 16, 17, 18,19, 20, 21, 22 mm, CrV			
	10	Screwdrivers, Co-molded Handle,				
		CrV: Slotted 3x100, 4x125, 6x38, 6x150,	6x200, 8x175 mm			
		Phillips®: PH1x80, PH2x38, PH2x100, Pl	H3x150 mm			
	8	Hex Keys: 1.5, 2, 2.5, 3, 4, 5, 5.5, 6, mm	with Holder			
	1	Tongue & Groove Pliers, Curved Jaws, 2	50 mm, CrV			
	1	Locking Pliers, Curved Jaws, 250 mm, C	r-Mo			



1/4" Tool Set with 42 Tools



- 1/4" Ratchet screwdriver bit and socket set with 42 tools for daily use.
- Ratchet screwdriver with telescopic shaft (max.130mm), magnetic bit holder and co-molded handle for maximum comfort and ergonomic working.
- · Socket Chrome-Vanadium with "SuperLock" design.
- All components are fixed in a handy plastic case.

Code No.		Description	Tool weight in g	Shelf Pack
CTK42EU		Ratchet Screwdriver, Bit + Socket Set, 1/4", 42 pc	924	6
		Content:		
	1	Quick changeable, ratchet screwdriver with telescopic	shaft	
	1	Flexible extension bar, 1/4" x 150 mm - CrV		
	9	Sockets 1/4": 5, 6, 7, 8, 9, 10, 11, 12, 13 mm		
	1	Socket adapter 1/4" x 25 mm		
	30	Bits 1/4" x 25 mm		
	8	Torx®: T9, T10, T15, T20, T25, T27, T30, T40		
	6	Phillips®: PH1(2), PH2(2), PH3(2)		
	6	Pozidriv: PZ1(2), PZ2(2), PZ3(2)		
	4	Slotted: 3, 4, 5, 6 mm		
-	6	Hex: 2, 2, 5, 3, 4, 5, 6 mm		



1/4" Tool Set with 47 Tools

- 1/4" Bit and socket set with reversable, ratchet handle with flexible head, 47 tools.
- · Socket Chrome-Vanadium with "SuperLock" design.
- · For many applications
- All components are fixed in a handy plastic case.



Code No.		Description	Tool weight in g	Shelf Pack
CTK47EU		Bit + Socket Set with Ratchet handle, 1/4", 47 pc	928	6
		Content:		
	1	Reversible, ratchet handle with flexible head 1/4", 72	teeth	
	1	Sliding T-Bar 1/4", length 115 mm		
	1	Extension bar 1/4", length 50 mm		
	1	Universal joint 1/4"		
	1	Bit adapter 1/4" x 25 mm		
	12	Sockets 1/4": 4, 4.5, 5, 5.5, 6, 7, 8, 9, 10, 11, 12, 13	mm	
	30	Bits 1/4" x 25 mm		
	8	Torx®: T9, T10, T15, T20, T25, T27, T30, T40		
	6	Phillips®: PH1(2), PH2(2), PH3(2)		
	6	Pozidriv: PZ1(2), PZ2(2), PZ3(2)		
	4	Slotted: 3, 4, 5, 6 mm		
	6	Hex: 2, 2.5, 3, 4, 5, 6 mm		



1/4" Bit Set, 64 PC



- 1/4" Bit Set with quick release holder, 64 pieces and •
- Large assortment for private, industrial and handcraft applications.
- · All components are fixed in a handy plastic case.

Code No.		Description	Tool weight in g	Shelf Pack
CBK64EU		Bit Kit 1/4", 64 pc	558	6
		Content:		
	1	Quick release bit holder, CrV, coloured a	nodized	
	1	Socket adapter 1/4" x 25 mm		
	62	Bits 1/4" x 25 mm		
	8	Torx®: T8, T10, T15, T20, T25, T27, T30	, T40	
	8	Tampered Torx® : TT8, TT10, TT15, T20	, TT25, TT27, TT30, TT40	
	4	Phillips®: PH1, PH2, PH3, PH4		
	4	Pozidriv: PZ1, PZ2, PZ3, PZ4		
	8	Slotted: 3, 4, 4.5, 5, 5.5, 6, 6.5, 8 mm		
	7	Hex: 2.5, 3, 4, 5, 6, 7, 8 mm		
	12	Tampered Hex: 2, 2.5, 3, 4, 5, 6, mm / 5	/64", 3/32", 7/64", 1/8", 9/64", 5/32	
	4	Triwing: TW1, TW2, TW3, TW4		
	4	Spanner: 4, 6, 8, 10		·
	3	Torg-Set: 6, 8, 10		



Lufkin®

Lufkin®

Lufkin® Table of Contents

Contents	Page No.
EC-Standardization	89
Power Tapes	90-93
Pocket Tapes	94-95
Long Tapes	96-98
Fiberglass Tapes	99
Measuring wheels	100-101
Private Branded Tapes	102
Spirit Levels	103–106
Lufkin® Numerical Index	248



EC-Standardization

Each Lufkin measure tape (steel) corresponds to the Class II of the European Weights and Measure Regulations (except CME tapes and HY-series). Tolerance of dimensional accuracy in $mm \pm is$ for the whole tape length.

Class	1 m	2 m	3 m	5 m	10 m	15 m	20 m	30 m	50 m	
1	0,2	0,3	0,4	0,6	1,1	1,6	2,1	3,1	5,1	
II	0,5	0,7	0,9	1,3	2,3	3,3	4,3	6,3	10,3	
III	1,0	1,4	1,8	2,6	4,6	6,6	8,6	12,6	20,6	

The tolerance has been determined at a temperature of 20°C and a power of 50 Newton.

The tolerances of measure tapes of Class I and Class II are determined by the following formula.

(a + b x L)

L = nominal length in meter

	a	b	
Class I:	0,1	0,1	Example:
Class II.	0.3	0.2	3 m tanes / EC-Class II: $(0.3 \pm 0.2 \times 3) = \pm 0.9$ mm difference



Pro Series 3000



- Ny-Clad[™] nylon powder coated blade lasts 5 x longer than other heavy-duty blades.
- Dura-Life[™] 5-rivet reinforced end hook lasts 10 x longer than any other compareable end hook (5 rivets with 10 m blade only).
- Bright Hi-Viz® orange case of injection molded high-impact ABS plastic.
- Ribbed TPR contact surface on lock button for improved comfort and control.
- Overmold layer of thermoplastic rubber (TPR) for comfort and impact resistance.
- Belt clip

Type / Code No.	Packed	Blade Si Width	ze Length	Weight g	Shelf Pack
PS3035CM	Carded	19 mm	5 m	250	4
PS3035CME	Carded	19 mm/ ³ / ₄ "	5 m/16'	250	4
PS3410CM	Carded	25 mm	10 m	450	4
PS3048CME	Carded	25 mm/1"	7,5 m/25'	350	4

Series 2000



- Ergonomic design, rounded case to feel as if it was part of the hand.
- · High strength case with removable belt clip.
- Blade lock placed on top where the thumb expects it to be.
- · Lock holds blade securely at any length.
- · Unbreakable end hook and bright, clean graphics.
- · Built-in shock absorber cushions blade return.

Туре	Code No.	Packed	Blade S Width	ize Length	Weight g	Shelf Pack	Replacement Blade Type	Code No.	Shelf Pack
2003	T0069200304	Carded	16 mm	3 m	135	6	R2003	T0069221704	6
2003	T0069810113	Carded	16 mm/ ⁵ / ₈ "	3 m/10'	135	6	R2010	T0069221705	6
2105	T0069210504	Carded	16 mm	5 m	191	6	R2105	T0069221707	6
2205	T0069220504	Carded	19 mm	5 m	230	6	RY35CM	T0063803504	6
2005	T0069810114	Carded	19 mm/ ³ / ₄ "	5 m/16'	240	6	RY35CME	T0063803511	6
2208	T0069220804	Carded	25 mm	8 m	439	6	RY48CM	T0063804804	6
2008	T0069232611	Carded	25 mm/1"	8 m/26'	460	6	RY48CME	T0063804811	6



Ultralok

- · Chrome-plated lightweight high strength case.
- · Blade lock holds blade at any length.
- · Powered blade return
- Built-in shock absorber cushions blade return.
- · Removable belt clip



Туре	Code No.	Packed	Blade S Width	ize Length	Weight g	Shelf Pack	Replacement Blade Type	Code No.	Shelf Pack
Y23CM	T0060402304	Carded	13 mm	3 m	110	6	RY23CM	T0063802304	6
Y23CME	T0060402311	Carded	13 mm/ ¹ / ₂ "	3 m/10'	110	6	RY23CME	T0063802311	6
Y25CM	T0060402504	Carded	13 mm	5 m	160	6	RY25CM	T0063802504	6
Y25CME	T0060402511	Carded	13 mm/ ¹ / ₂ "	5 m/16'	160	6	RY25CME	T0063802511	6
Y35CM	T0060403504	Carded	19 mm	5 m	205	6	RY35CM	T0063803504	6
Y35CME	T0060403511	Carded	19 mm/ ³ / ₄ "	5 m/16'	205	6	RY35CME	T0063803511	6
Y38CM	T0060403804	Carded	19 mm	8 m	335	6	RY38CM	T0063803804	6
Y38CME	T0060403811	Carded	19 mm/ ³ / ₄ "	8 m/26'	335	6	RY38CME	T0063803811	6

Unilok

- Black high strength case
- Blade lock holds blade at any length.
- · Powered blade return
- Built-in shock absorber cushions blade return.
- · Removable belt clip



Туре	Code No.	Packed	Blade S Width	ize Length	Weight g	Shelf Pack	Replacement Blade Type	Code No.	Shelf Pack
YU823CM	T0061082304	Carded	13 mm	3 m	110	6	RY23CM	T0063802304	6
YU823CME	T0061082311	Carded	13 mm/ ¹ / ₂ "	3 m/10'	110	6	RY23CME	T0063802311	6
YU835CM	T0061083504	Carded	19 mm	5 m	202	6	RY35CM	T0063803504	6
YU835CME	T0061083511	Carded	19 mm/ ³ / ₄ "	5 m/16'	202	6	RY35CME	T0063803511	6
YU838CM	T0061083804	Carded	19 mm	8 m	323	6	RY38CM	T0063803804	6
YU838CME	T0061283811	Carded	19 mm/ ³ / ₄ "	8 m/26'	323	6	RY38CME	T0063803811	6



Value Tapes



- · Good value at a low price.
- Durable ABS case, contour shape fits comfortably in hand.
- Hi-Viz® colour makes it easy to find.
- · Unique slide lock for easy control.
- Triple-riveted (5 m and 8 m) respectively double-riveted (3 m)
- · Reinforced end-hook
- · Belt clip

Type / Code No.	Packed	Blade S Width	ize Length	Weight g	Shelf Pack	Replacemonth Type	ent Blade Code No.	Shelf Pack
L503CM	Carded	13 mm	3 m	107	6	_	-	-
L510CME	Carded	13 mm/ ¹ / ₂ "	3 m/10'	107	6	_	_	_
L505CM	Carded	19 mm	5 m	209	6	-	-	_
L516CME	Carded	19 mm/ ³ / ₄ "	5 m/16'	209	6	_	_	_
L508CM	Carded	25 mm	8 m	403	6	-	-	_
L525CME	Carded	25 mm/1"	8 m/26'	403	6	-	_	-

Series 700



- · Series 700 metric
- · Unique slide lock for easy control.
- 5 m und 8 m tapes feature triple-riveted reinforced end hooks.
- Rubber coated TPR (Thermo Plastic Rubber) case for more comfort.
- Hi-Viz® colour makes it easy to find.
- Belt clip

		Blade	Size	Weight	Shelf	Replacement	t Blade	Shelf
Type / Code No.	Packed	Width	Length	g	Pack	Type	Code No.	Pack
HV023CM	Carded	13 mm	3 m	100	10	RY23CM	T0063802304	6
HV035CM	Carded	19 mm	5 m	200	10	RY35CM	T0063803504	6
HV048CM	Carded	25 mm	8 m	400	8	RY48CM	T0063804804	6



Focus

- Ergonomic high strength case, Hi-Viz® colour orange.
- New type of scale marking can be read from both the left and the right.
- Blade lock holds blade at any length.
- · Powered blade return
- Built-in shock absorber cushions blade return.
- New developed "Quad" hook (on 1"/25 mm tape only) ensures long life.
- · Removable belt clip



			Blade Size		Weight	Shelf	Replacemo	ent Blade	Shelf
Туре	Code No.	Packed	Width	Length	g	Pack	Type	Code No.	Pack
W35CM	T0069103504	Carded	19 mm	5 m	240	6	-	_	-
W48CM	T0069104804	Carded	25 mm	8 m	420	6	_	_	-



Universal



- · Small and compact
- · Blade lock holds blade at any length.
- Powered blade return
- · High strength case
- · With removable belt clip

			Blade S	Blade Size		Shelf	Replacement Blade		Shelf
Туре	Code No.	Packed	Width	Length	g	Pack	Туре	Code No.	Pack
Y822CM	T0061182204	Carded	13 mm	2 m	66	6	RY22CM	T0063802204	6
Y822CME	T0061182211	Carded	13 mm/ ¹ / ₂ "	2 m/6'	66	6	RY22CME	T0063802211	6
Y823CM	T0061182304	Carded	13 m	3 m	92	6	RY23CM	T0063802304	6
Y823CME	T0061182311	Carded	13 mm/ ¹ / ₂ "	3 m/10'	92	6	RY23CME	T0063802311	6

Mezurall in Metal Case



- · Attractive, rugged zinc alloy case
- · Ideal for industrial use
- · Power retraction operation

Туре	Code No.	Packed	Blade S Width	ize Length	Weight g	Shelf Pack	Replacement Blade Type	Code No.	Shelf Pack
Y422CM	T0060842204	Carded	13 mm	2 m	120	6	RY22CM	T0063802204	6
Y422CME	T0060842211	Carded	13 mm/ ¹ / ₂ "	2 m/6'	120	6	RY22CME	T0063802211	6
Y423CM	T0060842304	Carded	13 mm	3 m	140	6	RY23CM	T0063802304	6
Y423CME	T0060842311	Carded	13 mm/ ¹ / ₂ "	3 m/10'	140	6	RY23CME	T0063802311	6



Mezurall in Chrome Plated Plastic Case

- · Chrome-plated high strength plastic case
- Power retraction operation
- Belt clip



			Blade Size			Shelf	Replacemen	t Blade	Shelf
Туре	Code No.	Packed	Width	Length	g	Pack	Туре	Code No.	Pack
W9312D	W9312D	Carded	3/4"	12' Engineer's	167	6	-	_	-

Pee Wee

- · Pocket size ideal for office and home
- · High strength case in black
- · Power retraction operation
- · Blade is not replaceable



			Blade	Size	Weight	Shelf	Replacement Blade		Shelf
Туре	Code No.	Packed	Width	Length	g	Pack	Туре	Code No.	Pack
Y612CM	T0061561254	Boxed	6 mm	2 m	30	25*	-	_	_
Y613CM	T0061561354	Boxed	6 mm	3 m	40	25*	-	-	_

^{*}Shelf pack was changed from 50 to 25 under same Code No., shelf pack of 50 will be sold while quantity lasts.

Executive® Diameter

- Designed for measuring diameters of pipe, cable, tire or any circular object.
- · Polished chrome case
- Zero falls in the same place on each side of the blade.
- Model W606PD shows diameter inches to 100ths, W606PM to millimetres.
- · Yellow clad tape
- Easy-to-read bold graduations on yellow background.
- · Spring action returns blade to case.







Banner



- · Traditional design
- Professional tradesmans' quality
- Rugged, vinyl-covered steel case
- · Large easy action winding drum and friction washers.
- Nylon rollers guide the tape smoothly in and out of case.
- "YB" prefix denotes product blade is fitted with a ring, zero point 10 cm behind ring.
- "HY" prefix denotes product blade is fitted with a hook ring, zero point at inner side of hook ring.

			Blade S	ize	Weight	Shelf	Replacement Blade		Shelf
Туре	Code No.	Packed	Width	Length	g	Pack	Туре	Code No.	Pack
YB210CM	T0061821004	Carded	10 mm	10 m	357	1	RYB210CM	T0064021004	1
YB220CM	T0061822004	Carded	10 mm	20 m	602	1	RYB220CM	T0064022004	1
YB230CM	T0061823004	Carded	10 mm	30 m	762	1	RYB230CM	T0064023004	1
YB250CM	T0061825004	Carded	10 mm	50 m	1136	1	RYB250CM	T0064025004	1
HY210CM	T0061921031	Carded	10 mm	10 m	362	1	RHY210CM	T0064221031	1
HY220CM	T0061922031	Carded	10 mm	20 m	606	1	RHY220CM	T0064222031	1
HY230CM	T0061923031	Carded	10 mm	30 m	740	1	RHY230CM	T0064223031	1
HY250CM	T0061925031	Carded	10 mm	50 m	1134	1	RHY250CM	T0064225031	1
HY220CME	T0061922041	Carded	10 mm/ ³ / ₈ "	20 m/66'	616	1	RHY220CME	T0064222041	1
HY230CME	T0061923041	Carded	10 mm/ ³ / ₈ "	30 m/100'	776	1	RHY230CME	T0064223041	1



Special

- · High-impact ABS case with non-slip grip
- · Smooth wind-in mechanism
- · Pocket shaped
- Ergonomical design
- Built-in bumper for smooth blade return
- With hook and ring, zero point at inner side of hook



Type / Code No.	Packed	Blade Si Width Length		Weight	Shelf Pack	Replacement Blade Type / Code No.
LS10CM	Carded	10 mm	10 m	250	6	RF10CM
LS20CM	Carded	10 mm	20 m	370	6	RF20CM
LS30CM	Carded	10 mm	30 m	518	6	RF30CM
LS10CME	Carded	10 mm/ ³ / ₈ "	10 m/33'	250	6	RF10CME
LS20CME	Carded	10 mm/ ³ / ₈ "	20 m/66'	370	6	RF20CME
LS30CME	Carded	10 mm/ ³ / ₈ "	30 m/100'	518	6	RF30CME

50 Footer

- Durable ABS case in Hi-Viz® orange is easy to find on the job site.
- · Shock-resistant case with anti-slip covering.
- Virtually unbreakable Quad Hook, 4 rivets for extra strength.
- Lufkin roll technology permits integration of long tapes into pocket tape measures.
- Smooth running tape return
- · Ergonomically shaped
- · Removable belt clip
- · Blade of EL15CMR is fitted with hook and ring.



			Blade 3	Size	Weight	Shelf	Replacement Bl	ade	Shelf
Туре	Code No.	Packed	Width	Length	g	Pack	Туре	Code No.	Pack
EL15CMR	*T0061815014	Carded	25 mm	15 m	480	6	-	-	-

^{*}Discontinued, while quantity lasts



Speedwinder Tapes



- 3:1 Gear ratio for fast blade retrieval.
- Precise, easy to read black and red blade markings.
- · High-impact ABS case with non-slip grip.

Type / Code No.	Packed	Blade Si Width	ze Length	Weight g	Shelf Pack	Replacement Blade Type / Code No.
SW20CM	Carded	10 mm	20 m	422	6	RSW20CM
SW30CM	Carded	10 mm	30 m	530	6	RSW30CM
SW20CME	Carded	10 mm/ ³ / ₈ "	20 m/66'	422	6	RSW20CME
SW30CME	Carded	10 mm/ ³ / ₈ "	30 m/100'	530	6	RSW30CME

Frame Tapes



Type / Code No.	Packed	Blade Si Width	ze Length	Weight g	Shelf Pack	Replacement Blade Type / Code No.
FT30CM	Carded	13 mm	30 m	648	6	RFT30CM
FT50CM	Carded	13 mm	50 m	850	6	RFT50CM
FT30CME	Carded	13 mm/ ¹ / ₂ "	30 m/100'	648	6	RFT30CME
FT50CME	Carded	13 mm/ ¹ / ₂ "	50 m/150'	850	6	RFT50CME



Hi-Viz® Linear Reel

- · Lightweight open reel is easy to handle and rewind.
- · Line does not collect dirt in case.
- · Hi-Viz® orange case
- · 2-Sided tape, Metric/English (Feet)



Code	Packed	Blade Size		Weight	Shelf	Replacement
No.		Width Length		g	Pack	Blade
FM030CME	Carded	¹ / ₂ " (13 mm)	100' (30 m)	540	1	-

Hi-Viz® Linear Reel

- · Lightweight open reel is easy to handle and rewind.
- · Line does not collect dirt in case.
- · Hi-Viz® orange case
- 2-Sided tape, Metric/English (Feet)



Code	Packed	Blade Size		Weight	Shelf	Replacement
No.		Width Length		g	Pack	Blade
FM050CME	Carded	¹ / ₂ " (13 mm)	164' (50 m)	790	1	-

Hi-Viz® Linear Reel

- · Sturdy open case
- · Long handle for fast and effortless rewinding.
- Hi-Viz® orange case
- 2-Sided tape, Metric/English (Feet)



Code			Blade Size		Shelf	Replacement	
No.	Packed	Width	Length	g	Pack	Blade	
FM100CME	Carded	¹ / ₂ " (13 mm)	328' (100 m)	1520	1	_	



Measuring Wheels



- Measuring wheel, dual foldable, up to 9999,9mm
- · Wheel diameter 160 mm, calibrated to counter
- · Wheel brake and counter reset in handle
- · Compact, foldable design
- Rubber molded handle
- · Carry bag included



Code No.	Description	Packed	Tool weight g	Shelf Pack
MW16MEU	Measurung Wheel, ø 160 mm	Boxed	1100	1



Measuring Wheels

- Measuring wheel, foldable, up to 9999,9mm
- · Wheel diameter 318 mm, calibrated to counter
- · Wheel brake and counter reset in handle
- Built-in kickstand
- · Size folded 650 mm, extended 1059 mm
- Rubber molded handle



Code No.	Description	Packed	Tool weight g	Shelf Pack
MW32MEU	Measuring Wheel, ø 318 mm	Bulk with Card	1450	2



Premiums

Lufkin® specialties have never looked this good. New designs and Hi-Viz® colours make the world's best quality tape the first choice of your customers when they want to display a little quality and colour of their own. The Lufkin® reputation for quality imprinting and reliable delivery made these the most sought after products around. Check out the full line and call your Apex Tools representative today. All measuring tapes described on pages 90–98 are also available as premiums. Please ask for our catalogue.











Spirit Levels

Always reliable - perfect use

The barrel-shaped bubble tubes are made of impact resistant Plexiglas and leak resistant. They are permanently fitted, adjusted in accordance with standards and selected via video controlling. The alignment of the bubble tubes cannot be changed later by the user.



1. Spirit Level Bodies

The hammers indicate the amount of loading that can be applied to the body of the spirit level.

3 Hammers = high loading





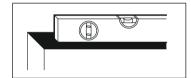


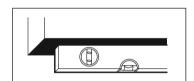
1 Hammer = moderate loading



2. Precision

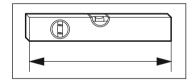
The precision is given for normal and vertical measurements.





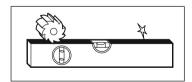
3. Length

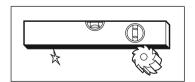
The length of the spirit level is given in cm and inches.

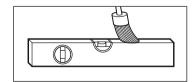


4. Measuring Surface

Milled measuring surfaces make it possible to lay the spirit level flat. This is all the more important, the smaller the spirit level.

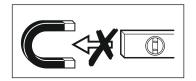






5. Magnet

Spirit level with magnet in the measuring surface. Offers good adhesion.





L 10



- Accuracy: In normal position 0,057° = 1,0 mm/m
- · Light metal extruded box-section with smooth faces.
- · Electrostatic powder coating



 $0.057^{\circ} = 1.0 \text{ mm/m}$



	64
	100
III (M)	9

Туре	Code No.	Length cm
L 10-30	T0069900200	30
L 10-40	T0069900201	40
L 10-50	T0069900202	50
L 10-60	T0069900203	60
L 10-80	T0069900204	80
L 10-90	T0069900205	90
L 10-100	T0069900206	100
L 10-120	T0069900207	120
L 10-150	T0069900208	150
L 10-200	T0069900210	200

L 10A



- Accuracy: In normal position 0,057° = 1,0 mm/m
- Tolerance of the angle measuring device: $\pm\,0.3^\circ$
- L 10A as Type L 10, but with angle measuring device



 $0.057^{\circ} = 1.0 \text{ mm/m}$

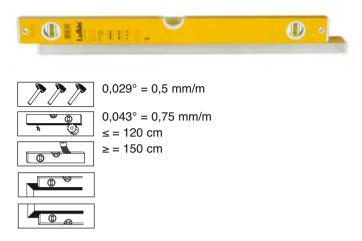


Туре	Code No.	Length cm
L 10A-40	T0069900212	40
L 10A-60	T0069900214	60
L 10A-80	T0069900215	80
L 10A-100	T0069900217	100



L 50V

- 1 Milled working face (up to length 120 cm)
- Accuracy:
 In normal position 0,029° = 0,5 mm/m
 Vial-down position 0,043° = 0,75 mm/m
- Very strong light metal extruded box section with smooth faces.
- · Electrostatic powder coating
- With 2 vertical vials

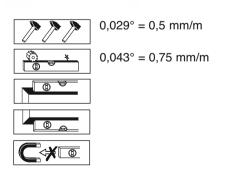


Туре	Code No.	Length cm
L 50V-40	T0069900256	40
L 50V-60	T0069900257	60
L 50V-80	T0069900258	80
L 50V-100	T0069900259	100
L 50V-200	T0069900263	200

L 50MA

- 1 Milled working face
- Accuracy:
 In normal position 0,029° = 0,5 mm/m
 Vial-down position 0,043° = 0,75 mm/m
- Tolerance of the angle measuring device: ± 0,3°
- With strong magnets and angle measuring device.





Туре	Code No.	Length cm
L 50MA-40	T0069900328	40
L 50MA-60	T0069900329	60




L 90



- 1 Milled working face
- Accuracy:
 In normal position 0,029° = 0,5 mm/m
 Vial-down position 0,043° = 0,75 mm/m
- Pressure die-cast light metal alloy. Electrostatic powder coating. Measuring face at the ends protected by slightly overlapping body. The design is highly shock absorbent.

Туре	Code No.	Length cm
L 90-40	T0069900280*	40
L 90-50	T0069900281*	50
L 90-80	T0069900283*	80

^{*}Discontinued, while quantity lasts



Nicholson

$Nicholson^{TM}$

Nicholson™ Table of Contents

Contents	Page No.
File Terminology	109
Handled Files	110–111
American Pattern Files	112–126
American Pattern Rasps	127–130
X.F.® Files – Swiss Pattern Files	130–133
Curved Tooth Files	134–135
Miscellaneous Tools	136–137
File Sets	137–138
Multi Purpose Tools	139–141
Holesaws	142–152
Hand Hacksaw Frames	153–154
Saw Blades	155–156
Nicholson™ Numerical Index	249–251

Safety Precautions



Always wear safety glasses. Warn workers nearby to stay clear before you make each cut.

File Terminology

Coarseness



American Pattern





Swiss pattern files





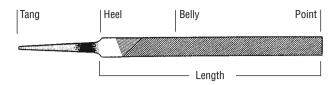






- Work to be accomplished, roughing or finishing, will determine type of teeth and coarseness for each application.
- Most American pattern files are available with 3 grades of cut: bastard-cut, second-cut and smooth-cut.
- Swiss pattern files are available in seven cuts: No. 00, 0,1, 2, 3, 4, and 6
- The degree of coarseness is greater in longer files, but differences between bastard, second and smooth are proportionate.

Length



- Length is measured exclusive of tang, from point to heel, unless specified otherwise.
- Desired stroke length, type of material and size will determine length required.

Shape



 Area to be filed will determine specific cross-section (round, square, flat, etc.) to be used.

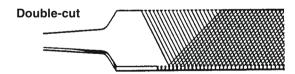
Kinds of Teeth

Single-cut

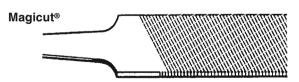
- · Single set of parallel, diagonal rows of teeth.
- Single-cut files are often used with light pressure to produce a smooth surface finish or to put a keen edge on knives, shears or saws.

Rasp-cut

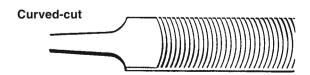
- Series of individual teeth which are formed by a single-pointed tool.
- Produces a rough cut that is used primarily on wood, hooves, aluminum and lead.



- · 2 sets of diagonal rows of teeth.
- Second set of teeth cut in opposite diagonal direction and on top of the first set.
- First set of teeth is known as the overcut, second is known as upcut.
- · Upcut is finer than overcut.
- Double-cut file is used with heavier pressure than the single-cut and removes material faster from the workpiece.



 Single cut teeth divided by angular serrations into shorter cutting edges, which free themselves readily from chips and perform roughing and smoothing at the same time.



- Teeth arranged in curved contours across the file face.
- Curved-cut file is normally used in automotive body shops for smoothing body panels.



Files with Ergonomic Handles



- · Rubber coating and rounded shape eliminates pressure points.
- Flared neck, raised ribs, and wide middle section keep your hand from slipping and provides maximum comfort and control.
- Rear taper allows your hand to lock securely around the handle, increasing push force.
- · Hang-up hole for easy storage.

Inch	ngth mm	Cut	Packed	Code No.	Weight g	Shelf Pack
HAND						
6	150	Bastard	Carded	T0016100601	104	6
6	150	2nd cut	Carded	T0016100602	104	6
6	150	Smooth	Carded	T0016100603	110	6
8	200	Bastard	Carded	T0016100801	140	6
8	200	2nd cut	Carded	T0016100802	140	6
8	200	Smooth	Carded	T0016100803	215	6
10	250	Bastard	Carded	T0016101001	350	6
10	250	2nd cut	Carded	T0016101002	350	6
10	250	Smooth	Carded	T0016101003	350	6
12	300	Bastard	Carded	T0016101201	520	6
12	300	2nd cut	Carded	T0016101202	530	6
12	300	Smooth	Carded	T0016101203	520	6
намп	MAGICUT					
8	200	Magicut	Carded	T0016110800	196	6
10	250	Magicut	Carded	T0016111000	344	6
HALFR	OUND					
nalfn 6	150	Bastard	Carded	T0016300601	92	6
6	150	2nd cut	Carded	T0016300602	99	6
6	150	Smooth	Carded	T0016300603	98	6
8	200	Bastard	Carded	T0016300801	176	6
8	200	2nd cut	Carded	T0016300802	174	6
8	200	Smooth	Carded	T0016300803	169	6
10	250	Bastard	Carded	T0016301001	310	6
10	250	2nd cut	Carded	T0016301002	296	6
10	250	Smooth	Carded	T0016301003	318	6
12	300	Bastard	Carded	T0016301201	487	6
12	300	2nd cut	Carded	T0016301202	506	6
12	300	Smooth	Carded	T0016301203	505	6
ROUNI	n					
กบบพ เ 6	150	Bastard	Carded	T0016500601	68	6
6	150	2nd cut	Carded	T0016500602	68	6
6	150	Smooth	Carded	T0016500603	94	6
8	200	Bastard	Carded	T0016500801	102	6
8	200	2nd cut	Carded	T0016500802	102	6
8	200	Smooth	Carded	T0016500803	101	6
10	250	Bastard	Carded	T0016501001	180	6
10	250	2nd cut	Carded	T0016501002	180	6
10	250	Smooth	Carded	T0016501003	198	6
12	300	Bastard	Carded	T0016501201	338	6
	300	Smooth	Carded	T0016501203	335	6



Files with Ergonomic Handles

Leng		Cut	Dealrad	Codo No	Weight	Shelf
Inch	mm	Cut	Packed	Code No.	g	Pack
SQUARI		Destroit	0. 1.1	T0046400604	75	0
5	150	Bastard	Carded	T0016400601	75	6
5	150	2nd cut	Carded	T0016400602	81	6
3	200	Bastard	Carded	T0016400801	112	6
3	200	2nd cut	Carded	T0016400802	120	6
}	200	Smooth	Carded	T0016400803	126	6
10	250	Bastard	Carded	T0016401001	230	6
10	250	2nd cut	Carded	T0016401002	218	6
10	250	Smooth	Carded	T0016401003	199	6
THREES	QUARE					
3	150	Bastard	Carded	T0016600601	117	6
3	150	2nd cut	Carded	T0016600602	119	6
3	150	Smooth	Carded	T0016600603	125	6
3	200	Bastard	Carded	T0016600801	190	6
3	200	2nd cut	Carded	T0016600802	217	6
10	250	2nd cut	Carded	T0016601002	350	6
	200	Ziid out	Juliuou	10010001002		
WARDIN		Dootord	Cordod	T004c000c04	00	•
3	150	Bastard	Carded	T0016900601	80	6
5	150	2nd cut	Carded	T0016900602	65	6
MILL BL	LUNT 1 RE (1 Round Edg	e)				
3	150	2nd cut	Carded	T0015170602	82	6
3	200	2nd cut	Carded	T0015170802	144	6
10	250	2nd cut	Carded	T0015171002	290	6
12	300	2nd cut	Carded	T0015171202	434	6
MILL RI	LUNT 2 RE (2 Round Edg	(2a				
6	150	2nd cut	Carded	T0015180602	82	6
8	200	2nd cut	Carded	T0015180802	144	6
0	200	Ziiù Gut	Garded	10013100002	144	0
SLIM TA						
6	150	Single cut	Carded	T0015090600	104	6
REGUL <i>A</i>	AR TAPER					
3	150	Single cut	Carded	T0015000600	123	6
HANDY	FII F					
8	200	Single and double cut	Carded	T0017310800	226	6
	200	omgro and double out	ourabu	10017010000	220	
WOODC	RAFT RASP					
3	200	Rasp and file cut	Carded	T0017000800	258	6
WOOD I	RASP HALFROUND					
8	200	Bastard	Carded	T0017140801	172	6
י חחחא	RASP ROUND					
יי עטטע ו 8	200	Bastard	Carded	T0017130800	115	6
	T RASP REGULAR	and out	Carded	T001700001	160	G
	200		Garueu	T0017090801	168	6
3	200	2nd cut	Cardad	T0047004004	0.40	•
8 10	250	2nd cut	Carded	T0017091001	248	6
3			Carded Carded	T0017091001 T0017091201	248 470	6
3 10	250 300	2nd cut				

File Sets see page 137-138



Aluminium Files - Type "A" Flat



- Special tooth construction eliminates clogging when filing aluminum.
- Flat shape
- · Double-cut

- · All sizes have same number of teeth per inch.
- Smooth finish obtained by using shearing cut toward left.

Lei	Length		Code No.	Code No.	Weight per doz.	Shelf
Inch	mm	Packed	Made in USA	Made in Brazil	g	Pack
8	200	Boxed	T00024	T0012030800*	1361	12
10	250	Boxed	T00047		3289	6

^{*}Discontinued, while quantity lasts

Bodifiles



- For those who work on automobile bodies, particularly in blending solder with sheet metal.
- · Rectangular shape
- · Files have teeth on convex side only.

- Files have offset tangs for knuckle clearance in filing large sheet metal surfaces.
- D/C refers to double-cut
- · For fine finishing steel surfaces.

	Teeth per	Size		Code	Bend "R"	Weight per doz	. Shelf
Туре	Inch	inch x inch	Packed	No.	Inch mm	g	Pack
50-404 D/C	20	$1^{11}/_{32}$ " x $5/_{16}$ " – 14 Flat Bent	Boxed	T03184	196 4981	7541	6



Cabinet Files



- · Used by cabinetmakers and woodworkers.
- Files are half-round in section.
- Teeth are slightly finer than those of wood files.
- Radius is larger and thinner than regular halfround files.

Length				Weight per doz.	Shelf
Inch	mm	Packed	Code No.	g	Pack
10	250	Boxed	01260N	2466	6

Cantsaw Files



- Used for sharpening crosscut saws with "M" teeth, circular saws and saw teeth with less than 60° angle.
- · Triangular shape
- · Single-cut
- · Edges set and cut

- Same number of teeth per inch as mill bastard files of equivalent length.
- · Supplied with "cut back"

Length				Weight per doz.	Shelf
Inch	mm	Packed	Code No.	g	Pack
6	150	Boxed	T01327	652	12



Chain Saw Files - Round Smooth



- · Round shape
- · Smooth-cut
- · Boxed, 6 files/carton

- · Carded files, 3 files on card
- · Flow Pack, 3 files/pack

Len	-	Diam	eter				Weight per	Shelf
Inch	mm	Inch	mm	Type	Code No.	Packed	Shelf Pack g	Pack
6	150	1/8	3,20	610	T0011266100	Boxed	90	6
6	150	9/64	3,60	615	T0011266150	Boxed	110	6
6	150	5/32	4,00	620	T0011266200	Boxed	120	6
6	150	5/32	4,00	620	T0015266200	Carded	260	4
8	200	5/32	4,00	825	02228B	Flow Pack	260	4
8	200	11/64	4,50	827	T0011268270	Boxed	150	6
8	200	11/64	4,50	827	T0015268270*	Carded	380	4
8	200	³ / ₁₆	4,80	83	02229B	Flow Pack	360	4
8	200	³ / ₁₆	4,80	83	T0015268300	Carded	440	4
8	200	13/64	5,20	832	T0011268320	Boxed	210	6
8	200	7/32	5,60	835	02230B	Flow Pack	480	4
8	200	7/32	5,60	835	T0015268350	Carded	560	4
8	200	1/4	6,40	84	T0011268400	Boxed	260	6

^{*}Discontinued, while quantity lasts

Chain Saw Files - Flat



- Used for cutter-raker type (2 round edges) chain saw.
- · Rectangular shape

	Len	gth			Weight per doz.	Shelf
Type	Inch	mm	Packed	Code No.	g	Pack
16	6	150	Boxed	T0011251600	767	12



Double Ender Files



- · Triangular shape
- Sides and edges are single-cut from points to center giving full use of file.
- · All files supplied with handles.
- · Single-cut

Length				Weight per doz.	Shelf
Inch	mm	Packed	Code No.	g	Pack
6	150	Boxed	02884M	312	12
7	175	Boxed	02905M	369	12
8	200	Boxed	02926M	567	12

Farmer's Own Files



- · General purpose file suited for agricultural use.
- · Rectangular shape
- · Single-cut

- · Safe edges
- · Length measured exclusive of handle.
- · Convenient hang up hole

Len	Length			Weight per doz.	Shelf
Inch	mm	Packed	Code No.	g	Pack
8	200	Boxed	T06649	2155	12
10	250	Boxed	T06668	4508	12

^{*}Discontinued, while quantity lasts



Flat Files



- Used by machinists, machinery builders, ship and engine builders, repairman and others who require rapid removal of metal.
- Rectangular in cross section and taper slightly towards point in width.
- · Double-cut on sides, single-cut on edges.
- American pattern, available in bastard, second and smooth-cut.
- Boxed

Len Inch	gth mm	Bastard Cut Code No.	Second Cut Code No.	Smooth Cut Code No.	Weight per doz. g	Shelf Pack
4	100	T03367	T03401	T03434	255	12
6	150	T03467	T03500	T03533	709	12
8	200	T03566	T03599	T03632	1701	12
10	250	T03665	T03698	T03731	3261	6
12	300	T03764	T03797	T03830	5103	6
14	350	T03863	T03896	T03929	7541	6

Half Round Files



- · Used on concave, convex and flat surfaces.
- · Rounded on 1 side, flat on opposite.
- · Backs of all half-round bastard files are double-cut.
- Backs of all half-round second-cut files longer than 6" are double-cut.
- Backs of all 4 and 6" files are single-cut.
- · Backs of all half-round smooth files are single-cut.
- · Flat sides of all half-round files are double-cut.
- Boxed

Len	gth	Bastard Cut	Second Cut	Smooth Cut	Weight per doz.	Shelf
Inch	mm	Code No.	Code No.	Code No.	g	Pack
4	100	T04695	T04729	T04762	284	12
6	150	T04795	04828NN	T04861	709	12
8	200	T04896	04927NN	T04960	1503	12
10	250	T04995	T05026	T05059	2750	6
12	300	T05094	T05125	T05158	4763	6
14	350	T05196	05225N	05258N	7371	6



Hand Files



- · Rectangular shape
- Double-cut
- 1 safe edge

- Same coarseness as flat files of corresponding lengths.
- Boxed

Len Inch	gth mm	Bastard Cut Code No.	Second Cut Code No.	Smooth Cut Code No.	Weight per doz. g	Shelf Pack
4	100	T05652	T05675	T05698	397	12
6	150	T05738	T05771	T05804	794	12
8	200	T05853	T05886	T05919	1758	12
10	250	T05968	T06001	T06034	3402	6
12	300	T06084	T06117	T06150	7768	6
14	350	T06198	-	-	7836	6



Knife Files



- Used primarily by tool and die makers with work having acute angles.
- · Triangular shape

- · Double-cut on sides, single-cut on sharp edge.
- · Knife files are supplied with safe backs.
- Boxed

Length		Bastard Cut	Second Cut	Smooth Cut	Weight per doz.	Shelf
Inch	mm	Code No.	Code No.	Code No.	g	Pack
4	100	T06711	T06742	T0012700403	170	12
6	150	T0012700601	T0012700602	T0012700603	539	12
8	200	T0012700801	T0012700802	T0012700803	1134	12
10	250	T0012701001	T0012701002	T07054	2098	12

Long Angle Lathe Files - Bastard



- · Rapid, free cutting files designed for lathe filing.
- · Rectangular shape
- · Single-cut
- · Safe edges to protect shoulder or dog.

- · Made on flat blanks in bastard-cut.
- · Cut faster than regular mill files and leave smoother finish.
- Boxed

Len	Length Weight per doz. Ich mm Code No. g		Shelf	
Inch	mm	Code No.	g	Pack
12	300	T07688	5103	6
14	350	T07719	7541	6

Long Angle Lathe Files - Fine



- Specially designed for finishing rapid stock removal on lathe work.
- · Rectangular shape

- Safe edges
- · Cut faster than regular mill files and leave smoother finish.
- Boxed

Len	igth	Code No.	Code No.	Weight per doz.	Shelf
Inch	mm	Made in USA	Made in Brazil	g	Pack
10	250	T07842	-	1730	6
12	300	T07851	0012191202	2638	6
14	350	T07863	-	3998	6



Magicut® Files - Flat





- Used by machinists as all-purpose file to remove stock rapidly and to leave a smooth finish.
- · Tapered point in width

- File features a pattern of narrow chip breakers created by steep and angled serrations for rapid removal and smoother finish.
- Boxed

Len Inch	igth		Weight per doz.	Shelf
Inch	mm	Code No.	g	Pack
8	200	T07894	1701	12
10	250	T07917	3260	6
12	300	T07941	5103	6

Magicut® Files - Hand



- Used by machinists as all-purpose file to remove stock rapidly and to leave a smooth finish.
- · Rectangular shape
- Parallel edges full length

- File features a pattern of narrow chip breakers created by steep and angled serrations for rapid removal and smoother finish.
- Boxed

Len	Length Weight per doz.		Shelf	
Inch	mm	Code No.	g	Pack
8	200	T0012110800	1740	12
10	250	T0012111000	3360	6

$Nicholson^{\mathsf{TM}}$

Mill Blunt Files





- Used for sharpening mill or circular saws.
- · Also for draw-filing and finishing metals.
- · Rectangular shape

- Single-cut on sides and edges.
- 1 or 2 round edges and parallel edges.
- Boxed

Len Inch	igth mm	Type Cut	Two Square Edges Code No.	One Round Edge Code No.	Two Round Edges Code No.	Weight per doz. g	Shelf Pack
6	150	Bastard	T0011160601*	_	-	600	12
8	200	Bastard	T09833	_	_	1320	12
10	250	Bastard	T0011161001	_	_	2640	12
12	300	Bastard	T0011161201*	_	_	4440	6
8	200	2nd cut	T0011160802	_	_	1380	12
12	300	2nd cut	T0011161202*	_	_	4380	6
6	150	2nd cut	_	T0011170602	_	600	12
8	200	2nd cut	_	10165	_	1320	12
10	250	2nd cut	_	T0011171002	_	2580	12
12	300	2nd cut	_	T0011171202	_	4320	6
6	150	2nd cut	_	_	T0011180602	540	12
8	200	2nd cut	_	_	T0011180802	1320	12
10	250	2nd cut	_	_	T0011181002*	2400	12

^{*}Discontinued, while quantity lasts

Pillar File





· Similar to hand files but narrower.

- Rectangular cross section
- 1 safe edge

Len	gth				Weight per doz.	Shelf
Inch	mm	Packed	Type Cut	Code No.	g	Pack
8	200	Boxed	Bastard	11118	1673	12



Square Files

- · Used on slots, keyways and general surface filing.
- Square shape
- · Double-cut
- · Tapered slightly towards point

- Larger sizes frequently preferred to corresponding flat files because of heavier section and 4 filing surfaces.
- Boxed

Len Inch	igth mm	Wid Inch	th mm	Bastard Cut Code No.	Second Cut Code No.	Smooth Cut Code No.	Weight per doz. g	Shelf Pack
4	100	5/32	4	12790	12824	12857	113	12
5	125	³ / ₁₆	5	T0012400501	-	-	240	12
6	150	1/4	6	12967	13000N	13033	482	12
8	200	⁵ /16	8	13081	13114	13147	879	12
10	250	3/8	10	T13196	13229	13262	1758	12
12	300	1/2	13	13310	13343	13376	3799	6

Round Files

- Primarily used to file circular openings or concave surfaces.
- · Round shape
- · All 4, 5, 6, 8, 10, 12" files are single-cut

- 14" bastard file is double-cut
- · Tapered slightly towards point
- Boxed

Len Inch	ngth mm	Diar Inch	neter mm	Bastard Cut Code No.	Second Cut Code No.	Smooth Cut Code No.	Weight per doz. g	Shelf Pack
4	100	1/8	3	T0012500401	T0012500402	T0012500403	113	12
5	125	³ / ₁₆	5	11637N	-	T0012500503	255	12
6	150	1/4	6	11716N	11748N	11781N	397	12
8	200	⁵ /16	8	T0012500801	11936	T0012500803	624	12
10	250	3/8	10	12019	T0012501002	12084	1446	12
12	300	1/2	13	T0012501201	12166	T0012501203	3090	6
14	350	⁵ / ₈	16	12248	-	-	5415	6



Taper (Triangular) Saw Files

Number of Saw Points	Files Recommended
5	7"/178 mm Taper Regular
5 ¹ / ₂	7"/178 mm Taper Regular
6	7"/178 mm or 8"/200 mm Slim
7	6"/150 mm or 7"/178 mm Slim
8	6"/150 mm Slim
	7"/178 mm Extra Slim
	8"/200 mm Double Extra Slim
9	6"/150 mm Extra Slim
	7"/178 mm Double Extra Slim
10	5"/127 mm of 6"/150 mm Extra Slim
11	5"/127 mm Extra Slim
	6"/150 mm Double Extra Slim
12	5"/127 mm Extra Slim
13 and 14	5"/127 mm Double Extra Slim
15 and 16	4"/102 mm Double Extra Slim

- · Made for filing saws with 60° angle teeth
- · Triangular shape
- · Single-cut
- Edges set and cut for filing gullets between saw teeth.
- In filing handsaws, it is important to select the right file.
- In general, the table lists suggested size and type of file that will give best results.

Taper Files - Regular and Heavy



- · Triangular shape
- Boxed

- Edges set and cut for filing gullets between saw teeth.
- · Tapers slightly towards the point.

Len Inch	gth mm	Code No.	Weight per doz. g	Shelf Pack
Regula	ır			
3 1/2	88	T0011000350	180	12
4	100	T0011000400	311	12
4 1/2	113	T0011000450	425	12
5	125	T0011000500	567	12
6	150	T0011000600	907	12
7	175	T0011000700	1332	12
8	200	T0011000800	1956	12
10	250	T0011001000	3402	12
Heavy				
6	150	14032M	1520	12
7	175	T0011070700	1680	12
8	200	T0011070800	2400	12



Taper Files - Slim



- · Triangular shape
- Boxed

• Edges set and cut for filing gullets between saw teeth.

Len	ıgth		Weight per doz.	Shelf
Inch	mm	Code No.	g	Pack
4	100	14106M	170	12
4 ¹ / ₂	113	T0011090450	226	12
5	125	T0011090500	255	12
6	150	T0011090600	482	12
7	175	T0011090700	765	12
8	200	T0011090800	1191	12

Taper Files - Extra Slim



- · Triangular shape
- Boxed

• Edges set and cut for filing gullets between saw teeth.

Len	igth		Weight per doz.	Shelf
Inch	mm	Code No.	g	Pack
4	100	T0011100400	113	12
5	125	T0011100500	170	12
6	150	T0011100600	312	12
7	175	T0011100700	539	12
8	200	T0011100800	851	12

Taper Files - Double Extra Slim



- · Triangular shape
- Boxed

• Edges set and cut for filing gullets between teeth.

Ler	ngth			Weight per doz.	Shelf
Inch	mm	Packed	Code No.	g	Pack
4	100	Boxed	T0011120400	82	12
5	125	Boxed	14992M	142	12



Taper Files - Bandsaw Regular and Heavy



- · For filing and sharpening bandsaws.
- · Triangular shape

- · Edges set and cut for filing gullets between saw teeth.
- Boxed

Len		Ondo No	Weight per doz.	Shelf
Inch	mm	Code No.	g	Pack
Regula	r			
6	150	T0011010600	900	12
7	175	T0011010700	1320	12
8	200	T0011010800	1920	12
Heavy				
6	150	T0011080600	1080	12
8	200	T0011080800	2360	12

Taper Files - Machine Bandsaw Blunt



- · File is blunt over the whole body length.
- · Triangular shape

- Edges set and cut for filing gullets between saw teeth.
- Boxed

Len	ıgth		Weight per doz.	Shelf
Inch	mm	Code No.	g	Pack
8,5	210	T0011060850	1980	12



Three Square Files



- For general use by machinists for filing internal angles more acute than right angles, clearing out square corners and filing taps and gutters.
- · Triangular shape

- Double-cut
- · Sharp corners are slightly set and cut.
- · Cut to the point
- Boxed

Len Inch	igth mm	Bastard Cut Code No.	Second Cut Code No.	Smooth Cut Code No.	Weight per doz. g	Shelf Pack
4	100	15803M	15825M	15848M	340	12
5	125	-	T0012600502	-	540	12
6	150	15925N	15958N	15991N	879	12
8	200	16036N	16069N	T16102	1928	12
10	250	16147	T16180	16213N	3402	12
12	300	-	16291	-	5216	6

Tungsten Point Files



- Designed for dressing distributor points that are tipped with tungsten, iridium and similar metals.
- · Thin rectangular shape
- · Double-cut
- 5 $\frac{1}{4}$ " overall

- · Chisel tip of file enters slots or gaps easily.
- Approximate size $5\!/_{16}$ / 8 mm x 0,044 $\!\!^{"}$ / 1,10 mm.

Length				Weight per doz.	Shelf
Inch	mm	Packed	Code No.	g	Pack
5 ¹ / ₄	133	Boxed	T02373	1134	12



Warding Files



- Used primarily by locksmiths in repairing and filing ward notches in keys.
- · Thin rectangular shape

- · Double-cut on sides, single-cut on edges
- Also suited for use in narrow spaces where other files will not fit.

Len	gth	Bastard Cut	Second Cut	Smooth Cut	Weightper doz.	Shelf
Inch	mm	Code No.	Code No.	Code No.	g	Pack
4	100	16507	16540	16573	142	12
6	150	16663	T16696	16729	369	12
8	200	16761	16794	16827	737	12



Cabinet Rasps



- · Used by cabinetmakers and woodworkers.
- · Half-round
- · Single-cut on edges

- Curved side of rasps similar to half-round rasps but has larger radius.
- Boxed

Length		Regular (Second Cut)	Weight per doz.	Shelf
Inch	mm	Code No.	g	Pack
8	200	T0013090801	1361	12
10	250	17683	2466	6
12	300	17751	4224	6

Horse Rasp - Plain 1/2 File



- Some farriers prefer this thin fine-toothed rasp for shoeing racetrack, riding horses and ponies.
- Plain horse rasps are double-ended with rasp teeth on 1 side, file teeth on opposite.
- Rectangular shape
- Boxed

Len	gth			Weight per doz.	Shelf
Inch	mm	Туре	Code No.	g	Pack
14	350	Regular	17903N	8902	6

Farrier's Handy Rasp



- · Rectangular shape
- · Single-cut on edges
- · Comfortable cushion grip at point and handle.
- Rasp teeth on 1 side, file teeth on opposite.
- Rasp cut is 6 teeth per row (other horse rasps have 5 teeth per row).
- Body is the same as the 14" Plater's Special.
- Boxed

Len	igth		Weight per doz.	Shelf
Inch	mm	Code No.	g	Pack
14	350	18155N	8591	5



Horse Rasps - Tanged



- · Rectangular shape
- · Single-cut on edges
- Tanged

- · Rasp teeth on 1 side, file teeth on opposite.
- Thicker than Plater's Special ideal for hot rasping.
- Boxed

Len	ngth		Weight per doz.	Shelf
Len Inch	mm	Code No.	ġ	Pack
12	300	18035N	8165	6
14	350	18057N	12020	6

Farrier Rasp - Double Extra Thin



- · Primarily for race track and other horses with light shoes.
- Both sides are safe $^{7}/_{8}$ " / 22 mm at point.
- · Rasp teeth on 1 side, file teeth on opposite.
- Rasp cut is 6 teeth per row (other horse rasps have 5 teeth per row).

- · Rectangular shape
- · Sharper than regular horse rasps.
- · Double extra thin
- Boxed

Len	Length Weight per doz.		Shelf	
Inch	mm	Code No.	g	Pack
14	350	HR14N	7428	6
14	350	HR15*	7428	6

^{*} Diamond® Brand

Magicut® Plater's Special Horse Rasp



- Maximum cutting surface design gives rapid removal and smoother finish.
- · Single-cut on edges
- Opposite side has Nicholson's® unique Magicut® file pattern of narrow chip breakers created by steep and angled serrations.
- · Rectangular shape
- Tooth design is cut deeper to last longer and cut much faster than conventional horse rasps.
- Rasp cut is 6 teeth per row (other horse rasps have 5 teeth per row).
- Boxed

Len	Length Weight per doz.		Weight per doz.	Shelf
Inch	mm	Code No.	g	Pack
14	350	18130N	7144	6



Pattern Maker's Cabinet Rasp



- · Used primarily by cabinetmakers.
- · Half-round shape
- · Narrow pattern, cut edges

- · Used when smooth wood finish is required.
- Boxed

Len	gth			Weight per doz.	Shelf
Inch	mm	Type Cui	Code No.	g	Pack
10	250	49 Second	l cut 18846N	1644	6

4-in-Hand® (Formerly Shoe Rasp)




- For the homeowner, home craftsman, boat builder and mechanic.
- · Half-round shape

- Has file section and rasp section on both flat side and half-round side.
- Boxed

Len	igth		Weight per doz.	Shelf
Inch	mm	Code No.	g	Pack
8	200	18924N	1871	6

Wood Rasps - Half Round



- · Used by woodworkers, hobbyists and plumbers.
- · Half-round shape
- · Single-cut file teeth on edge.

- · For use on wood and soft metals.
- Boxed

Len Inch	ngth mm	Bastard Cut Code No.	Second Cut Code No.	Weight per doz. g	Shelf Pack
8	200	19394	19575	1559	12
10	250	19427	19593	2948	6
12	300	19460	-	4763	6



Wood Rasps Round Bastard



- Used for same purpose as regular wood rasps in places for which their shapes make them particularly effective.
- · Round shape

- · Bastard-cut
- · Made from same size steel as round files.
- Boxed

Len	ngth	Diameter		Weight per doz.	Shelf
Inch	mm	inch m	m Code No.	g	Pack
8	200	⁵ / ₁₆ 8	3 19846	624	12
10	250	³ / ₈ 1	0 19875	1474	12

Nicholson™ X.F® Files Swiss Pattern

- · Made to more exacting measurements than American pattern files.
- Made in finer cuts, which vary from No. 00 (coarsest) to No. 6 (finest).
- Used by tool and die makers, jewelers, model makers and home craftsman.
- · Recommended for those who do superfine precision filing.

Barrette Files



- · Double-cut, wide flat sides
- Flat on 1 side, backs are beveled on edges as indicated by cross section.
- · Back and beveled edges are safe.
- · Included angle is 33°.
- Boxed

Length			Weight per doz.	Shelf	
Inch	mm	Code No.	Cut No.	g	Pack
4	100	35025	00	255	12
4	100	35031	0	255	12

Half Round Files



- Used by tool and die makers, jewelers, model makers and home craftsman.
- · Half-round shape


- · Double-cut on both flat and half-round sides.
- · Taper in thickness and width to point.
- Boxed

Length			Weight per doz.	Shelf	
Inch	mm	Code No.	Cut No.	g	Pack
6	150	36533	2	539	12
6	150	36545	4	539	12



Needle Files

- Used primarily by jewellers, die makers, watchmakers and fine toolmakers.
- With round, knurled handles.

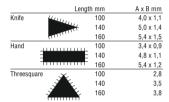


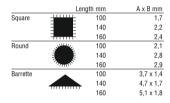



Assortments of 12 Shapes Packed in Protective Pouch

Len Inch	gth mm	Code No.	Cut No.	Weight per doz. g	Shelf Pack
4	100	T0014470402	2	116	1
5 ¹ / ₂	140	T0014470552	2	138	1
6 ¹ / ₄	160	T0014470600	0	148	1
6 1/4	160	T0014470602	2	150	1

	Length r	mm	A x B mm
Pillar		100	3,5 x 0,9
	***	140	4,8 x 1,1
		160	5,4 x 1,2
Halfround	VILLY,	100	3,8 x 1,1
		140	5,1 x 1,5
		160	5,6 x 1,7
Crossing	SALLEY.	100	3,5 x 1,4
		140	4,4 x 1,8
	, 1777 HILLO	160	5,1 x 2,0




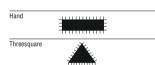





Assortments of 6 Shapes Packed in Protective Plastic Pouch

Len	gth			Weight	Shelf
Inch	mm	Code No.	Cut No.	g	Pack
$6^{1}/_{4}$	160	T0014471602	2	65	1









Needle Files

8 Individual Shapes, 12 Files in a Box

		Len	gth			Weight	Shelf
Shape		Inch	mm	Code No.	Cut No.	g	Pack
Pillar	<u> </u>	6 ¹ / ₄	160	T0014210600	0	108	12
		6 ¹ / ₄	160	T0014210602	2	96	12
Hand		6 ¹ / ₄	160	T0014220600	0	108	12
		6 ¹ / ₄	160	T0014220602	2	96	12
Halfround	ريكليور	6 ¹ / ₄	160	T0014230600	0	108	12
	***************************************	6 ¹ / ₄	160	T0014230602	2	108	12
Threesquare	*	6 ¹ / ₄	160	T0014240600	0	96	12
		6 ¹ / ₄	160	T0014240602	2	96	12
Square	*****	6 ¹ / ₄	160	T0014250600	0	84	12
		6 ¹ / ₄	160	T0014250602	2	84	12
Round	Julius II	6 ¹ / ₄	160	T0014260600	0	84	12
	Ellowing.	6 ¹ / ₄	160	T0014260602	2	84	12
Knife	инин,	6 ¹ / ₄	160	T0014270600	0	96	12
	THEFT	6 ¹ / ₄	160	T0014270602	2	96	12
Crossing	WILLIAM TO THE TOTAL TOTAL TO THE TOTAL TO T	6 ¹ / ₄	160	T0014280600	0	120	12
	A PARTICIPATION OF THE PARTICI	6 ¹ / ₄	160	T0014280602	2	120	12

Pillar Files



- · Rectangular in shape
- · Double-cut on 2 sides only
- Safe edges

- Tapered in thickness
- Similar in shape to hand files but only $\ensuremath{\mathcal{Y}}_3$ as wide.
- Boxed

Length			Weight per doz.	Shelf	
Inch	mm	Code No.	Cut No.	g	Pack
6	150	T39911	2	737	12
6	150	39923	4	737	12
8	200	T39935	0	1588	6
8	200	T39947	2	1588	6



Pillar Narrow Files



- · Rectangular shape
- Narrow
- · Double-cut on 2 sides only

- · Safe edges
- Similar to pillar files but are narrower for their length.
- · Royer

Length			Weight per doz.	Shelf	
Inch	mm	Code No.	Cut No.	g	Pack
6	150	T40076	0	567	12
6	150	T40088	2	567	12

Three Square Files



- Triangular in section with angles of 60°.
- · Double-cut on three sides, single-cut on edges.
- Taper to point and have sharp corners.
- Boxed

Ler	ngth			Weight per doz.	Shelf
Inch	mm	Code No.	Cut No.	g	Pack
6	150	T41498	2	737	12



Nicholson™ Curved Tooth Files

- Made on specially designed and improved Nicholson[™] machinery.
- Fitted for smooth, rapid work on cast iron, bronze, lead, babbit, aluminum, zinc, plastics and any steel up to the hardness of annealed tool steel.
- Pitch and rake designed to avoid pinning and to provide smoothest finish.
- Superior® milled tooth files.

Flexible Files (Without Tang)



- Ideal for smooth, rapid work on cast iron, bronze, lead, babbitt, aluminum, zinc, plastics and any steel up to the hardness of annealed tool steel.
- · Rectangular shape

- · Curved-cut
- Pitch and rake designed to avoid pinning and to provide smoothest finish.
- Boxed

Length		Code	No. of Teeth	Weight per doz.	Shelf
Inch	mm	No.	Per Inch/Cut	g	Pack
12	300	20138N	10/Standard	2495	6
14	350	20205N	12/Fine	3204	6

Milled Tooth Bodifiles



- Ideal for smooth, rapid work on cast iron, bronze, lead, babbitt, aluminum, zinc, plastics and any steel up to the hardness of annealed tool steel.
- Rectangular shape

- · Curved-cut
- Pitch and rake designed to avoid pinning and to provide smoothest finish.
- Boxed

Length		Code	No. of Teeth	Weight per doz.	Shelf	
Inch	mm	Туре	No.	Per Inch/Cut	g	Pack
14	350	50-908	20189N	8/Standard	3204	6



Flat Files - Rigid Type (With Tang)



- Ideal for smooth, rapid work on cast iron, bronze, lead, babbitt, aluminum, zinc, plastics and any steel up to the hardness of annealed tool steel.
- · Rectangular shape
- · Curved-cut

- · Rigid type with tang
- Pitch and rake designed to avoid pinning and to provide smoothest finish.
- Boxed

Ler	ngth	Code	No. of Teeth	Weight per doz.	Shelf
Inch	mm	No.	Per Inch/Cut	g	Pack
12	300	20342N	10/Standard	4224	6
14	350	20393N	8/Standard	6747	6

Super Shear®



- A double purpose milled curved tooth file different and exclusive with Nicholson™.
- · Rectangular shape
- · Curved-cut
- · Teeth cut in an off center arc to permit fast cutting.
- Wide industrial usage on flat and convex surfaces of aluminum, brass, babbitt, bronze, copper, magnesium, iron, annealed steel, soft metal alloys, plastics, hard rubber and hardwood.
- · Smooths as it roughs.
- Boxed

Length		Code	No. of Teeth	Weight per doz.	Shelf
Inch	mm	No.	Per Inch/Cut	g	Pack
10	250	21067N	12/Standard	2665	6
12	300	21118N	10/Standard	4224	6



Adjustable Flexible File Holder No. 25



- · For curved tooth files without tang.
- · Can be used with either 12" or 14" files.
- · Easily adjusted for curving file outward or inward.
- Boxed

	Code	Weight per doz.	Shelf
No.	No.	g	Pack
25	21272	907	1

Ergonomic File Handle



- 5 Interchangeable cushion inserts are designed to fit most popular files.
- Rubber-coated ergonomic shape for better comfort and control
- · Rear taper, wide middle and flared neck increases push force.
- Bagged

		Weight per Shelf Pack	Shelf
Code No.	Description	g	Pack
T0010000150	Ergonomic File handle and inserts	350	6

File Handles - Plastic



- Handle made of strong high-impact material, contoured to fit hand for straight, lathe and draw filing.
- · Non-slip textured finish for easier grip.
- · Bulk packed
- · Suitable for file:

No. 1: 6" files, 8" round and square

No. 2: 8" and 10" files, 6" threesquare and regular taper

No. 3: 12" files

Туре	Code No.	Description	Weight g	Shelf Pack
No. 1	T0010000116	File handle with insert	25	50
No. 2	T0010000118	File handle with insert	32	50
No. 3	T0010000120	File handle with insert	50	50



Wooden File Handles - Metal Ferruled

- Made from close grain hardwood with strong nickel-plated metal ferrules.
- · Varnished finish
- · Bulk packed



Length mm	Diameter mm	Code No.	For File Inch	e Length mm	Weight g	Shelf Pack
110	12	T0010000012	4	100	56	1
111	14	T0010000014	5	125	60	1
113	16	T0010000016	6	150	64	1
117	18	T0010000018	7	175	68	1
120	20	T0010000020	8	200	72	1
134	22	T0010000022	9	225	76	1
134	24	T0010000024	10	250	80	1
140	26	T0010000026	12	300	84	1
160	28	T0010000028	14	350	88	1

Sleeves for Files - Plastic

- · For files without handle.
- · With hang hole for easy storage.

Code No.	For File Inch	Length mm	Weight per doz. g	Shelf Pack
T0010000204	4	100	24	12
T0010000206	6	150	38	12
T0010000208	8	200	72	12
T0010000210	10	250	108	12
T0010000212	12	300	156	12

5 Piece Ergonomic File Set

- · Assortment of machinist's files.
- · With ergonomic, co-molded handle.
- Consist of Square, Round, Halfround, Hand and Threesquare.



Туре	Length Inch mn	n Cut	Code No.	Weight a	Shelf Pack
NFK1	8 20		T0012990800	750	6
NFK2	10 25	0 2nd cut	T0012991000	930	6



3 Piece Ergonomic File / Rasp Set





- · With ergonomic, co-molded handle
- · Consist of:

Hand File, Bastard, 8"/ 200 mm;
Round File, Bastard, 8"/ 200 mm;
Halfround Woodrasp, 2nd cut, 8"/ 200 mm;

Туре	Code No.	Weight in g	Shelf Pack
NFK6	T0012990820	588	6

4"/100 mm File Assortment



- · With wooden handle
- · Six files in metal box or in plastic pouch.
- Consist of: Hand, Warding, Half Round, Square, Round and Slim Taper

Len Inch	ngth mm	Packed	Cut	Code No.	Weight g	Shelf Pack
4	100	Metal Box	Bastard	T0012991410	150	1
4	100	Plastic Pouch	Bastard	T0012991411	110	1
4	100	Metal Box	2nd cut	T0012991420	150	1
4	100	Plastic Pouch	2nd cut	T0012991422	110	1
4	100	Metal Box	Smooth	T0012991430	150	1
4	100	Plastic Pouch	Smooth	T0012991433	110	1

Hobby Files



- Assortment of 6 miniature files with fine cut for intricate work.
- Consist of: Equaling, Half Round, Flat, Round, Square, and Threesquare
- · Handy vinyl case vacuum packed on hang up card.
- · Ideal for handycrafts and hobbies.

Len	gth		Code	Weight per Shelf Pack	Shelf
Inch	mm	Description	No.	g	Pack
5 ¹ / ₂	140	Assorted	42030	340	3



MultiMax Pro

- 14 tools in one
- · All stainless steel components
- · Adjustable / replaceable tool components
- · Blades open up from closed handles.
- Tool comes with nylon pouch that can be used in vertical or horizontal position on belt.
- 14 tools included:
- Needle-Nose / Regular Pliers
- Wire Cutter
- 2 Slotted Screwdrivers
- Phillips® Screwdriver
- Drop Point Blade
- Serrated Edge Blade
- Metric / English Ruler (measures up to 8"/20 cm)
- Lanyard Ring
- Can / Bottle Opener
- Metal / Wood File
- · Packed in coloured box



			Length wh	nen closed	Width whe	en closed	Weight	Shelf
Туре	Code No.	Description	Inch	mm	Inch	mm	g	Pack
NMP12	0010020265	MultiMax Pro	4	100	1 ³ / ₁₆	30	240	6



MultiMax Pro XL



- 15 tools in one
- · All stainless steel components
- · Adjustable / replaceable tool components
- · Blades open up from closed handles.
- Tool comes with nylon pouch that can be used in vertical or horizontal position on belt.
- 15 tools included:
- Large Plier Head
- Wire Cutter
- Wire Crimper
- Serrated Drop Point Blade
- 3 Slotted Screwdrivers (small, medium, large)
- Phillips® Screwdriver
- Can / Bottle Opener
- Lanyard Ring
- Metal / Wood File
- Metric / English Ruler
- Saw
- Awl
- · Packed in coloured box

			Length wh	en closed	Width wh	en closed	Weight	Shelf
Type	Code No.	Description	Inch	mm	Inch	mm	g	Pack
NMP15	0010020268	MultiMax Pro XL	$4^{1}/_{2}$	113	1 ³ / ₈	35	270	6



Spare Parts for MultiMax NMP12 and NMP15

· All stainless steel components

		Appli	ication	Shelf
Code No.	Description	NMP12	NMP15	Pack
237100	Awl		Χ	1
237101	Can/Bottle Opener	Х	Х	1
237102	File	Х	Х	1
237103	Drop Point Blade	Х		1
237104	Serrated Edge Blade	Х		1
237105	Lanyard Ring	Х	Х	1
237106	Combination Plier	Х		1
237107	Phillips® Screwdriver	Х	Х	1
237108	Slotted Screwdriver-Medium	Х	Х	1
237109	Slotted Screwdriver-Large	Х	Х	1
237110	Slotted Screwdriver-Small		Х	1
237111	Saw		Х	1
237112	Combination Plier		X	1
237113	Serrated Edge Blade		Х	1
T0010237099	Nylon Pouch E966	Х		1
T0010237098	Nylon Pouch E972		Х	1
T0055643600	Operating Instruction		Х	1
T0055618100	Operating Instruction	Х		1



Bi-Metaloy® Holesaws



- · Variable pitch design reduces vibration.
- 7° positive rake angle allows faster and easier cutting.
- Different gullet depths ensure optimal cutting results along with good chip clearance.
- Stronger base for optimal power transmission.
- Insert for electrical, pneumatic, manual and upright drills.
- Applications: steel, cast iron, brass, copper, aluminium, wood, concrete, plastics etc.
- Packed in a carton with a Euro-hang-up hole and full operating instructions.
- Holesaw's diameter 14 mm 152 mm, cutting depth: 32 mm.

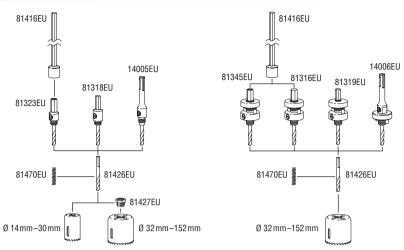
81155EU 16 1 81158EU 17 1 81161EU 19 1 81450EU 20 1 81164EU 21 1 81167EU 22 1 81170EU 24 1 81175EU 25 1 81179EU 29 1 8118EU 30 1 8119EU 33 1 8119FU 33 1 8119FU 35 1 81200EU 35 1 81200EU 36 1 8120EU 40 1 8121EU 40 1 8121EU 41 1 8121EU 43 1 8121EU 43 1 8122EU 43 1 8123EU 46 1 8123EU 46 1 8123EU 48 1 8123EU 48 1 8123EU 54 1 8123EU 54 <th>Type / Code No.</th> <th>Diameter in mm</th> <th>Shelf Pack</th>	Type / Code No.	Diameter in mm	Shelf Pack
81158EU 17 1 81161EU 19 1 81450EU 20 1 81164EU 21 1 81167EU 22 1 81170EU 24 1 81173EU 25 1 81179EU 27 1 81179EU 29 1 8118EU 30 1 8119FEU 32 1 8119FEU 33 1 8119FEU 35 1 81200EU 37 1 81209EU 38 1 81209EU 40 1 81212EU 41 1 81212EU 41 1 81215EU 43 1 81225EU 46 1 81225EU 48 1 81225EU 48 1 81225EU 48 1 81225EU 48 1 81226EU 48 1 81226EU 48 1 81226EU 48 1 81226EU 48 1 81236EU 54 1 81236EU 57 1	81152EU	14	1
81161EU 19 1 81450EU 20 1 81164EU 21 1 81167EU 22 1 81170EU 24 1 81173EU 25 1 81179EU 27 1 81182EU 29 1 81188EU 30 1 81191EU 33 1 81197EU 35 1 81200EU 37 1 81200EU 37 1 81212EU 40 1 81212EU 41 1 81212EU 43 1 81212EU 44 1 81212EU 44 1 81212EU 44 1 81212EU 48 1 8122EU 48 1 8122EU 48 1 8123EU 54 1 8123EU 54 1 8123EU 54 1 8123EU 54 1 8123EU 57 1	81155EU	16	1
81450EU 20 1 81164EU 21 1 81167EU 22 1 81170EU 24 1 81173EU 25 1 81176EU 27 1 81179EU 29 1 8188EU 32 1 81191EU 33 1 81197EU 35 1 81200EU 37 1 81200EU 38 1 81202EU 40 1 81212EU 40 1 81212EU 41 1 81212EU 41 1 81212EU 43 1 81212EU 43 1 81212EU 44 1 8122EU 48 1 8122EU 48 1 8122EU 51 1 8123EU 52 1 8123EU 54 1 8123EU 54 1 8123EU 57 1	81158EU	17	1
81164EU 21 1 81167EU 22 1 81170EU 24 1 81173EU 25 1 81176EU 27 1 81179EU 29 1 81182EU 30 1 81181EU 32 1 81197EU 33 1 81197EU 35 1 81200EU 37 1 81200EU 37 1 81212EU 40 1 81212EU 41 1 81212EU 41 1 81212EU 43 1 81212EU 43 1 81212EU 44 1 81212EU 48 1 8122EU 48 1 8122EU 48 1 8123EU 52 1 8123EU 54 1 8123EU 54 1 8123EU 57 1	81161EU	19	1
81167EU 22 1 81170EU 24 1 81173EU 25 1 81176EU 27 1 81179EU 29 1 81188EU 30 1 81191EU 33 1 81197EU 35 1 81200EU 37 1 81200EU 38 1 81212EU 40 1 81212EU 41 1 81215EU 43 1 81218EU 44 1 81218EU 44 1 81224EU 48 1 81227EU 51 1 81230EU 52 1 81233EU 54 1 81233EU 54 1 81236EU 57 1	81450EU	20	1
81170EU 24 1 81173EU 25 1 81176EU 27 1 81179EU 29 1 81188EU 30 1 81191EU 33 1 81197EU 35 1 81200EU 37 1 81200EU 38 1 81209EU 40 1 81212EU 41 1 81215EU 43 1 81218EU 44 1 81218EU 44 1 81224EU 48 1 81227EU 51 1 81220EU 52 1 81233EU 54 1 81233EU 54 1 81236EU 57 1	81164EU	21	1
81173EU 25 1 81176EU 27 1 81179EU 29 1 81182EU 30 1 81188EU 32 1 81191EU 33 1 81197EU 35 1 81200EU 37 1 81209EU 38 1 81212EU 40 1 81212EU 41 1 81215EU 43 1 81218EU 44 1 81224EU 48 1 81227EU 51 1 81230EU 52 1 81233EU 54 1 81233EU 54 1 81236EU 57 1	81167EU	22	1
81176EU 27 1 81179EU 29 1 8118EEU 30 1 8118EU 32 1 81191EU 33 1 81197EU 35 1 81200EU 37 1 81209EU 38 1 81212EU 40 1 81212EU 41 1 81212EU 43 1 81218EU 44 1 81455EU 46 1 81224EU 48 1 81227EU 51 1 81230EU 52 1 81233EU 54 1 81233EU 54 1 81236EU 57 1	81170EU	24	1
81179EU 29 1 81182EU 30 1 81188EU 32 1 81191EU 33 1 81197EU 35 1 81200EU 37 1 81200EU 38 1 81209EU 40 1 81212EU 41 1 81215EU 43 1 81218EU 44 1 81224EU 46 1 81224EU 48 1 81227EU 51 1 81230EU 52 1 81233EU 54 1 81236EU 57 1	81173EU	25	1
81182EU 30 1 81188EU 32 1 81191EU 33 1 81197EU 35 1 81200EU 37 1 81206EU 38 1 81209EU 40 1 81212EU 41 1 81215EU 43 1 81218EU 44 1 81224EU 46 1 81224EU 48 1 81227EU 51 1 81230EU 52 1 81233EU 54 1 81236EU 57 1	81176EU	27	1
81188EU 32 1 81191EU 33 1 81197EU 35 1 81200EU 37 1 81209EU 38 1 81209EU 40 1 81212EU 41 1 81215EU 43 1 81218EU 44 1 81224EU 46 1 81224EU 48 1 81227EU 51 1 81230EU 52 1 81233EU 54 1 81236EU 57 1	81179EU	29	1
81191EU 33 1 81197EU 35 1 81200EU 37 1 81209EU 38 1 81209EU 40 1 81212EU 41 1 81215EU 43 1 81218EU 44 1 81455EU 46 1 81224EU 48 1 81227EU 51 1 81230EU 52 1 81233EU 54 1 81236EU 57 1	81182EU	30	1
81197EU 35 1 81200EU 37 1 81209EU 38 1 81212EU 40 1 81215EU 41 1 81218EU 43 1 81218EU 44 1 81224EU 46 1 81227EU 48 1 81227EU 51 1 81230EU 52 1 81233EU 54 1 81236EU 57 1	81188EU	32	1
81200EU 37 1 81206EU 38 1 81209EU 40 1 8121EU 41 1 81215EU 43 1 81218EU 44 1 8125EU 46 1 81224EU 48 1 81227EU 51 1 81230EU 52 1 81233EU 54 1 81236EU 57 1	81191EU	33	1
81206EU 38 1 81209EU 40 1 81212EU 41 1 81215EU 43 1 81218EU 44 1 8125EU 46 1 81224EU 48 1 81227EU 51 1 81230EU 52 1 81233EU 54 1 81236EU 57 1	81197EU	35	1
81209EU 40 1 81212EU 41 1 81215EU 43 1 81218EU 44 1 8125EU 46 1 81224EU 48 1 81227EU 51 1 81230EU 52 1 81233EU 54 1 81236EU 57 1	81200EU	37	1
81212EU 41 1 81215EU 43 1 81218EU 44 1 81455EU 46 1 81224EU 48 1 81227EU 51 1 81230EU 52 1 81233EU 54 1 81236EU 57 1	81206EU	38	1
81215EU 43 1 81218EU 44 1 81455EU 46 1 81224EU 48 1 81227EU 51 1 81230EU 52 1 81233EU 54 1 81236EU 57 1	81209EU	40	1
81218EU 44 1 81455EU 46 1 81224EU 48 1 81227EU 51 1 81230EU 52 1 81233EU 54 1 81236EU 57 1	81212EU	41	1
81455EU 46 1 81224EU 48 1 81227EU 51 1 81230EU 52 1 81233EU 54 1 81236EU 57 1	81215EU	43	1
81224EU 48 1 81227EU 51 1 81230EU 52 1 81233EU 54 1 81236EU 57 1	81218EU	44	1
81227EU 51 1 81230EU 52 1 81233EU 54 1 81236EU 57 1	81455EU	46	1
81230EU 52 1 81233EU 54 1 81236EU 57 1	81224EU	48	1
81233EU 54 1 81236EU 57 1	81227EU	51	1
81236EU 57 1	81230EU	52	1
	81233EU	54	1
81239EU 59 1	81236EU	57	1
	81239EU	59	1



Type / Code No.	Diameter in mm	Shelf Pack
81242EU	60	1
81245EU	64	1
81248EU	65	1
81251EU	67	1
81460EU	68	1
81254EU	70	1
81257EU	73	1
81260EU	76	1
81263EU	79	1
81266EU	83	1
81269EU	86	1
81272EU	89	1
81275EU	92	1
81278EU	95	1
81281EU	98	1
81284EU	102	1
81287EU	105	1
81290EU	108	1
81296EU	114	1
81299EU	121	1
81302EU	127	1
81308EU	140	1
81314EU	152	1



Mandrels / Arbors for Bi-Metaloy® Holesaws



- The arbor and pilot drill come as a complete unit.
- Arbor with 8,5 mm shank for all Akku drill presses.
- Models 14005EU and 14006EU are to fit SDS chucks.
- 68 mm core drill for cavity wall outlets requiring flush edges.

Type / Code No.	Description	Shank size mm	Shelf Pack
81318EU	Arbor for holesaw Ø 14–30 mm	8,5 mm hexagonal shank solid	1
81323EU	Arbor for holesaw Ø 14–30 mm	11 mm hexagonal shank solid	1
81319EU	Arbor for holesaw Ø 32–152 mm	8,5 mm hexagonal shank solid	1
81316EU	Arbor for holesaw Ø 32–152 mm	11 mm hexagonal shank solid	1
81416EU	Extension, length 300 mm	11 mm hexagonal shank solid	1
14005EU	Arbor SDS Plus for holesaw Ø 14–30 mm	SDS Plus	1
14006EU	Arbor SDS Plus for holesaw Ø 32–152 mm	SDS Plus	1
81427EU	Adaptor for 81318EU and 81323EU		1
81475EU	Hole edge core drill for holesaw Ø 68 mm		1
81426EU	Pilot drill Ø 6,35 mm x 85 mm		1

- · Shank with lock nut, allows fixed mounting of the holesaw.
- Quick release mechanism allows for clean removal of the waste material, from the holesaw, following usage.

Type / Code No.	Description	Shank size mm	Shelf Pack
81345EU	Arbor for holesaw Ø 32-152 mm, with counter nut	11 mm hexagonal shank solid	1
81470EU	Quick release mechanism (spring) suitable for all Bi-Metaloy® holesaws		1

Hole Edge Core Drill



- · For fitting cavity wall outlets with exactly flush borders.
- · The ideal tool for every electrician.
- Resharpenable cutting edges guarantee long service life and all-purpose use.
- · Consist of:
 - 1 hole saw Bi-Metaloy® Ø 68 mm (81460EU)
- 1 mandrel / arbor 81316EU
- 1 hole edge core drill (81475EU)

Type / Code No.	Description	Shelf Pack
LSS683EU	Holesaw kit with edge core drill	1



Hard Metal Holesaws - Flat-Cut

· Design:

Hard metal-faced holesaws with ejection spring for manual- and upright drills, will cut anything. Can be used on all machinable materials. Sturdy construction guarantees high running precision. The special cut, ground axially and radially, ensures optimum cutting results along with good chip clearance. Resharpenable, long service life.

- Applications:
 Steel, stainless steel, glass fibre, aluminium etc.
- Flat-cut for material strength up to 4 mm and stainless steel up to 2 mm.
- · Packed in plastic box with hang-up hole.



Туре	Code No.	Diameter mm	Shank Diameter mm	Tank Thread	Shelf Pack
HM-F15,2	T0022015200*	15,2	10	PG9	1
HM-F16	T0022016000*	16	10	***	1
HM-F17	T0022017000*	17	10		1
HM-F18	T0022018000*	18	10		1
HM-F18,6	T0022018600*	18,6	10	PG11	1
HM-F19	T0022019000*	19	10		1
HM-F20	T0022020000*	20	10		1
HM-F20,4	T0022020400*	20,4	10	PG13	1
HM-F21	T0022021000*	21	10		1
HM-F22	T0022022000*	22	10		1
HM-F22,5	T0022022500*	22,5	10	PG16	1
HM-F23	T0022023000*	23	10		1
HM-F24	T0022024000*	24	10		1
HM-F25	T0022025000*	25	10		1
HM-F26	T0022026000*	26	10		1
HM-F27	T0022027000*	27	10		1
HM-F28	T0022028000*	28	10		1
HM-F28,3	T0022028300*	28,3	10	PG21	1
HM-F29	T0022029000*	29	10		1
HM-F30	T0022030000*	30	10		1
HM-F32	T0022032000*	32	10		1
HM-F33	T0022033000*	33	10		1
HM-F34	T0022034000*	34	10		1
HM-F35	T0022035000*	35	10		1
HM-F36	T0022036000*	36	10		1
HM-F37	T0022037000*	37	10	PG29	1
HM-F38	T0022038000*	38	10		1
HM-F40	T0022040000*	40	10		1
HM-F42	T0022042000*	42	10		1
HM-F44	T0022044000*	44	10		1
HM-F45	T0022045000*	45	10		1
HM-F47	T0022047000*	47	10	PG36	1
HM-F48	T0022048000*	48	10		1
HM-F50	T0022050000*	50	10		1
HM-F52	T0022052000*	52	13		1



			Shank	Tank	Shelf
Туре	Code No.	Diameter mm	Diameter mm	Thread	Pack
HM-F55	T0022055000*	55	13		1
HM-F60	T0022060000*	60	13	PG48	1
HM-F65	T0022065000*	65	13		1
HM-F70	T0022070000*	70	13		1
HM-F75	T0022075000*	75	13		1
HM-F80	T0022080000*	80	13		1
HM-F85	T0022085000*	85	13		1
HM-F90	T0022090000*	90	13		1
HM-F95	T0022095000*	95	13		1
HM-F100	T0022100000*	100	13		1
HM-F110	T0022110000*	110	13		1

^{*}Discontinued, while quantity lasts

Replacement drill

		For Holesaw	Diameter x Length	
Туре	Code No.	Diameter mm	mm	
HSS	T0022065200*	15-74	6 x 52	
HSS	T0022085200*	75 –150	8 x 52	
НМ	T0022165200*	15-74	6 x 52	
НМ	T0022185200*	75 – 150	8 x 52	

^{*}Discontinued, while quantity lasts

Hard Metal Holesaws - Deep-Cut



· Design:

Hard metal-faced holesaws for manual- and upright drills, will cut anything. Can be used on all machinable materials. Sturdy construction guarantees high running precision. The special cut, ground axially and radially, ensures optimum cutting results along with good chip clearance. Resharpenable, long service life.

- Applications:
 - Steel, stainless steel, glass fibre, aluminium etc.
- Deep-cut for cuts into pipes and curved surfaces, for material strength up to 4 mm and stainless steel up to 2 mm.
- · Packed in plastic box with hang-up hole.

			Shank	Shelf
Туре	Code No.	Diameter mm	Diameter mm	Pack
HM-T18	T0022018010*	18	10	1
HM-T20	T0022020010*	20	10	1
HM-T21	T0022021010*	21	10	1
HM-T22	T0022022010*	22	10	1
HM-T23	T0022023010*	23	10	1
HM-T25	T0022025010*	25	10	1
HM-T26	T0022026010*	26	10	1
HM-T27	T0022027010*	27	10	1
HM-T28	T0022028010*	28	10	1
HM-T30	T0022030010*	30	10	1
HM-T32	T0022032010*	32	10	1
HM-T33	T0022033010*	33	10	1



			Shank	Shelf
Туре	Code No.	Diameter mm	Diameter mm	Pack
HM-T34	T0022034010*	34	10	1
HM-T35	T0022035010*	35	10	1
HM-T37	T0022037010*	37	10	1
HM-T39	T0022039010*	39	10	1
HM-T40	T0022040010*	40	10	1
HM-T42	T0022042010*	42	10	1
HM-T43	T0022043010*	43	10	1
HM-T45	T0022045010*	45	10	1
HM-T46	T0022046010*	46	10	1
HM-T48	T0022048010*	48	10	1
HM-T49	T0022049010*	49	10	1
HM-T55	T0022055010*	55	13	1
HM-T60	T0022060010*	60	13	1
HM-T65	T0022065010*	65	13	1
HM-T70	T0022070010*	70	13	1
HM-T75	T0022075010*	75	13	1
HM-T80	T0022080010*	80	13	1
HM-T85	T0022085010*	85	13	1
HM-T90	T0022090010*	90	13	1

^{*}Discontinued, while quantity lasts

Replacement drill

Туре	Code No.	For Holesaw Diameter mm	Diameter x Lenth mm	
HSS	T0022067710*	16-60	6 x 77	
HSS	T0022081040*	61 – 100	8 x 104	
НМ	T0022167710*	16-60	6 x 77	
НМ	T0022181040*	61-100	8 x 104	

^{*}Discontinued, while quantity lasts



Holesaw Kits - Bi-Metaloy®

Professional Holesaw Kit



Type / Code No.	Description	Diameter mm	Shelf Pack
81433EU	Professional Holesaw Kit,	complete	1
includes:			
81155EU	Holesaw	16	
81161EU	Holesaw	19	
81167EU	Holesaw	22	
81173EU	Holesaw	25	
81179EU	Holesaw	29	
81188EU	Holesaw	32	
81197EU	Holesaw	35	
81206EU	Holesaw	38	
81218EU	Holesaw	44	
81227EU	Holesaw	51	
81245EU	Holesaw	64	
81260EU	Holesaw	76	
81323EU	Mandrel	-	
81316EU	Mandrel	-	
81426EU	3 Pilot Drills	6,35 / Length 85 mm	



Journeyman's Holesaw Kit



Type / Code No.	Description	Diameter mm	Shelf Pack
81429EU	Journeyman's Holesaw Kit,	complete	1
includes:			
81161EU	Holesaw	19	
81167EU	Holesaw	22	
81179EU	Holesaw	29	
81197EU	Holesaw	35	
81206EU	Holesaw	38	
81218EU	Holesaw	44	
81227EU	Holesaw	51	
81236EU	Holesaw	57	
81245EU	Holesaw	64	
81318EU	Mandrel	-	
81316EU	Mandrel	-	
81426EU	Pilot Drill	6,35 / Length 85 mm	

Maintenance Holesaw Kit



Type / Code No.	Description	Diameter mm	Shelf Pack
81430EU	Maintenance Holesaw Kit, co	mplete	1
includes:			
81167EU	Holesaw	22	
81173EU	Holesaw	25	
81179EU	Holesaw	29	
81188EU	Holesaw	32	
81206EU	Holesaw	38	
81318EU	Mandrel	-	
81427EU	Adaptor	-	



Electrician's Holesaw Kit



Type / Code No.	Description	Diameter mm	Shelf Pack
81431EU	Electrician's Holesaw Kit, co	omplete	1
includes:			
81167EU	Holesaw	22	
81179EU	Holesaw	29	
81197EU	Holesaw	35	
81218EU	Holesaw	44	
81227EU	Holesaw	51	
81245EU	Holesaw	64	
81323EU	Mandrels	-	
81316EU	Mandrels	-	
81426EU	Pilot Drill	6,35 / Length 85 mm	

Plumber's Holesaw Kit



Type / Code No.	Description	Diameter mm	Shelf Pack
81432EU	Plumber's Holesaw Kit, com	plete	1
includes:			
81161EU	Holesaw	19	
81167EU	Holesaw	22	
81179EU	Holesaw	29	
81206EU	Holesaw	38	
81218EU	Holesaw	44	
81236EU	Holesaw	57	
81318EU	Mandrel	-	
81316EU	Mandrel	-	
81426EU	Pilot Drill	6,35 / Length 85 mm	



Plumber's Holesaw Kit No. 2



Type / Code No.	Description	Diameter mm	Shelf Pack
81442EU	Plumber's Holesaw Kit No. 2	, complete	1
includes:			
81167EU	Holesaw	22	
81179EU	Holesaw	29	
81206EU	Holesaw	38	
81218EU	Holesaw	44	
81236EU	Holesaw	57	
81251EU	Holesaw	67	
81323EU	Mandrel	-	
81316EU	Mandrel	-	

Electrician's Holesaw Kit No. 1



Type / Code No.	Description	Diameter mm	Shelf Pack
81443EU	Electrician's Holesaw Kit N	lo. 1, complete	1
includes:			
81197EU	Holesaw	35	
81460EU	Holesaw	68	
81257EU	Holesaw	73	
81316EU	Mandrels	-	
81426EU	Pilot Drill	6,35 / Length 85 mm	
81475EU	Hole Edge Core Drill for H	olesaw Ø 68 mm	



Electrician's Holesaw Kit No. 2



Type / Code No.	Description	Diameter mm	Shelf Pack
81444EU	Electrician's Holesaw Kit No	. 2, complete	1
includes:			
81450EU	Holesaw	20	
81173EU	Holesaw	25	
81188EU	Holesaw	32	
81227EU	Holesaw	51	
81460EU	Holesaw	68	
81323EU	Mandrel	-	
81316EU	Mandrel	_	

Electrician's Holesaw Kit No. 3



Type / Code No.	Description	Diameter mm	Shelf Pack
81445EU	Electrician's Holesaw Kit No.	3, complete	1
includes:			_
81450EU	Holesaw	20	
81173EU	Holesaw	25	
81188EU	Holesaw	32	
81197EU	Holesaw	35	
81227EU	Holesaw	51	
81460EU	Holesaw	68	
81257EU	Holesaw	73	
81323EU	Mandrel	-	
81316EU	Mandrel	-	

4-in-1 Hacksaw Frame with Cushion Grip

- 4-in-1Hacksaw Frame comes complete with Bi-Metaloy® 18-tooth 12-inch hacksaw blade with High Speed Steel edge and 8" x ³/₄" x 0.035" High Speed Steel Bi-Metal reciprocal saw blade.
- Visible blade storage holds either standard hacksaw blade or reciprocal saw blade.
- · Cast aluminum construction for durability and light weight.
- Co-molded cushion grips at both ends of the saw add comfort and reduce slippage for better control.











1. General Use

2. Angle 45

3. Low Profile

4. Jab Sav

		Blade	Weight	Shelf
Code No.	Туре	Inch mm	g	Pack
80975EU	4-in-1, High Tension	12 300	1133	4

High Tension Hacksaw Frame

- · Quick changing blades.
- Adjustable crank handle for tension up to 30.000 PSI torque and micro-adjustment.
- · Spare blades can be stored inside frame.
- Blade can be positioned for 45° or 90° cutting.
- · End of frame can be used as a jab saw.



		Blac	le	Weight per Shelf Pack	Shelf
Code No.	Туре	Inch	mm	g	Pack
80956	High Tension Adjustable	12	300	903	1

General Purpose Hacksaw Frame

- Instantly adjustable for 10"/250 mm to 12"/300 mm blades.
- Adjusts 90° for vertical or horizontal cuts.



		Blade	Weight per Shelf Pack	Shelf
Code No.	Туре	Inch mm	g	Pack
80951	Adjustable	10 and 12 250 and 300	4196	10



Economy Hacksaw Frame



- Adjustable from 10"/250 mm to 12"/300 mm.
- Cuts to 2,75"/70 mm in depth.
- · For DIY and home use.

		Blade	Weight per Shelf Pack	Shelf
Code No.	Туре	Inch mm	g	Pack
80950	Adjustable	10 and 12 250 and 300	4196	10

Little-Nic® Utility Hacksaw



- · For professionals and homeowners.
- · Ergonomic cushioned handle.
- · Gets into small places, makes difficult cutting jobs easy.
- · Overall length 10"/254 mm, will fit into any tool box.
- · Uses any standard size hacksaw blade.
- Blister packed on attractive card with suggested uses on back.

		Blade	e	Weight per Shelf Pack	Shelf
Code No.	Packed	Inch	mm	g	Pack
80968	Carded	10	250	652	6

Jab Saw



- Special saw always needed for the difficult jobs: those narrow, hard-to-reach areas.
- Jab saw will work with any standard size hacksaw blade.
- Can replace worn blade easily: Untighten adjusting saw, remove worn blade and replace with a new Nicholson™ blade, re-tighten the adjusting screw.
- · A must for all tool boxes.

		Blad	е	Weight per Shelf Pack	Shelf
Code No.	Packed	Inch	mm	g	Pack
80969	Carded	10	250	1701	12



Bi-Metaloy® Hand Hacksaw Blades







- · Molybdenum alloy tool steel edge.
- · Tough flexible high carbon steel backing.
- · Lasts twice as long as high-speed steel.
- · Lasts up to ten times longer than carbon steel.
- · Operates 20% to 50% faster.
- · High tooth hardness and shock resistance.
- · Boxed: 100 blades per box.

	Set	Code	Len	ıgth	Teeth	Wi	dth	Gau	ige	Weight per 100 Boxed
Туре	Туре	No.	Inch	mm	Per Inch	Inch	mm	Inch	mm	kg
NF1218	Wavy	62723	12	304	18	1/2	12,70	0,025	0,65	2,050
NF1224	Wavy	62749	12	304	24	1/2	12,70	0,025	0,65	2,050
NF1232	Wavy	62776	12	304	32	1/2	12,70	0,025	0,65	2,050

Flexible High Speed Steel



- Flexible high speed steel.
- · Tempered to provide hard edge with flexible back.
- · Specially hardened to induce toughness.
- · Economy blade for sawing light to medium-hard materials.
- A good balance of wear resistance and mechanical shock absorbing properties.
- · Boxed: 100 blades per box.

	Set	Code	Ler	ngth	Teeth	Wi	dth	Gau	ge	Weight per 100 Boxed
Type	Type	No.	Inch	mm	Per Inch	Inch	mm	Inch	mm	kg
NM1812	Wavy	63400	12	304	18	1/2	12,70	0,025	0,65	2,050
NM2412	Wavy	63401	12	304	24	1/2	12,70	0,025	0,65	2,050



Hand Hacksaw Blade – Care and Servicing

Blade Breakage

- 1. Lack of tension. Tighten until taut.
- 2. Too much tension. Loosen slightly.
- 3. Cutting in awkward position. Use flexible type blades.
- 4. Jamming in cut. Hold work securely stock should fall free after cut. In soft material teeth may be binding because they are too fine.

Pinhole Breakage

- 1. Too much tension. Loosen slightly.
- 2. Worn pins causing pressure on eyeholes. Replace pins.

Rounded Teeth - Premature Wear

- Blade not cutting. Use slower stroke and apply heavier feed.
- 2. Dragging on return stroke. Lift saw.
- 3. Material too hard. Select proper blade.

Crooked Cutting

- 1. Too much pressure. Reduce feed.
- 2. Blade out of alignment. Check frame and blade tension.
- 3. Blade worn out. Replace.

Tooth Breakage

- 1. Teeth too coarse. Keep three teeth in the work.
- 2. Too much feed, teeth loading. Ease feed pressure.
- 3. Teeth too fine, clogging. Change to coarser tooth.
- 4. Starting cut on sharp corner. Reposition work.

General Tooth Recommendations

18 Tooth: For general shop use, when same blade is used on several jobs.

24 Tooth: For cross section $^{1}/_{16}$ "/1,58 mm $- ^{1}/_{4}$ "/6,35 mm such as pipe, angles, small drill rod.

32 Tooth: To cut stock up to $^{1}/_{16}$ "/1,58 mm such as light tubing, sheet metal, BX.

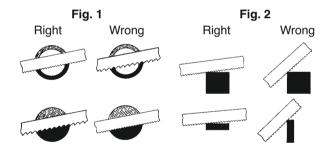
At least three teeth should be in contact with the work at all times.

Choose the Right Number of Teeth Per Inch

The sketches below (figure 1) show how coarseness of teeth affects blade efficiency. Speed varies according to material being cut and saw blade coarseness.

Starting the Cut

If possible, avoid starting cut on a sharp corner. When unavoidable, begin with light pressure and use a steady forward stroke. As many teeth as possible should be in contact with the cutting area and at least three teeth must be engaged. Note cutting angles shown below (figure 2).







Plumb[®]

Plumb® Table of Contents

Contents	Page No.
Quality Striking Tools – Introduction	158–159
Hammers	160–161
Plumb® Numerical Index	252

Safety tips

Hand tools are made in various types and sizes, degrees of hardness and different configurations for specific purpo ses. They should be carefully selected and used only for their intended purpose. Proper use of most types involves certain basic rules:

- Protect your eyes always wear safety goggles.
- Strike squarely avoid glancing blows.
- Always use a tool of suitable size and weight for the job.
- The striking face of a hammer should be approximately 3/8" larger in diameter than the struck face of a chisel, punch, etc.
- Replace immediately upon chipping or mushrooming of the face.
- · Never use a tool with a loose or damaged handle.
- Never use a grinding wheel for redressing a cutting edge or a striking face, use a file or whetstone and redress to original shape and contour.
- Never use a hammer, maul, or axe to strike another hammer, maul or axe.
- · Never use a tool with a dull cutting edge.

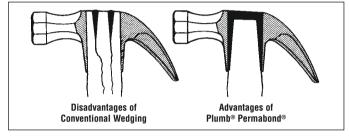
Quality Striking Tools

Since 1856 the quality of Plumb® tools has been recognized and preferred by tool users throughout the world. The special analysis steel used to make Plumb® tools is forged to close tolerance and heat treated to build in the toughness necessary to withstand impact. Extra care is then taken in hardening and tempering to make each part of the tool ready for the specific job it has to do.

You can be sure Plumb® tools have the toughness, durability and keenness to do the job. Plumb® tools are engineered for balance and exacting care is taken to assure the head is "hung" on the handle at the right angle. This built-in balance gives Plumb® tools extra driving power. They swing easy – hit hard.

Permabond® Chemical Bonding Process

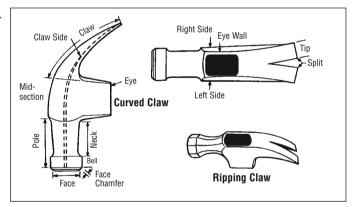
Permabond® is a red-colored chemical weld used in Plumb® tool eyes to join head and handle together. Chemical bonding process replaces conventional wedging which splits wood, allowing moisture to swell and shrink the handle and eventually loosen the head. Permabond® chemical bonding process seals moisture out, forming a bond so tight it takes approximately 2 tons of pressure to pull it apart. Permabond® chemical bonding process is used on all nail hammers, except one-piece hammers, and is a visible plus with homeowners and tradesmen.



Nail Hammers

- Face radius and chamfer are designed to provide a hard striking face.
- · Mid-section is resilient, yet extra strong.
- Claws are tough, sturdy; edges are beveled, with uniform taper and bite.
- With proper use, safety is enhanced by the double tempering process for the striking face and claw.

Nail hammers are made in two patterns; curved claw and straight or ripping claw. The face is slightly crowned with the edges beveled, although certain heavy-duty patterns may have checkered faces designed to reduce glanc-ing blows and flying nails. Handles may be wood, solid steel, or fiberglass. Solid steel and fiberglass are generally furnished with rubber-type grips.



Handles

Plumb® developed and introduced the fiberglass handle in 1955. It can't rust, rot or corrode, and despite its light weight, it has astonishing strength. Plumb® introduced a new jacketed fiberglass and nylon handle in 1997. Tests on a Tinius-Olsen testing machine have shown that with more than 450lbs of applied load, a Plumb® fiberglass handle won't break. With its smart looking and resilient cushion grip fitted to its fiberglass handle, this line has the look of a winner.

Schematic diagram of flexural strength test. Note that load is applied to tool handle in the same manner as it would be applied by user in withdrawing a nail.





Nail Hammer Warning

Warning - Wear Safety Goggles - User and Bystander





Nail hammers are designed for driving and pulling common, unhardened nails only, and for ripping apart wooden structures. Never strike one hammer with or against another hammer or other hardened objects as the face may chip, possibly resulting in eye or other serious injury. Replace any tool immediately upon chipping, mushrooming or other damage.

Premium Curved Claw



- · High-luster, full-polished finish.
- · Octagon-shaped neck.
- Virtually unbreakable fiberglass handle: solid fiberglass core covered with a molded nylon jacket to resist breakage due to overstrike.
- Contoured handle for increased comfort and reduced fatigue.
- Enlarged handle base for butting material.
- New grip material reduces handle slickness.
- · Factory balanced for maximum striking power.
- Permabond® construction between head and handle.

Code	Head Weight		Overal	Overall Length Shelf Pa		Shelf Pack Weight Shelf		
No.	0Z	kg	Inch	mm	lb	kg	Pack	Face
11400N	20	0,567	13	330	8,0	3,630	4	Polished
11402N	16	0,454	13	330	6,8	3,080	4	Polished

Solid Steel Anti-shock Premium Curved Claw



- Patent Pending anti-vibration shock absorbing technology.
- Anti-vibration feature absorbs shock and minimizes muscle fatigue.
- 1-Piece forged solid steel construction.
- Co-molded contoured handle for increased comfort and control.
- · High-luster, full polished finish.
- · With magnetic nail starter

Code	Head	Weight	Overall Length		Shelf Pa	ck Weight	Shelf	
No.	0Z	kg	Inch	mm	lb	kg	Pack	Face
SS16CN	16	0,454	12,875	327	7,08	3,210	4	Polished
SS20CN	20	0,567	13,750	349	7,87	3,570	4	Polished




Fiberglass Brick Hammers

- Forged head
- · Polished face, chamfer, bit, back and sides.
- · Fiberglass handle with comfortable cushion grip.
- Permabond® construction between head and handle.
 11/8" (29 mm) wide bit on 24oz. (680 mm).



Code	Head	Weight	Overall	Length	Shelf Pa	Shelf	
No.	0Z	kg	Inch	mm	lb	kg	Pack
T11421	24	0,680	13	330	9,2	4,170	4

Notes





H.K.Porter®

H.K.Porter®

H.K.Porter® Table of Contents

Contents	Page No.
Tips to Easier, Safer Cutting	165
Cutter Selector – Hand Operated Tools	166
Jaw Designs and Cutting Blades	167
Hand Operated Cutters, Center Cut	
and Clipper Cut Types	168–171
Nutsplitter	172
Hand Operated Cutters, Shear Type	173–174
Hand Operated Swaging Tool	174
Hand Operated Cutters, Small, Miscellaneous	175
Steel Strap Cutters	176
Cable Cutters, Ratchet and Non-Ratchet	177–179
Pneumatic Cutters	180
H.K.Porter® Numerical Index	253

Tips to Easier, Safer Cutting

- a. When heavy cutting is involved, it is less strenuous to hold one handle of the tool on the ground using foot pressure. This permits the cutting force to be applied to the upper handle, makes the cutting position less awkward, and utilizes body weight. This allows more power to be transferred tothe cutting edges.
- b. Use the correct cutting tool for the type, size, and hardness of the metal to be cut.
- c. Keep cutter jaws at right angles to piece being cut. Cutting diagonally may twist jaws.
- d. Do not twist or pry with tool while cutting.
- e. Do not exceed the full cut on a material whose hardness is unknown. Test hardness with slow pressure to see if material is being cut. The size of the metal you are cutting is not as important as its hardness.
- f. Do not exceed the cutter capacity that is marked on the jaw of the tool or its rating capacity in this catalog.
- g. Keep jaw bolts tight and joints oiled at all times.
- h. Maintain the original jaw bevel angles when sharpening out of line or chip cutting edges.



Safety Do's and Dont's

Wear your gloves and safety glasses at all times!

Do wear safety shoes.

Do remove oil or grease from your hands, from tools and from the floor and area where you will be working.

Do remember that metal flies when cut. The harder the metal, the farther it will fly.

Do warn those in the area when you intend to use a cutter and protect your fellow workers from flying metal.

Do use all tools as recommended.

Don't attempt to use a cutting tool, hand or power, until you fully understand its use.

Don't forget that metals may fly and cause injury.

Don't use cutters for any application except those listed in this catalog.

Don't use H.K.Porter® cutters on energized circuits, wire, or cable.

Safety Precautions



Indicates a high probability that death, severe bodily injury or major property damage could result.



Hard metals may snap off or fly through the air when cut. Always wear safety glasses and warn workers nearby to prevent them from being injured from flying metal. To prevent injury from flying metal, take precautions such as wrapping a cloth or rag around the cutting jaws so metal pieces can not fly.



Is serious but less inevitable. There is some probability that death, severe bodily injury or property damage could result.



Is less serious but still demands attention. Indicates a hazard which may result in minor injury or property damage.



The "Safety Alert Symbol" is used to call attention to instructions concerning personal safety. Watch for this symbol, it points out important safety precautions. It means: "ATTENTION! Stay alert, personal safety may be in danger!" Read the message that follows this symbol and be alert to the possibility of personal injury or death resulting from misuse.

The use of any industrial tool may present hazards which can result in serious injury or death. The H.K.Porter® tools listed in this catalog are not exceptions to this rule.

READ AND UNDERSTAND ALL DIRECTIONS BEFORE OPERATING ANY H.K.PORTER® MANUAL OR PNEUMATIC TOOL.

H.K.Porter®

Cutter Selection

BARS, FLAT	CABLE, PRESTRESSED	NUT SPLITTING	WIRE, FENCE
BARS, ROUND	CABLE, RUBBER COVERED	PADLOCK HASPS	WIRE, GUY
BARS, SQUARE	CABLE, SOFT, LARGE	PIPE, PVC	WIRE, HOT
BOLTS, RODS, SCREWS, RIVETS	CABLE, STEEL	PLASTIC, FIBER	WIRE, COPPER
CABLE (ACAR)	CHAIN	ROD REINFORCING	WIRE, MESH
CABLE (ACSR)	CHAIN, HARD ALLOY	ROD STRAIGHTENER	WIRE ROPE
CABLE, ALUMINUM	EHS GUY STRAND	STRAPPING STEEL	WIRE SHELVING
CABLE COMMUNICATIONS	METALS, HARD	TIRE CHAINS	WIRE, SOLID
CABLE, COPPER	METALS, MEDIUM HARD	TRUCK TIRE BEADS	WIRE, SPRING
CABLE, LEAD COVERED	METALS, SOFT	WIRE, BOX BINDING	WIRE, STAINLESS STEEL
CABLE, POWER	NAILS, COTTER PINS	WIRE, ELECTRIC	WROUGHT IRON

1. What is the material to be cut?

(See above chart)

2. What size is the material to be cut?

Capacities of all hand-operated cutters are shown opposite each catalog listing. Power tool capacities are shown in the Power Tool Selector chart. Do not exceed listed capacities.

3. How hard is the material to be cut?

Many of the materials illustrated in the chart above are made in varying degrees of hardness. The maximum hardness ratings that each hand and power tool is designed to cut are shown under each tool in this catalog.

Extra Hard Metals:

Up to Brinell 455 / Rockwell C48

Hard Metals:

Up to Brinell 400 / Rockwell C42

Medium Hard Metals:

Up to Brinell 300 / Rockwell C31

Soft Metals:

Up to Brinell 200 / Rockwell C15

4. Will numerous or few cuts be made in a day?

The frequency of cuts to be made should be taken into consideration when choosing a cutter. HKP manufacturers inexpensive hand cutters for light-duty work, heavy-duty cutters for tougher jobs, and hydraulic and pneumatic cutters for extremely hard materials and production cutting.

5. Is speed a factor in the cutting?

Choose the proper cutter to fit the job requirements, whether an occasional cut is called for or fast, continuous, industrial production cutting.

Still not sure?

Send material samples to:

Cooper Tools GmbH

Carl-Benz-Str. 2

74354 Besigheim, Germany

Attn: HKP Test Material


Note: Provide answers to as many of the questions as possible.



WARNING

- · Always wear safety glasses/goggles when cutting.
- Cut in a safe area; consider the safety of others in the immediate area.
- The harder the material being cut, the likelier it is to become airborn during cutting.
- Use tools correctly! (Refer to "Engineering Information" section of this catalog)
- Use the correct tool for the work being performed.
- Maintain tools, power supplies, and hoses in safe working condition.

Quality Features of H.K.Porter® Cutters



Jaw Designs

There are four basic jaw designs. They are engineered to give long, trouble-free life and the most efficient cutting of the materials which they are designed to cut.



ANGULAR JAWS 30° offset jaws have

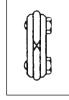
30° offset jaws have clipper-cut blades, designed for cutting close or flush to a surface. Cuts soft or medium-hard material.

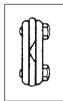




ALL-PURPOSE JAWS

Can have centeror clipper-cut blades used for broad cutting applications.

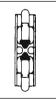






SHORT-NOSED JAWS

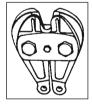
Center-cut, carbidetipped blades for cutting hard- and non-alloy chains and padlock hasps.

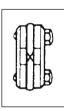




HEAVY-DUTY STRAP JAWS

Straps keep the cutting edges aligned under the most demanding applications.





Cutting Blades

Four different cutting blade styles are available for specific types or broad ranges of cutting applications.



CENTER-CUT BLADES

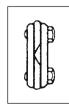
Slightly rounded cutting edges, beveled on both sides, broaden cutting applications.





CLIPPER-CUT BLADES

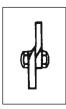
Blades are beveled on only one side for smooth flush cuts that are close to workpiece.





SHEAR-CUT BLADES

Designed to cut coarse- or finestrand cable with minimal strand distortion.

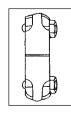






END-CUT BLADES

Blades are at right angles to handles for easier handling and "head-on" close cutting of materials.





Industrial Grade, Center Cut Cutters



- · General plant maintenance tool.
- Drop-forged, precision ground, alloy tool steel jaws with center-cut blades.
- · Cuts soft, medium, or hard materials.
- Maximum hardness of material to be cut: Brinell 455 / Rockwell C48
- · Lockplate keeps jaws from loosening.
- Toggle joints turn 50 lbs. (23 kg) hand pressure to 4000 lbs. (1.814 kg) cutting pressure.
- · Screw-type adjustment realigns edges.
- · Steel handles with rubber grips.

Code	Appro Weig		Ler	1gth	Soft and Hard Mard (Up to Bri Rockwe	aterials inell 300,	(Up to B	aterials rinell 455, ell C48)	Replacement Cutterhead	Replacement Jaws (Pair)
No.	lbs	kg	Inch	mm	Inch	mm	Inch	mm	Code No.	Code No.
1490MC	2 3/4	1	14	356	⁵ /16	8	³ / ₁₆	5	1413C	1412C
0090MC	3 1/2	2	18	457	3/8	10	1/4	6	0013C	0012C
0190MC	5 ¹ / ₄	3	24	610	⁷ /16	11	⁵ /16	8	0113C	0112C
0290MC	8 1/2	4	30	762	1/2	13	3/8	10	0213C	0212C
0390MC	12 ⁷ / ₈	6	36	914	^{9/} 16	14	⁷ / ₁₆	11	0313C	0312C
0590MC	17 ¹ / ₈	8	42	1067	¹¹ / ₁₆	18	1/2	13	0513C	0512C

General Purpose Center Cut Bolt Cutters



- · Series 2000 Bolt Cutter
- Drop-forged jaws with center-cut blades.
 Heat treated for wear resistance and long cutting life.
- · Cuts soft, and medium/hard materials.
- Maximum hardness of material to be cut: Brinell 300 / Rockwell C31
- Toggle joints turn 50 lbs. (23 kg) hand pressure to 4000 lbs. (1.814 kg) of cutting pressure.
- Precision cast, 1-piece, aluminum alloy handles with rubber grips.

Code No.	• •	rox. ight kg	Le: Inch	ngth mm	(Up to Br	aterials inell 200, ell C15) mm	(Up to B	laterials rinell 300, ell C31) mm	Replacement Cutterhead Code No.
1490AC	1,7	0,800	14	356	⁵ /16	8	1/4	6	1413AC
0090AC	2,4	1,100	18	457	3/8	10	⁵ /16	8	0013AC
0190AC	4,0	1,800	24	610	⁷ /16	11	3/8	10	0113AC



Center Cut - Mesh Cutters

· Mesh cutter with tubular steel handles.



Туре	Code No.	Weight kg	Length mm	Cuts up to Rockwell HRC 40/mm
800MS	T0130000800	2,900	800	8 2 x 7

Replacement cutterheads

813MS T0130000813 for Cutter 800MS

Boltcutter BC Series

- The Boltcutter Series BC from H.K.Porter® for D.I.Y. and professionals.
- A special blade design "clipper cut" allows to make flush cuts.
- Cuts soft and medium / hard materials.
- · Robust construction with steel handless and PVC grips.
- Cutterheads made of special alloyed steel.



Туре	Code No.	Weight kg	Length mm	Cuts up to HRC 22/mm	HRC 44/mm
BC340	T0131000320	0,900	340	6	5
BC400	T0131000400	1,000	400	7	6
BC450	T0131000450	1,600	450	10	7
BC610	T0131000610	2,300	610	11	9
BC800	T0131000800	4,400	800	13	11
BC900	T0131000900	4,700	900	15	13

Replacement cutterheads

BC313	T0131000313	for Cutter BC340
BC413	T0131000413	for Cutter BC400
BC453	T0131000453	for Cutter BC450
BC613	T0131000613	for Cutter BC610
BC813	T0131000813	for Cutter BC800
BC913	T0131000913	for Cutter BC900



Industrial Grade, Clipper Cut Cutters



- All-purpose jaws with clipper-cut blades for close or flush cutting.
- · Not for cutting hard materials.
- Maximum hardness of material to be cut: Brinell 300 / Rockwell C31
- · Lockplate keeps jaws from loosening.
- Toggle joints turn 50 lbs. (23 kg) hand pressure to 4000 lbs. (1.814 kg) cutting pressure.
- · Screw-type adjustment realigns edges.

Code	Appı Weiç	ght		igth	Hard Ma (Up to Bri Rockwe	nell 200, II C15)	Hard Ma (Up to Bri Rockwe	inell 300, ell C31)	Replacement Cutterhead
No.	lbs	kg	Inch	mm	Inch	mm	Inch	mm	Code No.
1490MNE	2 3/4	1	14	356	⁵ /16	8	1/4	6	1413NE
0090MNE	3 ¹ / ₂	2	18	457	3/8	10	⁵ /16	8	0013NE
0190MNE	5 ¹ / ₄	3	24	610	⁷ /16	11	3/8	10	0113NE
0290MNE	8 ¹ / ₂	4	30	762	1/2	13	⁷ / ₁₆	11	0213NE
0390MNE	12 ⁷ / ₈	6	36	914	^{9/} 16	14	1/2	13	0313NE

Angular Style Cutters

For Soft and Medium Hard Metals to 1/2" (13 mm)



- Angular-style jaws with clipper-cut blades, have a 30° offset to keep work in view and hands clear of work surface while cutting.
- · Cuts soft and medium materials.
- Maximum hardness of material to be cut: Brinell 300 / Rockwell C31

Code No.	Appr Wei Ibs		Lei Inch	ngth mm	Ferrous IV	el & Non- letals Up to Rockwell C15 mm	Up to B	Hard Metals Brinell 300, well C31 mm	Replacement Cutterhead Code No.
1490MAF	3	2	14	356	⁵ /16	8	1/4	6	1413AF
0190MA	5 ¹ / ₂	3	24	610	⁷ /16	11	3/8	10	0113A
0390MA	13 ¹ / ₈	6	36	914	⁹ /16	14	1/2	13	0313A

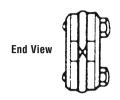


Center Cut

Heavy Duty Cutters

- Recommended for the most demanding hand cutting applications.
- · Heavy-duty straps support the jaws.
- Maximum hardness of material to be cut: Brinell 455 / Rockwell C48
- · Lockplate keeps jaws from loosening.
- Toggle joints turn 50 lbs. (23 kg) hand pressure to 4000 lbs. (1.814 kg) cutting pressure.
- Screw-type adjustment realigns edges.
- · With tubular steel handles.



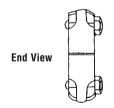


Code	Appro Weigh		Len	Replacement Cutterhead			
No.	lbs	kg	Inch	mm	Inch	mm	Code No.
0190MCX	5 ¹ / ₂	3	24	610	⁵ /16	8	0113CX
0290MCX	9 1/4	4	30	762	3/8	10	0213CX
0390MCX	14 ¹ / ₈	7	36	914	⁷ /16	11	0313CX
0590MCX	18 ¹ / ₄	8	42	1067	1/2	13	0513CX

End Cut Nipper

- End-cut blades are at right angles to handles for easier handling and head-on, close cutting in confined spaces.
- · Cuts soft materials
- Maximum hardness of material to be cut: Brinell 200/Rockwell C15
- · Lockplate keeps jaws from loosening.
- Toggle joints turn 50 lbs. (23 kg) hand pressure to 4000 lbs. (1.814 kg) cutting pressure.
- Screw-type adjustment realigns edges.
- · Cutterhead 0113E available





Code	Approx. Weight Length					Steel, us Material	Wrought Iron		Soft Bolts, Rivets Screws, Wire	
No.	lbs	kg	Inch	mm	Inch	mm	Inch	mm	Inch	mm
0190ME	5 ³ / ₈	3	24	610	⁵ /16	8	⁵ /16	8	⁵ /16	8



Nut Splitter

Splits Nuts up to 3/4" (19 mm), RC15



- · Removes rusted or frozen nuts.
- · Center-cut blades
- Blades swivel 360° for ease in splitting hard to reach nuts.
- · Black-oxide, rust-resistant finish.
- · Plastisol-coated handle
- Place blades across nut at 90° angles, turn power screw with impact or hand wrench to split nuts.
- · Doesn't injure bolt or thread, splits both sides of nut at once.

Code	Approx. We	eight	Leng	th		Replacement Blade (1 each)
No.	lbs	kg	Inch	mm	Capacity	Code No.
1390PQ	3 ¹ / ₈	2	11 ³ / ₄	299	Cuts nuts up to $^{3}/_{4}$ " (19 mm) across flats	1317PQ

Handklip® Cutter



- Parrot-beak jaw with center-cut blades, to grasp wire and staples.
- Cuts wire, cable, and light chain, up to ³/₁₆" (4,8 mm) diameter, soft and med. hard metals up to ¹/₄" (6,4 mm) diameter, and medium hard chain link.
- Maximum hardness of material to be cut: Brinell 300 / Rockwell C31
- · Screw-type adjustment realigns edges.
- · 1-handed operation
- · Toolbox and pocket size
- Does NOT meet MIL-SPEC, customer service will provide information on MIL-SPEC tools.

Code		rox. ight	Length	l	Soft and Medium Hard Materials
No.	0Z	kg	Inch	mm	Inch mm
0690C	13	0,500	9	229	³ / ₁₆ 5

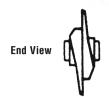


Shear Type Hand Operated Cutters

- Lightweight, rugged cutter
- Drop-forged, alloy tool steel jaws with shear-cut blades.
- Cuts copper or aluminum, power and communications cable.
- · Fiberglass handles for 2-handed control.

Power and Communications Cable Cutters





Code No.	Appro Weig Ibs		Lenç Inch	jth mm	Copper Power Cable	Aluminum Power Cable	Communi Cable Inch		Replacement Cutterhead Code No.
0290FCS	4 1/2	2	$25^{1}/_{2}$	648	500 MCM	750 MCM	1 ³ / ₈	35	0213CSS
0390FCS	6	3	32	813	750 MCM	1200 MCM	1 ³ / ₄	44	0313FCS



Shear Type Cable Cutters



- Notched, shear-cut blades hold and lock cable in cutting position.
- Cuts steel cable, coarse- or fine-stranded cable, or wire rope with minimal distortion.
- Toggle joints turn 50 lbs. (23 kg) hand pressure to 4000 lbs. (1.814 kg) cutting pressure.
- · Screw-type adjustment realigns edges.

Code No.	Appr Weig Ibs		Leng Inch	gth mm		ire pe mm		tainless Cable mm	Aird Cal Inch		Replacement Cutterhead Code No.
1490MTN	$2^{3}/_{4}$	1	14	356	1/4	6	1/4	6	1/4	6	1413TN
0190MTN	5	2	24	610	3/8	10	3/8	10	3/8	10	0113TN
0390MTN	12	6	36	914	5/8	16	5/8	16	5/8	16	0313TN
0590MTN	17	8	42	1067	3/4	19	3/4	19	3/4	19	0513TN

Swaging Tool



- · For crimping cable ferrules and stops.
- Strap cuts wire rope to ¹/₄" (6,4 mm).

Code	Approx. Weight		Length	Capacity		
No.	lbs	kg	Inch mm	Inch mm		
0190NSL	7	3	25 635	$^{1}/_{16} - ^{3}/_{16}$ " 1,6 – 4,8		

Communications Cable Cutters



- Shear-cut blades give clean, sharp cut with minimal distortion.
- Cuts lead- and rubber-covered communications cable only.
- Do NOT cut hard cable, ACSR, self-supporting strand, or steel.

Code	Appr Weig		Len	gth	Communi Cable (Replacement Handle/Blade Assy
No.	lbs	kg	Inch	mm	Inch	mm	Code No.
0190CSP	5 ¹ / ₄	3	23 ¹ / ₂	597	1	25	0119CSP
0390CSP	10 ³ / ₄	5	37	940	2 ¹ / ₄	57	0319CSS



Compact, Electric Cable Cutter

- · High-leverage jaws with shear-cut blades.
- · Do NOT cut steel or ACSR.
- · Plastic covered, non-slip grips.
- · Compact cutter fits into most tool pouches.
- · NOT an insulated tool.
- · Blister packed for easy point-of-purchase display.



Code	Approx	. Weight	Length		Copper Aluminum
No.	lbs	kg	Inch	mm	Cable mm Cable mm
0890CSJ	1	0,454	9 1/2	241	2 4

Pocket Wire Rope and Cable Cutter

- · Top-quality, pocket-size cutter
- · Shear-cut blades
- Excellent cutter for $^{3}/_{16}$ " (4,8 mm) hard $^{-1}/_{4}$ " (6,4 mm) soft wire rope or cable, piano wire, or aircraft cable.
- · Packaged for easy point-of-purchase display.



Code	Approx. Weight		Length		Cable Capacity		Rod Ca	Rod Capacity	
No.	lbs	kg	Inch	mm	Inch	mm	Inch	mm	
0690TN	1	0,454	7 1/2	190	³ / ₁₆	5	3/32	2,4	

Wire Cutter

- · Center-cut blades
- Cuts mild steel (Brinel 140) (80.000 PSI) to $^{5}/_{32}$ " (4 mm) diameter
- Cuts hard steel (HRC 44) (208.000 PSI) to ³/₃₂" (2,4 mm) diameter



Code	Approx.	Approx. Weight		Length		Mild Steel Diameter		Hard Steel Diameter	
No.	lbs	kg	Inch	mm	Inch	mm	Inch	mm	
PWC9	0,5	0,300	8 1/2	216	5/32	4	3/32	3	



Steel Strap Cutter



- · Sheer-cut blades give clean, smooth, easy cuts.
- · Lower jaw slides under the tightest strapping or staple.
- · Workhead has black oxide, rust-resistant finish.
- Cuts steel strap up to 3/4" (19 mm) wide.
- Spring action handles with Plastisol® grips open jaws automatically before and after each cut.
- · HKP's most popular strap cutter model.

Code	Approx	. Weight	Len	gth	Flat Steel	Strap	Round Ste	Round Steel Tie Wire	
No.	lbs	kg	Inch	mm	Inch	mm	Inch	mm	
0990T	1	0,550	9	229	$^{3}/_{4} \times 0.035$	19 x 1	0,080	2	

Steel Strap Cutter

Cuts Steel Strap up to 1 ¹/₄" (32 mm)



- · Sheer-cut blades
- · Workhead has black oxide, rust-resistant finish.
- 1-handed operation gives extra leverage for continuous cuts of wide steel strap, quickly and cleanly.
- · Cushion grip handles.

Code	Approx.	Weight	Lengti	h	Flat Steel S	Flat Steel Strap		
No.	lbs	kg	Inch	mm	Inch	mm		
1290G	1 ¹ / ₂	0,775	12	305	$1^{1}/_{4} \times 0,050$	32 x 1		

Heavy Duty, Steel Strap Cutter

For Strap to 2" (51 mm)




- · Sheer-cut blades
- · Cuts heavy steel strapping up to 2" (51 mm).
- Excellent for pallets, loading and unloading freight cars, trucks, and ships.
- · Long-handled, goose neck, 2-hand operated cutter.
- · Keep hands away from cutting area.

Code	Approx.	Weight	Lengt	th	Flat Steel	Flat Steel Strap		
No.	lbs	kg	Inch	mm	Inch	mm		
2690GP	7	3	24	610	2 x 0,050	51 x 1		



Compact Ratcheting Cable Cutter

- · Compact, lightweight cutter, for confined spaces.
- Ratchet-type jaws with shear-cut blades grip and hold while moderate pumping action cuts cable.
- · Leaves no burrs or sharp edges.
- · Both blades cut.
- · Fiberglass handles with non-slip, plastic grips.
- · Cutter has self-lubricating ratchet and only 6 moving parts.
- Note: MCM capacity does not include cable insulation, MCM capacity equates to conductor size only.



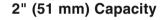


Code	Approx. V	/eight	Leng	ıth	Copper	Aluminum	Communicati	on Cable
No.	lbs	kg	Inch	mm	Cable	Cable	Inch	mm
6990FS	3 1/2	2	14	356	500 MCM/240 mm ²	795 MCM/425 mm ²	1 ³ / ₁₆	30


^{*}Do Not Cut EHS guy wire

Ratchet Type, Soft Cable Cutter

- Jaw keeper prevents jaws from spreading while under heavy load.
- Cuts copper and aluminum communications and power cable in sizes up to 2" (51 mm), including rubber or lead covered cable.
- · Improved heavy duty jaw design.
- · Built for tough conditions.
- Ratchet mechanism provides as much as 5 times mechanical advantage over manual cutters.
- Cuts all types of copper and aluminum cables up to 2500MCM.







Code	Approx. Weight		Len	igth	Copper and Cable, All	Replacement Cutterhead	
No.	lbs	kg	Inch	mm	Inch	mm	Code No.
8690FSK	3 1/2	4	$27^{1}/_{2}$	700	2	51	8613FSK



Ratchet-type, Soft Cable Cutters



- Jaws with shear-cut blades, have special pivoting handle to allow cutterhead to be opened to maximum width independent of handle position.
- Cuts copper and aluminum, power and communications cable.
- Specially designed to cut conductors with large insulation.
- Maximum handle spread of 22" (559 mm) for working in confined spaces.
- Advanced cutter gives mechanical advantage of over 50 to 1.
- For special applications contact customer service department.

8790CS

Code No.	Appro Weigl Ibs		Leng Inch	th mm	Copper Aluminun Comm. Inch	n Power/	Replacement Cutterhead Code No.
8790FSK	10 ¹ / ₂	5	27 ¹ / ₂	700	2	51	8713FSK
8790CS	15	6	27 ¹ / ₂	700	3	73	8713CS

Ratchet-type, Hard Cable Cutter

1 3/16" (30 mm) Capacity



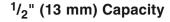
- Jaw keeper prevents jaws from spreading while under heavy load.
- · Shear-cut blades
- Ratchet and chain increase cutting pressure as handles open and close.
- Cuts hard cable, ACSR, ACAR, ZEBRA, and selfsupporting telephone cable, with minimal distortion.
- Moderate pressure needed to open and close handles.
- Can be used effectively with short strokes in confined spaces.
- · Increased mechanical advantage over manual cutters.
- Not recommended for cutting insulated copper or aluminum cable.

Code	Approx.	Weight	Lenç	jth	ACSR, ACAI and Telepho (self sup	ne Cable	Replacement Cutterhead
No.	lbs	kg	Inch	mm	Inch	mm	Code No.
8690FH	10 ¹ / ₂	5	29 ¹ / ₄	743	1 ³ / ₁₆	30	8613FH



Ratchet-type, Guy Strand Cutter

- Notched shear-cut blades hold material firmly in place while ratchet and chain produce easy, progressive cuts.
- Cuts EHS guy strand, mild steel rods and bolts, and similar materials.
- · Makes clean, square cuts with minimal distortion.
- · Increased mechanical advantage over manual cutters.



3/4" (19 mm) Capacity



Code	Appı Weig		Len	gth	EH Guy St		Comn Guy St		Replacement Cutterhead
No.	lbs	kg	Inch	mm	Inch	mm	Inch	mm	Code No.
8690CK	8 3/4	4	28	711	1/2	13	1/2	13	8613CK

Ratchet-type, Wire Rope Cutter

- Ratchet-type jaws with notched shear-cut blades hold and lock material in place.
- Cuts aircraft cable, EHS guy strand, wire rope, and hard, stainless-steel cable.
- · Cuts all strands with minimal crushing or distortion.
- · Increased mechanical advantage over manual cutters.




Code No.	Appı Weig Ibs		Lení Inch	jth mm		HS Strand mm	Hard St	t Cable, ainless Cable mm	Replacement Cutterhead Code No.
8690TN	13	6	36	914	5/8	16	3/4	19	8613TN



Pneumatic Cutters

Rod Cutter Workhead



Air consumption per cutting operation at

Туре	6 bar	9 bar	
9190	2,9	4,2 I	
9290	6,5 l	9,5 l	

- Recommended pressure 6-9 bar.
- · Used in the wire-shelving industry.
- · No exhaust shock.
- 4 cutterheads available for a wide range of production needs: center-cut, clipper-cut, angular jaws, and end-cut.
- · Cuts soft, medium, or hard materials.
- Heavy-duty workhead (9290 series) has 5" bore (127 mm) and 3" stroke (76 mm).
- Light duty workhead (9190 series) has 4" bore (102 mm) and 2" stroke (51 mm).
- · Cutting controlled by manual pressure.
- Filter-lubricator units recommended in air supply line for long tool service.
- C- "Center Cut" for soft, medium, hard metals to Brinell 400, Rockwell C42.

NE- "Clipper Cut" for close cutting, soft or medium hard metals to Brinell 300, Rockwell C31.

A- "Angular cut" for soft or medium hard netals to Brinell 300, Rockwell C31.

Code No.	Description	A Inch	\ mm	B Inch	mm	C Inch	mm	Appro Weig Ibs		Capa Inch	acity mm
9190C	Light duty, Center Cut	15	381	7 1/4	184	3 ¹ / ₈	79	11	5	3/8	10
9190NE	Light duty, Clipper Cut	15	381	7 1/4	184	3 ¹ / ₈	79	11	5	3/8	10
9190A	Light duty, Angular Cut	15	381	7 1/4	184	3 1/8	79	11	5	3/8	10
9290C	Heavy duty, Center Cut	17 ¹ / ₂	445	10	254	3 3/4	95	18 ¹ / ₄	9	1/2	13
9290NE	Heavy duty, Clipper Cut	17 ¹ / ₂	445	10	254	3 3/4	95	18 ¹ / ₄	9	1/2	13

Replacement Cutterhead

9113C	for 9190C
9213C	for 9290C
9113NE	for 9190NE
9213NE	for 9290NE
9113A	for 9190A

Additional spare parts on inquiry.



Weller®



Weller® Table of Contents

Contents	Page No.
Soldering Stations & Accessories	183-185
Soldering Guns & Accessories	186–188
Soldering Irons & Accessories, SP+SI Series	189–191
Replacement Parts, SI Series	192
Soldering Irons & Accessories, Series Mini 2000	193–195
Supports for Soldering Irons & PCB Holder	196-197
Solder Accessories	198-202
Other Accessories	203
Battery powered soldering iron	204
Cordless Soldering Irons & Accessories	205–211
Hobbykits for Pokerwork	
and Stained Glass & Accessories	212-214
Soldering Irons for Stained Glass & Accessories	215–216
Soldering Stations for Stained Glass & Accessories	217
Compact smoke absorbe	218
Screwdrivers and Pliers, 1000 Volts insulated	219–220
Weller® Numerical Index	254



Temperature Controlled Soldering Stations

- · Ideal for all soldering applications that do not need a high-end station but to be done professionally.
- · Designed for use in repair, service and ambitions hobby, especially for RC moduls.
- · Touch screen technology.
- · Heat-up time 15 sec.
- Integrated micro soldering pencil 40W, with ergonomic design.
- Built-in Stop+Go function for energy efficient switch off.
- · Content:

WHS M soldering station with 40W micro soldering pencil, safety rest, RT 3 integrated soldering tip chisel shaped 1,3 mm and energy efficient switch mode power supply 100 - 240 V







Туре	Code No.	Watts	Volts	Hz	Weight g	Shelf Pack
WHS M	T0056832699	40	100 – 240	50/60	1300	1
WHS M (GB)	T0056832399	40	100 – 240	50/60	1520	1

Temperature Controlled Soldering Stations

- · Like WHS M, plus rechargeable battery for mobile, cordless service.
- Latest LIFePo4 rechargeable technology
- · Up to 1 hour soldering capacity.
- · Recharge time 20 minutes.
- · Content:

WHS MC soldering station with rechargeable battery micro soldering pencil, safety rest, RT 3 integrated soldering tip chisel shaped 1,3 mm and energy efficient switch mode power supply 100 - 240 V







Туре	Code No.	Watts	Volts	Hz	Weight g	Shelf Pack
WHS MC	T0056833699	40	100 – 240	50/60	1520	1
WHS MC (GB)	T0056833399	40	100 – 240	50/60	1720	1



Tips and Accessories for Soldering Stations WHS M & WHS MC



- · High efficient soldering tips with integrated heating element
- · Blister packet

Туре	Code No.	Description	Diameter mm	Width mm	Shelf Pack
RT 2	T0054460289	Pointed	0,8		1
RT 3	T0054460389	Chisel shaped straight		1,3 x 0,4	1
RT 5	T0054460589	Chisel shaped bent		0,8 x 0,4	1
RT 8	T0054460889	Chisel shaped straight		2,2 x 0,6	1



· Car Adapter 12 V

Code No.	Description	Shelf Pack
T0058751880	Car Adapter 12 V	1

Temperature Controlled Soldering Station

- · Soldering Station 80 W, with soldering iron 50 W, 24 V.
- · Analogic controlled electronic for soldering tools up to 80 W.
- Temperature control via rotary potentiometer
- Temperature range 150°C 450°C
- · Automatic tool recognition
- · Protection class 1
- · Consits of:

Control unit P81, Soldering iron LR 21 (50 W) with soldering tip LT M (Chisel shaped 3,2 mm) and safety rest KH 20







_					Weight	Shelf
Туре	Code No.	Description	Watts	Volts	g	Pack
WHS50	T0056830699	Soldering Station analog	40	230	3100	1

Soldering Tips for Soldering Station WHS50

Туре	Code No.	Description	Width mm	Shelf Pack
LT K	T0054441300	Chisel shaped	1,2	1
LT M	T0054441500	Chisel shaped	3,2	1
LT DD45	T0054447800	Round, sloped 45°	2,2 x 0,6	1

Spare Parts for Soldering Station WHS50

Туре	Code No.	Description	Weigh g	Shelf Pack
LR 21	T0052510699	Soldering iron 50 W, 24 V, with tip LT M	180	1
KH 20	T0051502099	Safety rest	488	1



Temperature Controlled Soldering Stations

- The temperature range can be controlled between 200°C and 450°C. The WHS40 soldering station from Weller rules out the risk of temperature shocks which can occur with conventional soldering bits.
- · Desired temperatures can be set precisely in such a way that you no longer have to worry about overheating sensitive areas.
- · Consist of power unit, soldering iron with nickel-plated tip 2.0 mm and support.







Туре	Code No.	Watts	Volts	Hz	Weight g	Shelf Pack
WHS40	T0056806699	40	230	50	1460	1
WHS40 (GB)	T0056806399	40	230	50	1488	1

Temperature Controlled Digital Soldering Stations

- The new electronically controlled soldering station WHS40D operates with a temperature range of 150°C-450°C.
- · The precise soldering tip temperature shows on the digital read-out (pre-set and real value).
- · This soldering station is suitable for delicate soldering tasks on temperature sensitive components.

Code No.

- LED to monitor the heater is integrated in the display.
- The temperature adjusts via buttons.
- · Consist of power unit, soldering iron with "Longlife" tip 2,0 mm and support.



Type





WHS4UD	10056828699	40	230	50	1460	1
WHS40D (GB)	T0056828399	40	230	50	1490	1

Volts

Watts

Straight Tips for Soldering Stations WHS40 and WHS40D

Туре	Code No.	Packed	Nickel plated	Longlife	Diameter mm	Width mm	Shelf Pack
43113	T0054311399	Polybag	Х		3,5	2,0	1
\$3	T0054003499	Carded	Х		3,5	3,5	6
S31	T0054321099	Carded		Х	3,5	0,4	6
S32	T0054321199	Carded		Х	3,5	2,0	6

(S3 = 3 tips on card)

Spare Parts for Soldering Stations WHS40 and WHS40D

Туре	Code No.	Description	Weight g	Shelf Pack
WH40	T0056810699	Soldering Iron with "Longlife" tip 2,0 mm	116	1
	T0058743708	Sponge (2 pcs.)	5	1
	T0058743709	Spring with funnel	35	1



Expert Soldering Guns



- · Red housing with built-in illumination of the solder-joint and cooper soldering tip.
- · All purpose gun, that tackles soldering, cutting, sealing and pokerwork with instant heat trough interchangeable tips.
- · Operated by fingertip trigger this gun is ready to solder in 7 seconds.
- 8100 UCK/UDK/UCPK contain 8100 Expert soldering gun, coil of multi-purpose solder, cutting tip, smoothing tip and a soldering aid tool.
- UC & UD: Packaging with inspection window without accessories.
- · UCK: Packaging with inspection window with accessories.
- · UCPK & UDK: In plastic case with accessories.





_					Weight	Shelf
Туре	Code No.	Watts	Volts	Hz	g	Pack
8100UC	T0050200299	100	230	50	1300	6
8100UCK	T0050201299	100	230	50	1330	6
8100UCPK	T0050202299	100	230	50	1400	6
8100UD (GB)	T0050107299	100	230	50	1300	6
8100UDK (GB)	T0050107899	100	230	50	1400	6

Standard Soldering Guns



- · Black housing with copper soldering tip.
- · Universal soldering gun with instant heat fingertip trigger, ready to solder in 7 seconds.
- · Ideal for hobbies, model making and home repairs.
- 9200 UCPK/UDK contain 9200 standard soldering gun, coil of multi-purpose solder, cutting tip, smoothing tip and a soldering aid tool.
- UC & UD: Packaging with inspection window without
- · UCPK & UDK: In plastic case with accessories.





					Weight	Shelf
Туре	Code No.	Watts	Volts	Hz	g	Pack
9200UC	T0050206399	100	230	50	1236	6
9200UCPK	T0053813199	100	230	50	1390	6
9200UD (GB)	T0050206499	100	230	50	1230	6
9200UDK (GB)	T0050206999	100	230	50	1400	6



Standard UC3 Soldering Gun

· Housing in ocean blue with copper soldering tip in triangular packaging, not including accessories.







Туре	Code No.	Watts	Volts	Hz	Weight g	Shelf Pack
9200UC3	T0050208499	100	230	50	1080	12

Robust Soldering Guns

- Yellow housing with built-in solder-joint illumination.
- Professional heavy-duty gun with iron-plated Longlife soldering tip.



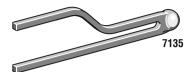




Туре	Code No.	Watts	Volts	Hz	Weight g	Shelf Pack
05C	T0050500299	250	230	50	1830	6



Tips for Expert Soldering Gun 8100

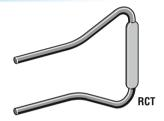




Туре	Code No.	Description	Shelf Pack
7135	T0054000299	Copper soldering tip (2 on card)	12
6110	T0054000199	Cutting tip	12
6120	T0054000399	Smoothing tip	12
PL-1	T0054001299	Sealing tip & Teflon tape (for sealing plastic)	12
01101	T0054001499	Sealing tip (for plastic)	12
RCT	RCT	Rope cutting tip	12

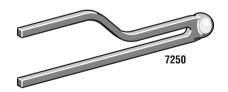
Tips for Standard Soldering Gun 9200





Туре	Code No.	Description	Shelf Pack
7135	T0054000299	Copper soldering tip (2 on card)	12
6110	T0054000199	Cutting tip	12
6120	T0054000399	Smoothing tip	12
PL-1	T0054001299	Sealing tip & Teflon tape (for sealing plastic)	12
01101	T0054001499	Sealing tip (for plastic)	12
RCT	RCT	Rope cutting tip	12

Tips for Robust Soldering Gun 05





Туре	Code No.	Description	Shelf Pack
7250	T0054000499	Copper soldering tip	12
6150	T0054000599	Soldering tip (iron plated, Longlife)	12
6130	T0054000899	Cutting tip	12
6140	T0054001099	Smoothing tip	12
03102	T0054001899	Sealing tip (for plastic)	12

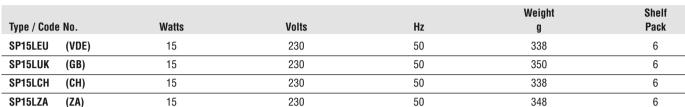


Soldering Irons, SP Series

Fine Duty Irons, 15 Watts

- For fine duty work such as in home electronics, light duty electrical repairs and hobby work.
- Fitted with straight tip, nickel-plated 2,0 mm (type S5).
- ON / OFF indicator light





General Duty Irons, 25 Watts

- All-purpose iron for general electrical repairs in the home and hobby workshop.
- Fitted with straight tip nickel-plated 0,8 mm (type MT1).
- ON / OFF indicator light



					Weight	Shelf
Type / Code	No.	Watts	Volts	Hz	g	Pack
SP25LEU	(VDE)	25	230	50	369	6
SP25LUK	(GB)	25	230	50	380	6
SP25LCH	(CH)	25	230	50	369	6
SP25LZA	(ZA)	25	230	50	380	6

Medium Duty Irons, 40 Watts

- Medium duty iron for most general soldering repairs where a little more power is required.
- Fitted with straight tip, nickel-plated 6,3 mm (type MT10).
- ON / OFF indicator light



					Weight	Shelf
Type / Code	e No.	Watts	Volts	Hz	g	Pack
SP40LEU	(VDE)	40	230	50	402	6
SP40LUK	(GB)	40	230	50	412	6
SP40LCH	(CH)	40	230	50	402	6
SP40LZA	(ZA)	40	230	50	412	6



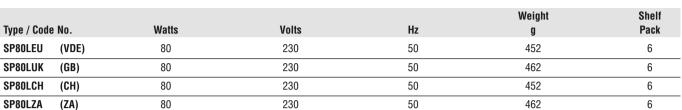


Heavy Duty Irons, 80 Watts

- · Heavy duty iron for making metal repairs, such as battery connections and small metal joining tasks.
- Fitted with straight tip, iron-plated, "Longlife" 9,5 mm (type MTG20).
- · ON / OFF indicator light







Soldering Irons, SI Series

Heavy Duty Irons 120, 175 and 200 Watts

- · Heavy duty irons for the professional user and light industrial operator.
- · For demanding jobs like sheet metal work.
- SI120 fitted with bent tip, nickel-plated 12,5 mm (type 43110)
- · SI175 fitted with bent tip, nickel-plated 16,0 mm (type 43111)
- SI251 fitted with bent tip, nickel-plated 20,0 mm (type 43112)







Туре		Code No.	Watts	Volts	Hz	Weight g	Shelf Pack
SI120		T0056807699	120	230	50	930	6
SI120	(GB)	T0051807799	120	230	50	870	6
SI175		T0056808699	175	230	50	1030	6
SI175	(GB)	T0051808799	175	230	50	970	6
SI251		T0056809699	200	230	50	1190	6



Soldering Tips, Nickel-Plated, Packed on Card

For Soldering Iron	Туре	Code No.	Description	Diameter mm	Width mm	Shelf Pack
SP15L / SI15	S 5	T0054313199	straight, 3 pcs.	3,5	2,0	6
	S 3	T0054003499	straight, 3 pcs.	3,5	3,5	6
SP25L	MT1	T0054313299	straight, 3 pcs.	4,5	0,8	6
	MT2	T0054313399	straight, 3 pcs.	4,5	4,0	6
	MT6	T0054313499	smoothing tip, 1 pc.	4,5	10,0	6
	HK11	T0054313599	hot knife, 1 pc.	4,5	_	6
SP40L / SI40	MT10	T0054313699	straight, 3 pcs.	6,3	6,3	6
	S4	T0054003299	bent, 3 pcs.	6,3	6,3	6
SP80L / S175	S8	T0054003399	bent, 2 pcs.	9,5	9,5	6
SI100 / SI120	S 7	T0054311099	bent, 1 pc.	12,5	12,5	6

Soldering Tips, Nickel-Plated, Packed in Polybag

For Soldering Iron	Туре	Code No.	Description	Diameter mm	Width mm	Shelf Pack
SP15L / SI15	43113	T0054311399	straight	3,5	2,0	1
	43115	T0054311599	straight	3,5	3,5	1
SI25	43003	T0054300329	straight	4,5	4,5	1
	43004	T0054300499	bent	4,5	4,5	1
SP40L / SI40	43105	T0054310500	straight	6,3	6,3	1
	43108	T0054310899	bent	6,3	6,3	1
SP80L / SI75	43106	T0054310629	straight	9,5	9,5	1
	43109	T0054310929	bent	9,5	9,5	1
SI100 / SI120	43107	T0054310799	straight	12,5	12,5	1
	43110	T0054311000	bent	12,5	12,5	1
SI175	43111	T0054311199	bent	16,0	16,0	1
SI251	43112	T0054311299	bent	20,0	20,0	1

Soldering Tips, Iron-Plated "Longlife", Packed on Card

For Soldering Iron	Туре	Code No.	Description	Diameter mm	Width mm	Shelf Pack
SP15L / SI15	S31	T0054321099	straight	3,5	0,4	6
	S32	T0054321199	straight	3,5	2,0	6
SI25	\$33	T0054320099	straight	4,5	2,0	6
	\$34	T0054320199	straight	4,5	3,0	6
	\$35	T0054320299	straight	4,5	5,0	6
SP40L / SI40	S36	T0054322099	straight	6,3	5,0	6
	\$37	T0054322299	bent	6,3	5,0	6
SP80L / S175	\$38	T0054323099	straight	9,5	7,0	6
	\$39	T0054323299	bent	9,5	7,0	6
	MTG20	T0054313799	straight	9,5	9,5	6
SI100 / SI120	S41	T0054324399	bent	12,5	12,5	6



Replacement Parts for Soldering Irons

For Soldering Iron	Туре	Code No.	Description	Shelf Pack
SI120	12202	T0051220200	Supporting Screw for tip	1
	87167	T0058716779	Handle	1
	10203	T0051020300	Screw for handle	1
	11631	T0051163100	Nylon screw for handle	1
	70009	T0057000900	Terminal wire, 3-pole	1
	11624	T0051162400	Socket for cable	1
	64256	T0056425699	Replacement heating element	1
SI175	12202	T0051220200	Supporting screw for tip	1
	87167	T0058716779	Handle	1
	10203	T0051020300	Screw for handle	1
	11631	T0051163100	Nylon screw for handle	1
	70009	T0057000900	Terminal wire, 3-pole	1
	11624	T0051162400	Socket for cable	1
	64266	T0056426699	Replacement heating element	1
SI251	12202	T0051220200	Supporting screw for tip	1
	87167	T0058716779	Handle	1
	10203	T0051020300	Screw for handle	1
	11631	T0051163100	Nylon screw for handle	1
	70009	T0057000900	Terminal wire, 3-pole	1
	11624	T0051162400	Socket for cable	1
	64276	T0056427699	Replacement heating element	1

Therma-Boost Heat Tool



- Therma-Boost trigger gives you added bursts of power when you need it
- Red and green lights on the back indicate Standard and Therma-Boost modes
- Kit includes Therma-Boost heat tool, six multi-use tips, stand and instructions.
- Heats up to working temperature in just 45 seconds
- · Designed for continuous use
- · Ultra light weight, weights just 236 g
- Tips included: foam cutting, rope cutting, conical, scoring, smoothing, screwdriver

Type / Code No.	Watts	Volts	Hz	Weight g	Shelf Pack
TB100EU	30 / 130	230	50	394	5
TB100UK	30 / 130	230	50	405	5
TB100ZA	30 / 130	230	50	405	5

Replacement Parts for Therma-Boost

Foam Cutting	Rope Cutting	Conical	Scoring	Smoothing
Type / Code No.	Description			Shelf Pack
TB5TKEU	Tip Set (5 pcs.)			3



Soldering Irons, Series Mini 2000

- · Specifically designed for the electronic hobbyist.
- · Lightweight iron, perfectly balanced, with an ergonomically designed handle.
- · Available in 12, 15 and 20 Watts plus a 12 Volt version with 15 Watts for connecting to a car battery.
- Type WM12 fitted with nickel-plated tip, width 2,4 mm
- Type WM12L fitted with iron-plated "Longlife" tip, width 2,0 mm
- Type 2012 fitted with nickel-plated tip, width 0,65 mm
- Type WM15L and WM15L12 fitted with iron-plated "Longlife" tip, width 2,0 mm
- Type 2015 fitted with nickel-plated tip, width 2,0 mm
- Type WM20 and 2020 fitted with nickel-plated tip, width 3,5 mm
- WM20L fitted with iron-plated "Longlife" tip, width 3,5 mm





Туре	Code No.	Watts	Volts	Hz	Weight g	Shelf Pack
WM12	T0056811199	12	230	50	215	6
WM12L	T0056812199	12	230	50	215	6
2012 (GB)	T0056811299	12	230	50	195	6
WM15L	T0056813199	15	230	50	215	6
WM15L12	T0056810099	15	12	AC/DC	145	6
2015 (GB)	T0056814299	15	230	50	198	6
WM20	T0056815199	20	230	50	220	6
WM20L	T0056816199	20	230	50	220	6
2020 (GB)	T0056815299	20	230	50	200	6

Soldering Tips for Soldering Irons, Series Mini 2000



For Soldering Iron	Туре	Code No.	Width mm	Nickel Plated	Iron-Plated "Longlife"	Shelf Pack
WM12	MTN1	T0054301099	0,65/2,4	Х		6
WM20	MTN2	T0054301199	2,4/3,5	Х		6
WM12L,WM15L	MTL1	T0054301299	2,0		Х	6
WM20L	MTL2	T0054301399	3,5		Х	6
2012 (GB)	STT1	T0054329599	0,25	Х		6
2015 (GB)	STT2	T0054329699	2,0	Х		6
2020 (GB)	STT3	T0054329799	3,5	Х		6

(Tips STT = 3 pcs./all tips are packed on card)



High Performance Soldering Iron WPS18MP



- · High performance soldering iron.
- Outstanding performance patented power supply design.
- Heats up to 480°C in just 35 seconds, 3 times faster than a regular 60-Watts iron.
- Red power-on LED changes to green when iron reaches the working temperature.
- Tip is elevated when tool is placed flat on work surface-no stand is needed.
- · Modular plug for easy tip exchange.
- · Bright LED illuminates solder joints.
- · Iron includes conical tip 0,8mm.

Type / Code No.	Description	Watts	Volts	Shelf Pack
WPS18MPEU	Soldering Iron, High Performance	18	9V, DC	4
WPS18MPUK (GB)	Soldering Iron, High Performance	18	9V, DC	4



Soldering Tips for WPS18MP



• Soldering tip with integrated heating element and modular plug

Type / Code No.	Description	Diameter / Width mm	Shelf Pack
WPS10EU	Conical	0,8	6
WPS11EU	Chisel shaped	3,2	6



Support KH15



			Weight	Shelf
Type	Code No.	Description	g	Pack
KH15	T0051502199	For soldering irons, series Mini 2000	425	1
KH16	T0051516599	For soldering station WHS M + WHS MC	460	1

Support AH1



			Weight	Shelf
Туре	Code No.	Description	g	Pack
AH1	T0051239800	For soldering irons up to 75 Watts,	20	1
		Hobbykit 1 & 2 and Series Mini 2000		

Support AH2/AH3



Туре	Code No.	Description	Weight q	Shelf Pack
AH2	T0058718701	For soldering irons up to 100 Watts	69	1
AH3	T0058718700	For soldering irons up to 200 Watts	75	1




Support KH30



			Weight	Shelf
Туре	Code No.	Description	g	Pack
KH30	T0051504099	For soldering irons up to 100 Watts,	620	1
		Hobbykit 1 and 2		

PCB Holder

- Maximum mounting surface of 160 x 235 mm.
- PCB's and components can be rotated through 360° at increments of 15°.
- Work-piece is held in place by spring clamps.
- Side pieces are adjustable along a continuum. Hexagonal socket screws hold in place.
- Built-in, non-slip rubber feet.
- A firm work surface is assured by a well positioned centre of gravity and built-in rubber feet.
- · Moveable arm with cushion grip holds components in place.
- Offers many possibilities for attaching different shaped components, connectors, soldering strips etc.



			Weight	Shelf
Туре	Code No.	Description	g	Pack
ESF120	T0051502599	Euro-Solder-Fix	460	1



Solder, Lead Free, EL99/1





 "Lead free" solder S-Sn99Cu1, DIN EN 29453 (Sn99,3Cu0,7). 2,2% resin DIN EN 29454, 1.1.2.B (EN 6190-ROM1)

Туре	Code No.	Description	Packed	Shelf Pack
EL99/1-25	T0054025099	Lead free solder 25 g, Ø 1,0 mm	Carded	6
EL99/1-100	T0054025199	Lead free solder 100 g, Ø 1,0 mm	Carded	6
EL99/1-250	T0054025299	Lead free solder 250 g, Ø 1,0 mm	Carded	6

Solder BL50/50-100



Туре	Code No.	Description	Packed	Shelf Pack
BL 50/50-100	T0054002499	Solder 100 g, Ø 1,5 mm	Carded	6
		SN50P649Cu1		
		DIN EN 29454-1, 1.1.2B		

Solder RL 60/40-100



Туре	Code No.	Description	Packed	Shelf Pack
RL 60/40-100	T0054002599	Solder with a resin-core, 100 g, Ø 1,5 mm	Carded	6
		S-Sn60Pb38Cu2		
		DIN EN 29454-1, 1.1.2B		



Soldering Grease LF 25



Туре	Code No.	Description	Packed	Shelf Pack
LF 25	T0054002699	Soldering grease, 20 g.	Carded	6
		For tin plating of cooper, brass or she	et steel	
		DIN EN 29454-1 / 3.1.1.C		

Solder Solution LW 25



Туре	Code No.	Description	Packed	Shelf Pack
LW 25	T0054002799	Solder solution, approx. 25 ml.	Carded	6
		DIN EN 29454-1 / 3.1.1.C		



Stone salmiak LS 25



Туре	Code No.	Description	Packed	Shelf Pack
LS 25	T0054002899	Cleaning stone for soldering tips.	Carded	6
		Stone salmiak, approx. 70 g		
		65 x 45 x 20 mm, Ammonium chloride		

Solder BL 50/50-250



Туре	Code No.	Description	Packed	Shelf Pack
BL 50/50-250	T0054004399	Solder, 250 g, Ø 1,5 mm	Carded	6
		S-Sn50Pb49Cu1		
		DIN EN 29454-1, 1.1.2B		

Solder RL 60/40-250



Туре	Code No.	Description	Packed	Shelf Pack
RL 60/40-250	T0054004299	Solder with resin-core , 250 g, Ø 1,5 mm	Carded	6
		S-Sn60Pb38Cu2		
		DIN EN 29454-1, 1.1.2B		



Electronic Solder L 60/40-25



Туре	Code No.	Description	Packed	Shelf Pack
L 60/40-25	T0054002999	Solder with resin-core, 25 g, Ø 1 mm on reel	Carded	6
		S-Sn60Pb38Cu2		
		DIN EN 29454-1, 1.1.2B		

Electronic Solder EL 60/40-100



Туре	Code No.	Description	Packed	Shelf Pack
EL 60/40-100	T0054004599	Electronic solder with resin-core, 100 g, \emptyset 1 mm	Carded	6
		S-Sn60Pb38Cu2		
		DIN EN 29454-1, 1.1.2B		

Tiffany Solder TL 60/40-100



Туре	Code No.	Description	Packed	Shelf Pack
TL 60/40-100	T0054009099	Solder, 100 g, Ø 3 mm, for Tiffany work	Carded	6
		S-Sn60Pb40		
		DIN EN 29453		



Solder Assortment WLS 20-65



Туре	Code No.	Description	Packed	Shelf Pack
WLS 20-65	T0054009499	Solder assortment for hobbyists	Carded	6
		1 Solder Wire, 20 g, Ø 1,5 mm		
		S-Pb70Sn30, DIN EN 29453		
		1 Stone 65 x 45 x 20 mm, Ammonium chlo	oride	
		1 Solder solution 25 ml, DIN EN 29453, 3.	1.1.A	
		1 Solder grease 20 g, DIN EN29454, 3.1.1	A	

Solder Rods WLS 30



Туре	Code No.	Description	Packed	Shelf Pack
WLS 30	T0054010699	For zinc gutters and gutter pipes made from	Carded	6
		Titanic-Zinc and galvanized steel		
		3 Solder rods, 20 cm long, approx. 40 g each		
		S-Pb70Su30, DIN EN 29453		

Fitting Solder FL 97/3



Туре	Code No.	Description	Packed	Shelf Pack
FL 97/3	T0054010999	Fitting solder No. 3, 100 g, Ø 3 mm	Carded	6
		S-Su97Cu3, DIN EN 29453		



Other Accessories

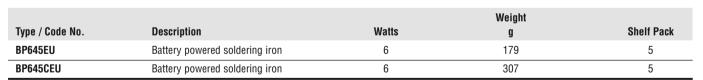


Туре	Code No.	Description	Packed	Shelf Pack
EL1	T0054006599	Desoldering wire, width 1,5 mm	Carded	6
EL2	T0054006699	Desoldering wire, width 2,2 mm	Carded	6
DSP11	T0054011099	Desoldering pump	Carded	6
WS1	T0054007599	"Strippi" Wire Stripper	Carded	6
SW1	T0054006799	Sponge for all KH supports	Carded	6
22420	T0052242099	Sponge, 5 pcs., for all KH supports	Polybag	6

Battery Powered Soldering Iron

- Fast Heat-Up Battery Powered Soldering Iron.
- The heating element is in the tip for super-fast heat-up.
- · Heats up to working temperature in under 15 seconds.
- · Red LED light indicates when power is on.
- Protective safety cap turns off power when placed on tool.
- · Over 120 intermittent solder joints with fresh batteries.
- Perfect for field service repair on small parts and components.
- Includes iron, conical tip 0,4 mm, 3 Duracell® AA batteries, lead-free solder and tip wrench.
- BP645CEU with practical storage case.





Spare Tip for Battery Powered Soldering Iron BP645

Type / Code No.	Description	Packed	Shelf Pack
BP1EU	"Longlife" soldering tip, conical, 0,4 mm, with heating element		Carded 6





Dual Powered Battery Soldering Iron



- Dual power, 8 watts on level I (450°C) and 11 watts on level II (510°C). Green LED for level I, red LED for level II.
- · Heats up to working temperature in 15 seconds.
- · Storage cap with auto power shut-off.
- For multi use... electronics, hobbies and small appliances
- Set includes battery soldering iron, 2 tips (conical 0,8mm and chisel shaped 1,8mm), 4 Duracell® batteries, lead free solder, tip remover wrench wrench and storage case.



Type / Code No.	Description	Watts	Weight g	Shelf Pack
BP860CEU	Dual Powered Battery Soldering Iron	8/11	391	6

Spare Tips for Dual Powered Battery Iron BP860



· "Longlife" tips with heating element



Type / Code No.	Description	Packed	Shelf Pack
BP10EU	"Longlife" Soldering tip, conical 0,8mm	Carded	6
BP11EU	"Longlife" Soldering tip, chisel shaped 1,8mm	Carded	6



Cordless Soldering Irons, 15 Watts

- · Heats up to approx. 370°C in 6 seconds.
- Fingertip control with safety-lock switch.
- "Longlife" nickel cadmium batteries fully charged overnight.
- · Interchangeable tips
- · Built-in work light
- · Slim, lightweight balanced design
- Packed in coloured carton consisting of soldering iron complete with tip WC 112 and battery charger.





					Weight	Shelf
Туре	Code No.	Watts	Volts	Hz	g	Pack
WC110C	T0051604299	15	230	50	464	6

Tips for Cordless Soldering Irons

- For Soldering Irons WC110C and WC100CPK.
- Tips with built-in heating element.

			Width	Shelf
Туре	Code No.	Description	mm	Pack
WC111	T0051611199	chisel	2,5	6
WC112	T0051611099	chisel	1,5	6
WC113	T0051611299	pointed	0,8	6

Butane Gas Operated Soldering Iron WP2 Pyropen Jr.

- Mini iron soldering and brazing that goes everywhere with temperature control.
- · Recharged in seconds
- This easy-to-handle butane gas operated soldering pen requires no power cord or batteries and is electrically completely neutral (no peaks).
- "Longlife" soldering tips deliver quick heat-up time.
- Temperature control of soldering iron: 200-450°C
 Hotblow feature: 430°C max., torch feature: 1300°C max.
 All temperature are approximate.
- Consist of WP2 Pyropen Jr., iron holder, cleaning sponge, tapered needle "Longlife" tip 0,5 mm (71-01-01) and gas-refill.





			Weight	Shelf
Туре	Code No.	Description	g	Pack
WP2	T0051606599	Pyropen Jr.	245	1



Soldering Tips for WP2 Pyropen Jr.



- "Longlife" soldering tips with catalyst.
- · All tips are packed on card.

			Width	Shelf
Туре	Code No.	Description	mm	Pack
71-01-01	T0051616599	Tapered needle	0,5	6
71-01-02	T0051616699	Chisel point	3,0	6
71-01-03	T0051616799	Spade point	3,0	6
71-01-04	T0051616199	Chisel point	5,0	6

Hot Air Tips for WP2 Pyropen Jr.



- · "Longlife" hot air tips with catalyst.
- · All tips are packed on card.

			Diameter	Shelf
Туре	Code No.	Description	mm	Pack
71-01-50	T0051616899	Hot air nozzle	1,5	6
71-01-52	T0051616999	Hot air nozzle	4,9	6

Spare Parts for WP2 Pyropen Jr.



Туре	Code No.	Description	Shelf Pack
71-02	T0051617099	Closing cap	6
71-04	T0051617199	Burner nozzle	6
71-07	T0051617299	Torch ejector	6
71-14	T0051617399	Curled nut	6
71-15	T0051617499	Burner seal	6
71-25	T0051617599	Spring	6
71-28	T0051617699	Igniter	6
70-37U	T0051615499	Sponge holder with sponge	6
PP	T0051615599	Tool support	6
RB-TS	T0051616049	Gas refill, Iso Butan 75 ml	1



Butane Gas Operated Soldering Iron WP1 with Piezo Ignition

- This soldering iron, operated using butane gas, has infinitely variable temperature control.
- · Recharged in seconds
- Easy-to-handle, requires no power cord or batteries and is electronically completely neutral (no peaks).
- "Longlife" soldering tips deliver quick heat-up time.
- It can also be used as a hot air unit for shrinking plastic.
- Consist of gas soldering iron WP1 complete with soldering tip 91-01-01, hot air tip 91-01-52 and closure cap.





			Weight	Shelf
Туре	Code No.	Description	g	Pack
WP1	T0051608599	Gas soldering iron with piezo ignition	139	6

Soldering Tips, Hot Air Nozzles and Blow Torch for WP1

- · All tips and nozzles with catalyst.
- · Packed on card.



T	O. J. N.	B	Width	Shelf
Туре	Code No.	Description	mm	Pack
91-01-01	T0051638599	Soldering tip needle shaped	1,0	6
91-01-02	T0051638699	Soldering tip chisel shaped	2,4	6
91-01-03	T0051638799	Soldering tip round shaped bevelled	2,0	6
91-01-04	T0051638899	Soldering tip chisel shaped	5,0	6
91-01-50	T0051638999	Hot air nozzle, Ø 1,5 mm		6
91-01-52	T0051639099	Hot air nozzle, Ø 4,7 mm		6
91-01-53	T0051639299	Cutting knife		6
91-07U	T0051639199	Blow torch		6



Butane Gas Operated Soldering Iron Weller/Portasol WC1



- · Operated using butane gas.
- · Refillable and can be used anywhere.
- Consist of gas soldering iron with tip C2 and closure cap with built-in spark lighter.



			Weight	Shelf
Туре	Code No.	Description	g	Pack
WC1	T0051608099	Gas soldering iron	85	6

Soldering Tips for WC1







- · All tips with catalyst.
- · Packed on card.

Туре	Code No.	Description	Width mm	Shelf Pack
C2	T0051630099	Soldering tip chisel shaped	3,0	6
C3	T0051630199	Soldering tip fine	0,4	6
C4	T0051630299	Cutting knife		6



Butane Gas Operated Soldering Iron Kit Weller/Portasol P1K

- This gas soldering kit has four tools in one: soldering tip, flame nozzle, hot air nozzle and hot cutting knife.
- · Operated using butane gas.
- · Refillable and can be used anywhere.
- Approx. temperature soldering tips, hot air nozzle and cutting knife: up to 450°C, flame nozzle: up to 1300°C
- Consist of gas soldering iron with tip T2, flame nozzle T5, hot air nozzle T6, cutting knife T7, cleaning sponge and safety rest in a sturdy storage box.



			Weight	Shelf
Туре	Code No.	Description	g	Pack
P1K	T0051608499	Gas soldering iron kit	355	6

Soldering Tips, Nozzles & Cutting Knife for P1K

- · All tips and nozzles with catalyst.
- · Packed on card.



Туре	Code No.	Description	Width mm	Shelf Pack
T1	T0051630399	Soldering tip	1,0	6
T2	T0051630499	Soldering tip	2,4	6
T3	T0051630599	Soldering tip	3,2	6
T4	T0051630699	Soldering tip	4,8	6
T5	T0051630799	Flame nozzle		6
T6	T0051630899	Hot air nozzle		6
T7	T0051630999	Cutting knife		6



Butane Gas Operated Soldering Iron WP4 with Piezo Ignition



- This soldering iron, operated using butane gas has infinitely variable temperature control.
- · Recharged in seconds. Gas container capacity 63 m.l
- Easy-to-handle, requires no power cord or batteries and is electrically completely neutral (no peaks).
- Approx. temperature soldering tip: 300 530°C, hot air nozzles: 700°C, butane torch: 1300°C
- Consist of self-igniting gas soldering iron with tip 72-01-07, hot air nozzle 72-01-52, shrinking attachment 72-01-55, spanner and open wrench.



			Weight	Shelf
Туре	Code No.	Description	g	Pack
WP4 Piezo	T0051607499	Gas soldering iron self-igniting	400	1

Soldering Tips and Hot Air Nozzles for WP4 Piezo



Chisel shaped



Sloped round, chisel



Hot air nozzle



Heat shrink

- · All tips and nozzles with catalyst.
- · Packed in poly bag.

Туре	Code No.	Description	Width mm	Shelf Pack
72-01-01	T0051628599	Soldering tip, round shaped	3,0	1
72-01-02	T0051628699	Soldering tip, chisel shaped	10,0	1
72-01-03	T0051628799	Soldering tip, sloped round 45°	4,0	1
72-01-05	T0051628899	Soldering tip, needle shaped	1,5	1
72-01-06	T0051628999	Soldering tip, chisel sloped 45°	4,0	1
72-01-07	T0051629099	Soldering tip, chisel shaped	1,5	1
72-01-12	T0051629199	Soldering tip, chisel shaped	4,0	1
72-01-52	T0051629399	Hot air nozzle, Ø 6,6 mm		1
72-01-53	T0051629499	Hot air nozzle, Ø 9,7 mm		1
72-01-54	T0051629599	Heat shrink attachment	32	1
72-01-55	T0051629699	Heat shrink attachment	27	1



Butane Gas Operated Soldering Iron Set WP3EU with Piezo Ignition



- · Three functions: soldering, hot air and open flame
- Operating time 30 min. (80% filling)
- Max. temperature: soldering tip and hot air nozzle up to 450°C, open flame up to 1300°C
- Set consists of gas soldering iron, 3 soldering tips (conical 1,0 mm and 2,4 mm, chisel shaped 2,4 mm), "Hot knife", heat shrinking tip, Solder lead free ø 1,0 mm, 15 g cleaning sponge, wrench for changing, storage case.

Type / Code No.	Description	Weight g	Shelf Pack
WP3EU	Gas Soldering Iron Set	468	6

Butane Gas Operated Heavy-Duty Table-top Torch with Piezo Ignition



- · Heavy-duty table top torch with hands-free lever.
- Gas adjustment wheel. Child resistant unlock button and safety stand.
- Operating time approx. 50 min. (80% filling).
- · Approx. temperature up to 1300°C.
- For different usage like car repairs, installations, paint and varnish removal, jewelry production, plumbing and more.

		Weight	Shelf
Type / Code No.	Description	g	Pack
WT13EU	Heavy-Duty Table-top Torch	229	6



Hobbykit 1 for Pokerwork, 25 Watts



 Specially designed for wood, cork, leather burning and candle sculpting.

· All stylus points and tips packed on card

- Consist of hobby iron, straight tip 0,8 mm and sloped tip 50° / 4,0 mm, tool support and operating instruction.
- ON / OFF indicator light



					Weight	Shelf
Type / Cod	e No.	Watts	Volts	Hz	g	Pack
HK1EU*	(VDE)	25	230	50	388	6
HK1UK*	(GB)	25	230	50	398	6
HK1CH*	(CH)	25	230	50	388	6
HK1ISR*	(ISR)	25	230	50	398	6
HK1ZA*	(ZA)	25	230	50	398	6
HK1DK*	(DK)	25	230	50	388	6

^{*} while stock lasts

Stylus Points and Tips for Hobbykit 1











BS10SP*

BS11SP*

BS12SP*

Туре	Code No.	Description	Shelf Pack
MT5 / MT9*	T0054313899	2 tips, straight 0,8 mm and sloped 50°/4,0 mm	6
BS10SP*	BS10SP*	5 stylus points for decorative designs	6
BS11SP*	BS11SP*	5 stylus points for decorative designs	6
BS12SP*	BS12SP*	5 stylus points for decorative designs	6

^{*} while stock lasts



Woodburning and Hobbykit WHK30, 30 Watts



- · Woodburning and Hobby Kit, 15 Piece.
- Decorative woodburning projects by using patterns from the enclosed project booklet which includes instructions for the use of each tip and techniques for achieving best results.
- · Sculpting and embossing wax candle.
- Adding accents to wood picture frames, gourds, leather, paper mâché, fabric, etc
- Stencil cutting, pattern transfers, hot knife cutting, embossing, branding.
- Kit contains: woodburning iron 30 Watts, hot knife with blade chuck, 3 branding tips, 6 woodburning tips, pattern transfer tip, iron stand, project booklet, useful carrying case.

				Weight	Shelf
Type/ Code No.	Description	Watts	Volts	g	Pack
WHK30EU (VDE)	Woodburning and Hobbykit	30	230	541	6
WHK30UK (GB)	Woodburning and Hobbykit	30	230	549	6
WHK30CH (CH)	Woodburning and Hobbykit	30	230	546	6
WHK30ZA (ZA)	Woodburning and Hobbykit	30	230	549	6

Tips included:



Hot Knife Tip



Knife Chuck



Dot Tip



Branding Tip



Branding Tip



Branding Tip



Pattern Transfer Tip



Shading Tip



Universal Tip



Groove Tip



Calligraphy Tip



Stencil Cutting

Woodburning and Hobbykit WHK30, 30 Watts

Type/ Code No.	Description	Shelf Pack
WBTK12EU	Tip Kit, 12 parts 30 W	6



Hobbykit 2 Stained Glass Soldering Iron, 80 Watts



- A safe hobby iron designed for decorative glass work (Tiffany) around the house, such as lamp shades and glass pictures.
- Consist of hobby iron with tip SG10, tool support and operating instruction.
- ON / OFF indicator light



C	C

Type / Coo	de No.	Watts	Volts	Hz	Weight a	Shelf Pack
HK2EU	(VDE)	80	230	50	445	6
HK2UK	(GB)	80	230	50	455	6
HK2CH	(CH)	80	230	50	445	6
HK2ZA	(ZA)	80	230	50	455	6

Soldering Tips for Hobbykit 2

· All soldering tips packed on card.



SG11, WHA30, WHA31

Туре	Code No.	Description	Width mm	Shelf Pack
SG10	T0054327099	"Longlife" tip, iron-plated, sloped 45°	7,0	6
SG11	T0054327299	"Longlife" tip, iron-plated, chisel shaped	5,0	6
WHA30	T0054005399	"Longlife" tip, iron-plated, chisel shaped	10,0	6
WHA31	T0054005499	"Longlife" tip, iron-plated, chisel shaped	6,0	6



Temperature Controlled Stained Glass Iron, 100 Watts

- · Temperature controlled stained glass iron made to the highest professional standards.
- Temperature is controlled according to the Weller® Magnastat Principle.
- The Weller® soldering irons with automatic temperature control guarantee an outstanding heat supply and restrict the energy supply when the tool idles.
- · Working temperature: approx. 340°C
- Idle temperature: approx. 370°C
- · Consist of stained glass iron with tip SG40, iron support and operating instruction.







					Weight	Shelf
Туре	Code No.	Watts	Volts	Hz	g	Pack
Profikit 100	T0056208699	100	230	50	445	1

Soldering Tips for Profikit 100

· All soldering tips packed on card.





SG43

Туре	Code No.	Description	Width mm	Shelf Pack
SG40	T0054005799	"Longlife" tip, iron-plated, straight, sloped 45°	7	6
SG41	T0054005899	"Longlife" tip, iron-plated, straight, chisel shaped	7	6
SG43	T0054006099	"Longlife" tip, iron-plated, bent, chisel shaped	7	6



Temperature Controlled Stained Glass Iron, 200 Watts




- Temperature controlled stained glass iron made to the highest professional standards.
- Temperature is controlled according to the Weller® Magnastat Principle.
- The Weller® soldering irons with automatic temperature control guarantee an outstanding heat supply and restrict the energy supply when the tool idles.
- Working temperature: approx. 290°C
- · Idle temperature: approx. 335°C
- Consist of stained glass iron with hammer soldering tip SG50/6, iron support and operating instruction.



					Weight	Shelf
Туре	Code No.	Watts	Volts	Hz	g	Pack
Profikit 200	T0056209699	200	230	50	976	1

Soldering Tips for Profikit 200



- · All soldering tips packed in polybag.
- Tips with Weller® Magnastat temperature control for higher temperature on request.

			Width	Shelf
Туре	Code No.	Description	mm	Pack
SG50/6	T0054006199	"Longlife" tip, iron-plated, hammer shaped, Ø 16 mm		1
SG51/6	T0054006299	"Longlife" tip, iron-plated, hammer shaped, \emptyset 6 and 1	0 mm	1
SG52/6	T0054006399	"Longlife" tip, iron-plated, chisel shaped, straight	10	1
SG53/6	T0054006499	"Longlife" tip, iron-plated, chisel shaped, bent	10	1



Soldering Station for Stained Glass, 80 Watts

- · Soldering station 80W with soldering iron 80W, 24V.
- · Ideal for Tiffany/Stained glass work.
- · Analogic controlled electronic for soldering tool up to 80W.
- Temperature control via rotary potentiometer.
- Temperature range 150°C 450°C.
- · Automatic tool recognition.
- · Protection class I.
- Consits of: Control unit P81, Soldering iron LR82, with soldering tip SG83 (sloped 35°, ø 7,4mm) and Safety rest KH27.





Туре	Code No.	Description	Watts	Volts	Weight g	Shelf Pack
WHS80	T0056829699	Soldering Station analog	80	230	3300	1

Soldering Tips for Soldering Station WHS80

Туре	Code No.	Description	Width mm	Shelf Pack
SG83	T0054013499	Round sloped 35°	7,4	1
HT2	T0054426199	Chisel shaped	5,2	1
HT3	T0054426299	Chisel shaped	7,0	1

Spare Parts for Soldering Station WHS80

Туре	Code No.	Description	Weight g	Shelf Pack
LR82	T0052615299	Soldering iron 80W, 24V, with tip HT2	267	1
KH27	T0051502799	Safety rest	467	1



Benchtop Smoke Absorber WSA350



- · Removes much of the noxouis solder flux fume from workplace
- Quit fan, sound level 45-50 dB(A)
- Absorption capacity: 1,25m3/min
- · Activated Carbon filters, 3 filters included.

Specifications:

- · Activated carbon contend per filter: 9g
- · Max. capacity for noxious component per filter: 2,5g
- Size of filter: 130 x 130 x 10mm





Type / Code No.	Description	Watts	Volts	weight g	Shelf Pack
WSA350EU	Benchtop Smoke Absorber	20	230	1290	1

Spare Filters for Smoke Absorber WSA350

Type / Code No.	Description	Shelf Pack
WSA350F	Activated Carbon Filters (3pcs.)	1



Screwdrivers, 1000 Volts Insulated

- · Insulated according Norm 1000 V 10 IEC 60900: 2004
- · VDE / GS certificated
- · Co-molded handles for maximum comfort
- · Blades made of 8660 steel











Type / Code No.	Description	Blade Length in mm	Weight in g	Shelf Pack
PH080	Phillips® PH 0 x 80	80	32	12
PH110	Phillips® PH 1 x 100	100	85	12
PH210	Phillips® PH 2 x 100	100	95	12
PH315	Phillips® PH 3 x 150	150	180	12











Type / Code No.	Description	Blade Length in mm	Weight in g	Shelf Pack
PZ080	Pozidriv PZ 0 x 80	80	32	12
PZ110	Pozidriv PZ 1 x 100	100	85	12
PZ210	Pozidriv PZ 2 x 100	100	95	12
PZ315	Pozidriv PZ 3 x 150	150	180	12











Type / Code No.	Description	Blade Length in mm	Weight in g	Shelf Pack
SL25	Slotted 2,5 x 0,4 x 80	80	32	12
SL40	Slotted 4,0 x 0,8 x 100	100	58	12
SL65	Slotted 6,5 x 1,2 x 150	150	117	12



Type / Code No.	Description	Weight in g	Shelf Pack
SD8SET	Screwdriver Set 8 pcs. Consist of: Phillips® PH 1 x 100 / PH 2 x 100 Pozidriv PZ 1 x 100 / PZ 2 x 100 Slotted 2,5 x 80 / 4,0 x 100 / 6,5 x 150 Main Tester 140	692	6



Pliers, 1000 Volts Insulated

- Insulated according Norm 1000 V 10 IEC 60900: 2004
- VDE / GS certificated
- · Co-molded handles for maximum comfort







	Length	Weight	Shelf	
Type / Code No.	Description	mm	g	Pack
CP180	Combination Pliers	180	301	6
HLCP180	High Leverage Combination Pliers	180	325	6
DCN160	Diagonal Cutting Nipper	160	243	6
HLDCN160	High Leverage Diagonal Cutting Nipper	160	256	6
LNP200	Long Nose Pliers	200	241	6
WS160	Wire Stripper	160	224	6
TGP250	Tongue & Groove Pliers	250	428	6





Wiss®

Wiss® Table of Contents

Contents	Page No.				
Snips Introduction	213				
Metalmaster® Compound Action Snips	224-227				
Metal-Wizz [®] Snips	228				
All-purpose Cutter	228–229				
Snips out of Drop Forged Double Hardened Steel	230–231				
Heating, Ventilating and Air Conditioning Tools (HVAC)	232-234				
Pipe Drawing Tong	234				
Metall Rivetter and Nibbler	234				
Multi Purpose Snips and Cable Shears	235				
Household Scissors and Industrial Shears	236-238				
Heavy Duty Industrial Shears	238				
Upholstery, Carpet, Drapery and Fabric Shears	238				
Quick-Clip® Speed Cutters and Industrial Thread Nippers					
Wiss® Numerical Index	256				

Key to Symbol





Metalmaster® Compound Action Snips

The Wiss® line of Metalmaster® compound action snips is the most complete line on the market. Metalmaster® snips are one of the most advanced metal cutting tools available today. Originally developed for cutting the extremely tough alloys used in the aircraft industry, (hence the nickname Aviation snips), Metalmaster® snips have become the favorite of most craftsman who work with metal. Wiss® Metalmaster® snips are widely used by home craftsman and professional metal workers in gutter and flashing work, fabrication of

heating and cooling ducts and for aluminum siding installation.

Wiss® Metalmaster® snips are indispensable to homeowners and maintenance specialists and to industrial workers in the appliance, aircraft, automotive, electrical, and construction industries. It is the versatility of Wiss® Metalmaster® snips, in addition to their superior cutting qualities, that has made them so popular. Wiss® Metalmaster® snips cut with half the effort required of conventional snips and handle even the biggest jobs. They cut acute angles, complex patterns and perfect circles of even small diameter in galvenized steel up to 18 gauge (0,049" / 1,22 mm).

The M5R is recommended for 16 gauge (0,065" / 1,65 mm).

The jaws of Wiss® Metalmaster® snips are made of extra tough and wear-resistant special molybdenum steel to provide the extra service demanded by the compound lever action and to withstand the severe strain of cutting heavy stock or tight curves. The M41R Pipe and Duct Snips have been specifically developed for the heating and air conditioning industry. They also feature the compound lever action, but have in addition a ball bearing jaw action that automatically adjusts the blade clearance to ensure a squarer, cleaner cut. They cut flat sheet metal without distortion to cut edges.

The Wiss® MultiMaster® combines the long cut of tinners snips with the strength of compound action. This compound action multiplies the force of the hand by 5 times. It is great for making long, fast cuts in several types of material including: paper, plastic, sheet metal, aluminum, vinyl siding, and screening. The Wiss® MultiMaster® cuts up to 20 guage steel. The Wiss® MultiMaster® features non-slip, serrated jaws and non-slip textured grips.

Snips selection chart


To find the proper snips for your requirements, check the chart below. Simply find your requirements in the listing. The applicable snips are indicated in the chart.

	Metalmaster M1R, M2R M3R, M300 & M400	M6R, M7R	M41R	Snips B series	MPC3	Metalmaster M5R	Metalmaster M8R / M9R	Metalmaster Special series M1RS1 & M2RS1
Do-it-yourselfer	•	•	•	•	•		•	
Roofer	•	•		•			•	
Mechanic	•	•		•			•	
Autobody Worker	•	•		•			•	
Plumber	•	•		•			•	
Heating & Cooling Specia	ılist •	•	•	•			•	
Electrician	•	•		•			•	
Vocational Teacher	•	•	•	•		•	•	
Maintenance Worker	•	•		•			•	
WISS SNIPS FOR SPECIA	AL JOBS							
Notching & Nibbling Hear	vy Stock					•		
Cutting Curves	•	•					•	•
Double Cut-Snips			•					




Metalmaster® Compound Action Snips

- Non-slip serrated jaws of Wiss® Metalmaster® snips are made of extra tough, wear-resistant molybdenum steel to provide extra service demanded by the compound lever action.
- · Withstands severe strain of cutting heavy stock and tight curves.
- · Handles are formed of high strength steel.
- · Handles have a margin of strength far above the limit of hand power that can be exerted.



Metalmaster® Compound Action Snips



Code No.	Grip colour	Len Inch	gth mm	Inch	mm	Recommended max. capacity low carbon cold rolled steel	Pack oz	Weight g	Shelf Pack
M1R	Red	9 ³ / ₄	248	1 3/8	35	18 Gauge Steel (0,049"/1,22mm)	84	2381	6
M2R	Green	9 3/4	248	1 ³ / ₈	35	18 Gauge Steel (0,049"/1,22mm)	84	2381	6



Metalmaster® Vertical Compound Action Snips

- Vertical compound action snips allowing easier cutting when working either overhead or on the bench
- · Long handles with soft grips reduce strain when cutting
- · Deep serrated blades ensure constant gripping while cutting











K 1

Code No.	Grip colour	Length mm	mm	Recommended max. capacity low carbon cold rolled steel	Weight g	Shelf Pack
M8R	red	215	45	22 Gauge Steel (0,028"/0,71 mm)	477	6
M9R	green	215	45	22 Gauge Steel (0,028"/0,71 mm)	474	6

Metalmaster® Compound Action Snip

- · Cuts straight, left or right in light stock.
- · Perfect for home craftsman.



Code		Length			<	Recommended max. capacity	Pack	Shelf	
No.	Grip colour	Inch	mm	Inch '	mm	low carbon cold rolled steel	0Z	g	Pack
M3R	Yellow	9 ³ / ₄	248	1 ¹ / ₂	38	18 Gauge Steel (0,049"/1,22 mm)	84	2381	6




Metalmaster® Offset Snips



- · M6R cuts left and straight.
- · M7R cuts right and straight.
- · Offset blades keep hands clear of metal.
- Non-slip serrated jaw of tough molybdenum steel allows for compound lever action.
- · Withstands strain of cutting heavy stock and tight curves.
- · Spring-action for fast, effortless feed.
- Handle of high tensile strength alloy steel exceeds hand power limit.
- · Handy hang-up hole.
- Non-slip, textured grips and safety latch for superior control.

Code No.	Grip colour	Length Iour Inch mm		Inch	mm	Recommended max. capacity low carbon cold rolled steel	Pack oz	Weight g	Shelf Pack
M6R	Red	9 1/4	233	1 1/4	32	18 Gauge Steel (0,049"/1,22 mm)	84	2381	6
M7R	Green	9 1/4	233	1 1/4	32	18 Gauge Steel (0,049"/1,22 mm)	84	2381	6

Metalmaster® Special Series Snips



- · M1RS1 cuts left.
- · M2RS1 cuts right.
- · Specially hardened to cut exotic metals.
- Non-slip serrated jaw of tough molybdenum steel allows for compound lever action.
- · Withstands strain of cutting heavy stock and tight curves.
- · Spring-action for fast, effortless feed.
- Handle of high tensile strength alloy steel exceeds hand power limit.
- · Handy hang-up hole.
- Non-slip, textured grips and safety latch for superior control.

Code		Length			Recommended max. capacity		Pack	Shelf	
No.	Grip colour	Inch	mm	Inch 'T	mm	low carbon cold rolled steel	0Z	g	Pack
M1RS1	Blue	9 3/4	248	1 3/8	35	18 Gauge Stainless Steel (0,049"/1,22 mm)	84	2381	6
M2RS1	Blue	9 ³ / ₄	248	1 ³ / ₈	35	18 Gauge Stainless Steel (0,049"/1,22 mm)	84	2381	6



Metalmaster® Bulldog Snip

- · For notching or trimming extra heavy stock.
- Non-slip, serrated jaw made of tough molybdenum steel allows for compound lever action.
- · Withstands strain of cutting heavy stock and tight curves.
- · Spring-action for fast, effortless feed.
- Handle of high tensile strength alloy steel exceeds hand power limit.
- · Handy hang-up hole.
- Non-slip, textured grips and safety latch for superior control.



Code		Length		3	*	Recommended max. capacity	Pack Weight		Shelf
No.	Grip colour	Inch	mm	Inch '``	mm	low carbon cold rolled steel	0Z	g	Pack
M5R	Red	9 1/4	233	7/8	22	16 Gauge Steel (0,65"/1,65 mm)	70	1985	6

Metalmaster® Pipe and Duct Snip

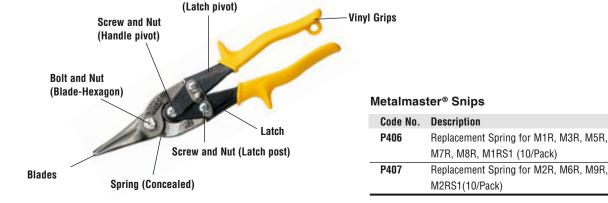
- · Cuts curves, straight or any combination.
- Cuts any shape ducts, seams, sheet metal stock, vinyl tiles and plastic laminates.
- Non-slip serrated jaw of tough molybdenum steel allows for compound lever action.
- Patented ball-bearing jaw action automatically adjusts blade clearance for squarer, cleaner cuts.
- · Spring-action for fast, effortless feed.
- Handle of high tensile strength alloy steel exceeds hand power limit.
- · Non-slip, textured grips and safety latch for superior control.

Screw and Nut



Code	Length		2	2	Recommended max. capacity	Pack Weight		Shelf	
No.	Grip colour	Inch	mm	Inch ¹⁴	mm	low carbon cold rolled steel	0Z	g	Pack
M41R	Yellow	9 1/4	233	⁹ /16	14	20 Gauge Steel (0,035"/0,89 mm)	73	2084	1

Repair Parts for Snips and Industrial Cutting Tools



Shelf Pack

1

1



Metal-Wizz® Snip



- · Cuts curves, straight or any combination.
- Metal-Wizz® snips designed for home craftsman.
- Used for cutting screening, hardware cloth, synthetic shingles, tile gutters, downspouts, and carpeting.
- Non-slip serrated jaw of tough molybdenum steel allows for compound lever action.
- · Spring-action for fast, effortless feed.
- Handle of high tensile strength alloy steel exceeds hand power limit.
- · Non-slip, textured grips and safety latch for superior control.

Code	Len				Recommended max. capacity	Pack Weight		Shelf
No.	Inch	mm	Inch 1↔1 3	mm	low carbon cold rolled steel	0Z	y	Pack
MPC3	9	229	1 ³ / ₈	35	20 Gauge Steel (0,035"/0,89 mm)	72	2041	6

Metalmaster® Snip



- Combines the long cut of tinners snips with the strength of compound action.
- Compound action multiplies the force of the hand by five times.
- Great for making long, fast cuts in sheet metal, aluminum, and much more.
- · Cuts up to 20 gauge steel.
- Features non-slip, serrated jaws as well as non-slip textured grips.

Code No.	Leng Inch	th mm	Inch	mm	Recommended max. capacity low carbon cold rolled steel	Pack V	Weight g	Shelf Pack
M300	10 ¹ / ₂	267	3	76	20 Gauge Steel (0,035"/0,89 mm)	72	2041	6

All-purpose Cutter



- 3"/ 76 mm serrated blades provide longer cut than most tools.
- Serrated blades grab hold and aggressively cuts through the material.
- Compound action provides up to 5:1 power ratio for easy cutting.
- · Chrome-plated blades resist rust and corrosion.
- · Spring loaded for faster opening.
- · Non-slip textured cushion grips.
- Small closed position handle design for smaller hands.
- Cuts cardboard, shingles, wire mesh, sheet metal, sheet vinyl and so much more.

Code	Length		€:		Pack Weight		Shelf
No.	Inch	mm	Inch 1←3	mm	0Z	g	Pack
MPX	10 ¹ / ₂	267	3	76	72	2041	6



MultiMaster® Snip

- Offset Compound Action Snip with 75 mm cut length.
- Perfect snip for many different cuts.
- · Non-slip grips.
- Cuts sheet metal, aluminium, plastic, soft wire, vinyl siding, gutters, rubber, textile, cardboards, paper and more.



Code No.	Length mm	mm mm	Recommended max. capacity low carbon cold rolled steel	Weight g	Shelf Pack
M400	305	75	20 Gauge Steel (0,035"/0,89 mm)	450	6



"Berlin" Pattern Snips, right cut



Туре	Code No.	Packed	Cut	Cuts Metal Sheet up to mm	Length mm	Weight g	Shelf Pack
B12R	T0073500001	Carded	right	0,8	250	452	6

Shape Cutting Punch Snips, right and left cut



Туре	Code No.	Packed	Cut	Cuts Metal Sheet up to mm	Length mm	Weight g	Shelf Pack
B22R	T0073500002	Carded	right	0,8	250	514	6
B22L	T0073500003	Carded	left	0,8	250	514	6
B23R	T0073500004	Carded	right	0,8	275	571	6
B23L	T0073500005	Carded	left	0,8	275	541	6

Circular Cutting Punch Snips, right and left cut



Туре	Code No.	Packed	Cut	Cuts Metal Sheet up to mm	Length mm	Weight g	Shelf Pack
B32R	T0073500006	Carded	right	0,8	250	501	6
B32L	T0073500007	Carded	left	0,8	250	506	6



Ideal Tin Snips, right and left cut



Туре	Code No.	Packed	Cut	Cuts Metal Sheet up to mm	Length mm	Weight g	Shelf Pack
B42R	T0073500008	Carded	right	0,8	260	627	6 T
B42L	T0073500009	Carded	left	0,8	260	658	6

Pelican Snips straight, right cut



Туре	Code No.	Packed	Cut	Cuts Metal Sheet up to mm	Length mm	Weight g	Shelf Pack
B50R	T0073500012	Carded	right	0,8	300	699	6



Heating, Ventilating and Air Conditioning Tools

- · Traditional tools of the sheet metal trades.
- · Wiss® HVAC tools are made from the finest quality steel for better edges and long life.
- Treated industrial finish helps prevent rust.
- · Cushion grip handles for all-weather comfort and grip.
- Review this catalog for the largest selection of top brand HVAC tools available.
- · Suffix "V" in Code No. denotes carded product.

3-Blade Hand Crimper



- · Crimps up to 22 and 24 gauge sheet metal.
- · Compound action jaw.
- · Jaw of finest quality steel for better edges and long life.
- · Rust resistant blades..
- · Cushion handle for all-weather comfort.
- · Matte black finish and red plastisol grip.

Code	Throat	Depth	Lenç	jth	Pack V	Veight	Shelf
No.	Inch	mm	Inch	mm	0Z	g	Pack
HC3V	1 1/4	30	9 1/4	222	42	1191	3

5-Blade Hand Crimper



- Joins sheet metal pipes of same size that are corrugated, round or square.
- · Compound action jaw.
- · Jaw of finest quality steel for better edges and long life.
- · Rust resistant blades.
- · Cushion handle for all-weather comfort.
- · Matte black finish and red plastisol grip.

Code	Throat I	Depth	Leng	th	Pack W	/eight	Shelf
No.	Inch	mm	Inch	mm	0Z	g	Pack
HC5V	1 1/4	30	9 1/4	222	48	1362	3

Hand Notcher



- Produces true 30° V-shaped cut in sheet metal.
- · Compound action jaw.
- Clean notching without slippage.
- · Jaw of finest quality steel for better edges and long life.
- · Rust resistant blades.
- · Cushion handle for all-weather comfort.
- · Matte black finish and red plastisol grip.

Code	Cutting	Throat	Depth	Leng	gth	Pack V	Veight	Shelf
No.	Angle	Inch	mm	Inch	mm	0Z	g	Pack
HN1V	30°	1 ^{3/} 16	20	8 1/2	204	48	1362	3



Hand Seamer

- Produces a permanent tight fitting seam.
- · Compound action jaw.
- 1/4" incremental depth marks on jaw.
- Jaw of finest quality steel for better edges and long life.
- · Rust resistant blades.
- · Cushion handle for all-weather comfort.
- · Matte black finish and red plastisol grip.



Code	Jaw D	epth	Jaw W	idth	Lengt	h	Pack Weig	jth	Shelf
No.	Inch	mm	Inch	mm	Inch	mm	0Z	g	Pack
HS1V	1/4-1 1/4	6-30	3 1/4	78	8 3/4	210	69	1956	3

Offset Hand Seamer

- 1/4" incremental depth marks on jaw.
- Compound action jaw for easy metal bending and flattening.
- · Jaw of the finest quality steel for better edges and long life.
- · Rust resistant blades.
- · Cushion handle for all-weather comfort.
- · Matte black finish and red plastisol grip.



Code	Jaw Do	epth	Jaw W	/idth	Leng	th	Pack We	eight	Shelf
No.	Inch	mm	Inch	mm	Inch	mm	0Z	g	Pack
THS2	1/4-1 1/4	6-30	3 ¹ / ₄	78	8 ³ / ₄	210	138	3912	6



Metal Rivetter



- Two-handed operation.
- · Low construction height.
- For perfect bonding of two metal sections by bending pre-pressed brackets up to sheet steel 2 x 0,8 mm.

Туре	Code No.	Packed	Length mm	Weight g	Shelf Pack
HPC1	T0070585051	Bulk	350	900	1
LS1	T0074540005	Hole punch for HPC1			1

Metal Rivetter



- · One-handed operation with restoring spring.
- For perfect bonding of two metal sections by bending pre-pressed brackets up to sheet steel 2 x 0,8 mm.

Туре	Code No.	Packed	Length mm	Weight g	Shelf Pack
HPC2	T0070585061	Bulk	250	700	1
LS2	T0074540010	Hole punch for HPC2			1

Metal Nibbler



- Design: Chip width 2,8 mm.
- For sheet steel up to 1,2 mm, non-ferrous metals, aluminium. Straight cuts for U- and C sections.
- M11R with automatic chip breaker for comprehensive cutting out and cutting in.

Туре	Code No.	Packed	Grip	Length mm	Weight g	Shelf Pack
M10RW	T0073801027	Carded	Green	265	450	6
M11R	T0073801127	Carded	Black	265	450	6
EM1011	T0074541011	Bulk	Replacement	Blade for M10RW and M	/11R	1



Jeweller Snip

· Jeweller Snip for fine metal sheets and wire.



Туре	Code No.	Packed	Cuts Metal Sheet up to mm	Length mm	Weight g	Shelf Pack
G10	T0073500013	Carded	0,5	180	118	6

Multi Purpose Snips

- · Blades made of stainless special steel.
- For cutting fine metal sheets, paper, fabrics, plastic, wire, leather, flowers etc.



	Code		Cuts Metal Sheet	Length	Weight	Shelf
Type	No.	Packed	up to mm	mm	g	Pack
G21	T0073500015	Carded	0,5	190	135	6

- · Spring-loaded blades for reduced fatigue on repeated cuts.
- · Soft-touch co-molded handles for maximum comfort.
- 420 Stainless blades provide maximum corrosion resistance.
- · Wire cutter notch for easy cutting of light-gauge wire.
- · Safety-latch locks blades closed for storage.
- Heavy-duty design is perfect for shop, garden, and craft cutting jobs.



Code		Length	Weight	Shelf
No.	Packed	mm	g	Pack
WEZSNIPEU	Carded	216	150	6

Cable Shear

- · Blades made of stainless special steel.
- For soft cables up to 10 mm.
 For pure copper cable up to 6 mm



	Code		Length	Weight	Shelf
Type	No.	Packed	mm	g	Pack
G22	T0073500045	Carded	160	128	6



Household and Sewing Scissors



- · Completely nickel-plated.
- For board, paper and fabrics.

	Code		Length	Weight	Shelf
Type	No.	Packed	mm	g	Pack
H15	T0073500049	Carded	150	75	6



- · Soft comfort grips with oversize high-leverage bottom ring.
- · Stainless steel blades for corrosion resistance.
- Adjustable pivot allows fine-tuning to most comfortable setting.
- Straight blades can be easily re-sharpened.
- Cuts paper, fabric, cardboard, craft materials, and more.
- 130 mm and 200 mm combination set is great for sewing and crafts.

Code		Length	Weight	Shelf
No.	Packed	mm	g	Pack
WHCS2	Carded	130 + 200	200	4



- Corrosion-resistant stainless steel blades separate for thorough cleaning.
- · Dishwasher-safe ergonomically designed polypropylene grips.
- Serrated blades grip uneven materials better for easier cutting
- Semi-circular notch on lower blade perfect for cutting rounded items.
- Cuts paper, fabric, cardboard, craft materials, and more.

Code No.	Packed	Length mm	Weight	Shelf Pack
W8TA	Carded	200	109	4



Industrial Shears

- · Special steel for easier cutting.
- · For board, paper, plastic films, leather, etc.



Туре	Code No.	Packed	Length mm	Weight g	Shelf Pack
H20	T0073500016	Carded	200	218	6
H21	T0073500017	Carded	280	382	6

- · High leverage comfort grip for right or left-handed use.
- 420 Stainless blades provide maximum corrosion resistance.
- Serrated lower blade grips materials securely for more even cutting.
- · Adjustable pivot allows fine-tuning to most comfortable setting.
- Blunt point on lower blade for added safety.
- Semi-circular notch on lower blade for faster, easier rope cutting.
- Heavy-duty blade cuts cardboard, rope, rubber, screen, and more.
- Straight blade can be easily re-sharpened (professional re-sharpening is recommended for serrated blade).



Code		Length	Weight	Shelf
No.	Packed	mm	g	Pack
W912	Carded	250	150	4

School and D-I-Y Scissors

- · Blades made of special stainless steel.
- · For board, paper, plastic films, leather, etc



Туре	Code No.	Packed	Length mm	Weight g	Shelf Pack
H26	T0073500054	Carded	230	123	6



Wall Paper Scissor



- Nickel-plated
- · Extra long blades

	Code		Length	Weight	Shelf
Type	No.	Packed	mm	g	Pack
H32	T0073500048	Carded	250	237	6

Heavy Duty Industrial Shears



- · Finest quality cutlery steel.
- · Black handle
- · Hot drop-forged polished blades.
- Patented SET-EASY® pivot

Code	Length			Paci			Shelf
No.	Inch	mm	Inch	mm	0Z	g	Pack
20N	10 ¹ / ₄	260	4 3/4	121	70	1985	6
22N	12 ¹ / ₄	311	6 ¹ / ₈	155	108	3062	6

Upholstery, Carpet, Drapery, and Fabric Shears



- Finest quality cutlery steel.
- Thicker, heavy duty blades cut through multiple. layers and tough material.
- Hot drop-forged polished blades.
- Patented SET-EASY® pivot

Code	Length		-	Pack Weight			Shelf
No.	Inch	mm	Inch	mm	0Z	g	Pack
20WN	10 ¹ / ₄	260	4 3/4	121	84	2381	6
22WN	12 ¹ / ₄	311	6 ¹ / ₈	155	124	3515	6



Stainless Steel Industrial Thread Nippers

- · Ice tempered, stainless steel blades.
- · Ice tempering process provides long lasting cutting edge.
- · Blades are micro-honed for smooth, precise cutting.
- 50% lighter than forged clippers.
- · Easy to resharpen.
- · Computer engineered for durablilty and blade set.



Code	Length			Pack Weight	Shelf
No.	Inch	mm	Inch	g	Pack
TC1 Sharp points	4 ⁵ /8	117	1 1/4 32	580	6

Quick-Clip® Lightweight Speed Cutters

- · Stainless steel replaceable blades.
- Positive spring-action reopens blades for fast cutting.
- · Heavy duty contour design.
- 1570B comes with sharp points, 1571B with blunt points.
- Industrial PVC plastic handle.



Code	Leng	ıth	≥.	-	Pack Weight	Shelf
No.	Inch	mm	Inch [↔]	mm	g	Pack
1570B	4 3/4	121	1	26	284	6
1571B	4 3/4	121	1	26	284	6



Folding Utility Knife



- Folding design lets blade recess completely into handle for safe storage (when using standard + hook blades)
- Quick charge mechanism for easy blade removal and replacement
- Comfortable, non-slip co-molded grip with anodized aluminium housing
- · Thumb pin allows one-hand opening
- · Right or left-hand use by changing thumb pin and belt clip
- 10 standard blades (Trapeze) in dispender included
- · Blister packed, 10 pcs. in coloured display box

Type / Code No.	Description	Weight g	Shelf Pack
WKFQ4REU	Folding Utility Knife	205	10

Folding Utility Knife Set, 20 pcs.



- · Same utility knife like WKFQ4REU
- · All parts fixed in nylon case
- · Blister packed, 5 Sets in coloured display box
- Set consits of Utility Knife, 10 Standard Blade (Trapeze),
 5 Hook Blades, 2 Linoleum Blades and 2 Scoring Blades

Type / Code No.	Description	Weight g	Shelf Pack
WKFQ4SETEU	Folding Utility Knife Set	536	5

Replacement Blades for WKFQ4







· Blister packed

Type / Code No.	Description	Shelf Pack
SB10EU	Standard Blade (Trapeze), 10 pcs. in dispender	6
HB5EU	Hook blade, 5 pcs. in dispender	6



Ratchet Pipe Cutters

- Unique ratcheting design to cut pipes also in tight spaces.
- For cutting pipes made of brass, copper, aluminium, PVC and other thin-walled conduit material from diameter 3 mm (¹/₈") up to 29 mm (1¹/₈").
- Interior ratchet mechanism rotates 360° inside tool head.
- Extra cutting wheel storage in handle (medium and large models only).
- · Blister packed






Type / Code No.	Description	For Pipe Diameter	Shelf Pack
WRPCSMEU	Ratched Pipe Cutter – Small	$3\text{mm} - 13\text{mm} \left(\frac{1}{8} - \frac{1}{2} \right)$	3
WRPCMDEU	Ratched Pipe Cutter – Medium	6mm – 23mm (¹ / ₄ " – ¹ / ₂ ")	3
WRPCLGEU	Ratched Pipe Cutter – Large	8mm – 29mm (⁵ / ₁₆ " – 1 ¹ / ₈ ")	3

Replacement Cutting Wheels for Pipe Cutters

Type / Code No.	Description	Shelf Pack
WRPCWH1EU	Cutting Wheel (2/card) for WRPCSMEU	6
WRPCWH2EU	Cutting Wheel (2/card) for WRPCMDEU + WRPCLGEU	6

Notes



Cooper Tools GmbH

Carl-Benz-Str. 2 74354 Besigheim

Tel: +49 (0) 7143 580-0 Fax: +49 (0) 7143 580-108

Apex Tool Group

Washington, Tyne & Wear NE37 1LY

Cooper Tools S.A.S.

25 Rue Maurice Chevalier BP 46 77832 Ozoir-la-Ferrière Cedex

Tel: (01) 60.18.55.40 Fax: (01) 64.40.33.05

Apex Tool S.r.l.

20090 Cusago (MI) Tel: (02) 9033101 Fax: (02) 90394231 THE NETHERLANDS

Cooper Tools B.V.

Phileas Foggstraat 16 7821 AK Emmen Drenthe Tel: (0591) 66 75 00 Fax: (0591) 66 75 95

www.apextoolgroup.eu www.weller.eu

