

RESHAPING THE LANDSCAPE.

INTRODUCING THE CUB CADET LAWN & GARDEN LINE-UP 2019 CUSTONER SERVICE SERVICE & WARRAIITY SUPPORT

YOU ARE BACKED BY OUR

ADVANTAGE

ADVANTAGE

•

THE ALL-NEW ULTIMA SERIES **BEST CUT** IN ITS CATEGORY

CubCadet



BUILT FOR CANADIANS. SUPPORTED BY CANADIANS.

Engineered and built in North America, Cub Cadet[®] is the standard for Canadians who want products that are carefully, thoughtfully, and purposefully designed around people. When you buy a Cub Cadet[®] you're backed by our Canadian Advantage, which includes outdoor power equipment that is engineered and tested in Canada for Canadian conditions, bilingual customer service support, and a nationwide network of 1,100 Service Dealers, which includes your dealer.

QUALIFIED AND SUPERIOR SUPPORT STAFF

As part of the Canadian Advantage, all Cub Cadet[®] owners benefit from experts that make for a 100% effortless experience.



EQUIPMENT TESTED IN CANADA



TECHNOLOGY-TRAINED SUPPORT STAFF



BILINGUAL CUSTOMER SERVICE SUPPORT



1,100 SERVICE DEALERS IN OUR NATIONWIDE NETWORK



EXPERT SERVICE, LOCALLY OWNED.

YOUR AUTHORIZED CUB CADET DEALER MAKES YOUR EXPERIENCE EVEN BETTER.

TABLE OF CONTENTS

Cub Cadet

ULTIMA ZTZ Cub Cadet

XT Enduro Series [™] Advantages	4
XT2 and XT3 Enduro Series™ Tractors	5
XT1 Enduro Series™ Tractors and Neighbourhood Rider	6
XT Enduro Attachments and Accessories	7
XT Enduro Selection Guide	8-9
Zero-turn Riders Advantages	
Zero-Turn Riders	11
NEW Ultima® Series	12-13
Zero-Turn Attachments and Accessories	
Pro Z Commercial Zero-Turn	15
Zero-Turn Selection Guide	16-17
Walk-Behind and Self-Propelled Mowers	18
Mowers Selection Guide	19
Chore Equipment	20-21
Challenger UTV	

And they know equipment. They know how to take care of it and they know you. Cub Cadet[®] dealers are part of your community, locally owned and operated. You'll get exceptional financing, great offers and the expertise you can only find from professionals who sell and service Cub Cadet[®] equipment every day. Our dealers and customers have access to the strongest support in the Canadian industry.

STRENGTH BUILT INTO EVERY DETAIL. XT ENDURO SERIES" ADVANTAGES

- Incredibly Responsive Handling Steering system delivers optimized command and control for a comfortable ride
- Standard in Comfort Refined ergonomics
- Advanced Cutting Performance Muscular cutting system for durability and breakthrough bagging performance
- Corrosion Defense System with E-coat Best-in-class protection for amazing durability and appearance

- Smooth and Simple Operation Hydrostatic transmissions – no shifting, just push a pedal and go
- Strongest Support in the Industry Dedicated personal owner support
- Strongest Warranty Unlimited hours / 5-year chassis and front axle / 3-year and 4-year powertrain⁺

What It Means To Be a Cub Cadet-Certified Engine Every engine used on our products must pass a rigorous certification process to assure it is built to the Cub Cadet standard of strength, high performance and premium quality.





XT2 LX46 KW

"I picked this one up from a dealer a month ago and couldn't be more pleased with it! Handling is great and the mower deck cut is flawless. We'll see how this one performs over the next 20 years!" Ontario, CA

CUSTOMER RATING $\star \star \star \star \star$



CATTACH

A sharper blade is better, but it doesn't have to be a hassle. Our FastAttach™ blade system requires no tools, and blades can be changed quicker than ever. Offered on the XT2 SLX and GX models.

XT2 ENDURO SERIES™

- Cub Cadet EFI, Kohler® or Kawasaki® engine
- Keyless engine start (select models)
- Heavy duty front wheel bearings
- Durable Multi-Trac and Turf Master tire treads
- Front bumper and armrests (select models)
- Stronger battery power to ensure a quick start in all kinds of weather
- 3-year unlimited hours (including powertrain) + 5-year chassis and front axle unlimited hours/limited lifetime fabricated deck shell

Hauler

WE RECOMMEND THESE



CUB CADET ACCESSORIES:

Bagger

Snow blade



XT3 ENDURO SERIES[™]

- Automotive-style beltless direct drive shaft
- Cast-iron transmission and front axle
- Fully-welded steel frame
- Adjustable high-back seat with armrests
- Hydrostatic transmission and cruise control
- Advanced grip tires and heavy-duty steel front bumper on select models
- 4-year unlimited hours (including powertrain) + 5-year chassis and front axle unlimited hours/limited lifetime warranty on fabricated deck shell and drive shaft





WE RECOMMEND THESE CUB CADET ACCESSORIES:

Snow blower

Triple bagger

Fabricated deck



MAKING SERVICE AND REPAIR TO YOUR OUTDOOR POWER EQUIPMENT AN EASY TASK. WE'VE GOT YOU COVERED! **USE GENUINE PARTS**

VISIT YOUR LOCAL CUB CADET DEALER TO FIND OUT MORE!



SIMPLY AWESOME

"Bought this mower last April, mowed all summer with it, put 50 hours on it. Powerhouse mower, smooth. Perfect cut every time. Could not be happier!" Kentucky, U.S.

CUSTOMER RATING $\star \star \star \star \star \star$



XT1 ENDURO SERIES[™]

- Hydrostatic transmission
- Adjustable seating
- Comfort-grip steering
- LED headlights

3-year unlimited hours (including powertrain)

+ 5-year warranty on chassis and front axle

WE RECOMMEND THESE





Armrests

Cart

CUB CADET ACCESSORIES:

Lawn sweeper



The Neighbourhood Rider delivers the same strength, durability and Cub Cadet Signature Cut[™] as our larger riders; but in a more compact design. This rider is more than compact; it is comfortable, convenient and unmatched in guality.



NEIGHBOURHOOD RIDER

- Convenient compact design
- Mow at your own pace. Automatically control your speed with the touch of the foot pedal
- Telescoping steering wheel accommodates any size operator

Tractor cover

- Comfort from an ergonomically designed seat
- LED headlight
- Same Cub Cadet Signature Cut[™] as our larger riders
- 3-year limited warranty⁺

WE RECOMMEND THESE CUB CADET ACCESSORIES:



Mulch plug

CubCadet XT1 TRACTORS AND NEIGHBOURHOOD RIDER 6

ATTACHMENTS & ACCESSORIES

REMARKABLE VERSATILITY.

Get more done season after season with a full line of attachments and accessories designed to make your XT Enduro Series[™] tractor outperform all others. Here are a few popular choices:



CUB CADET HAULER

Featuring four collapsible sides, the hauler can be folded flat for larger loads. Side access allows for easy unloading and 10 cu. ft. offers plenty of space. When folded flat, it takes up 70% less space than a typical cart.



> 3X™ 42" THREE-STAGE SNOW THROWER ATTACHMENT

Tackles the most challenging, deepest snow falls. Quickly and easily removes up to 18" of snow.





BAGGER SYSTEMS Enhance the Cub Cadet Signature

Enhance the Cub Cadet Signature Cut[™] with breakthrough bagging performance. Twin and triple bagger options available to fit every tractor.





SNOW BLADES

Quick-adjust 46" snow blade easily changes from straight ahead to 25° for added versatility to clear snow and ice with ease.





SUN SHADE

Mow in comfort with the spacious sun shade that fits all XT Series[™] tractors. Durable tear-resistant fabric make this shade last for years.





SNOW CAB

Stay out of the cold with the spacious snow cab that fits all XT Series[™] tractors. This cab still has 360° visibility. And a strong powder-coated steel frame means it will last winter after winter.









	ENDORD BERIES				, , , , , , , , , , , , , , , , , , ,	
		\bigotimes		\bigotimes		
	LT42 C	LX42 KH	LX42	LX46		
ENGINE						
Cub Cadet certified engine	547cc Cub Cadet single cylinder OHV	22 HP Kohler® 7000 Series V-Twin OHV, 725cc	18 HP Kawasaki® FR Series V-Twin OHV, 603cc	21.5 HP Kawasaki® FR Series V-Twin OHV, 726cc		
MOWER DECK						
Deck type	Stamped	<u>.</u>	Stamped			
Cutting width / blades	42" / twin blade	42" / tw	win blade	46" / twin blade		
Deck cutting height	1" - 4"		1" - 4"			
Anti-scalping wheels (front / rear)	2 ball / 2 narrow		2 ball / 2 narrow			
Deck attach / removal	QuickAttach™		QuickAttach™			
Deck wash	Patented SmartJet [™] high-pressure deck washing system	Patented	d SmartJet [™] high-pressure deck washin	ng system		
POWER SYSTEM						
Powertrain	Tuff Torq [®] foot-controlled hydrostatic transmission (K46)	Tuff Torc	q® foot-controlled hydrostatic transmiss	sion (K46)		
Cruise control	Soft touch engagement		Soft touch engagement			
STEERING						
Steering / turning radius	Optimized steering system, sector and pinion / 16"	Optim	mized steering system, sector and pinior	ın / 16"		
Front axle	Heavy-duty cast-iron (5-year limited warranty, unlimited hours)†	Heavy-duty	v cast-iron (5-year limited warranty, unli	imited hours)*		
Ball joints	Fully adjustable / automotive-style		Fully adjustable / automotive-style			
CHASSIS						
Frame	Fully robotically-welded frame with new e-coating corrosion defense system [†]	Fully robotically	Fully robotically-welded frame with e-coating corrosion defense system $^{\!\!\!^\dagger}$			
Bumper	Optional	Optional				
ELECTRICAL SYSTEM						
Battery	12v 230 cold crank amps	I	12v 300 cold crank amps			
Headlights	LED high illumination		LED high illumination			
OPERATION						
Engine start	Electric		Electric			
PTO clutch	Lever	Lever	Electric - finge	ertip engagement		
Deck lift	Lever / 12-position / spring-assisted		Lever / 12-position / spring-assisted			
Brakes	Automotive-style disc	Automotive-style disc				
Seat	Adjustable Cub Comfort [™] high open back seat with 10° incline and slide	Adjustable Cub Comfort" high open back seat with 10° incline and slide				
Front tires	15″ x 6″ Turf Saver	15" x 6" Multi-Trac				
Front tires	20" x 8" Turf Saver	20" x 8" Multi-Trac				
WARRANTY ⁺						
Warranty	3-year unlimited hours (includes powertrain) and 5-year chassis and front axle ⁺	3-year unlim and front axle	nited hours (includes powertrain) and 5- e unlimited hours / limited lifetime fabrica	-year chassis ated deck shell [†]		
	-					

😥 = Dealer Exclusive

	XT2		XTS	8		
		\bigotimes	\bigotimes			
LX46 FAB SE	SLX50 FAB	SLX54 FAB	GX54 FAB	GSX		
	679cc Cub Cadet EFI V-Twin		24 HP Kawasaki® FR Series V-Twin OHV, 726cc	25 HP Kohler [®] Command V-Twin OHV, 725cc		
Fabricated	Fabricated		Fabricated	Optional		
46" / twin blade	50" / triple blade Fast Attach System		ple blade ch System	42," 50," 54" stamped 48," 54," 60" fabricated		
	1" - 4"		-	1.5" - 4"		
2 ball / 2 ball	2 ba	l / 2 ball / nose roller		-		
	QuickAttach™			QuickAttach™		
	Patented SmartJet [™] high-pressure de	k washing system		Patented SmartJet [™] high-pressure deck washing system		
Tuff Torq® foot-controlled hydrostatic transmission (K46)	Tuff Torq [®] foot-controlled SLT hydrostat	c transmission (K46)	Tuff Torq® GT foot-controlled hydrostatic transmission (K58)	Direct shaft drive, foot-controlled hydrostatic Hydro-Gear® cast iron transmission with diff-lock		
	Soft touch engageme	nt		Soft touch engagement		
				El chará De as Oracias		
	Electronic Power Steering (EPS) / 18"					
	Heavy-duty cast-iron (5-year limited warranty, unlimited hours) with dual grease fillings [†]					
	Fully adjustable / automotive-style					
	*	Fully robotically-welded twin c-channel frame assembly ⁺				
Brush guard	Fas	t Attach brush guard		Brush guard		
	12v 300 cold crank arr	DC.		12v 300 cold crank amps		
	LED high illuminatio			LED high illumination		
		• 				
	Push-button		Electric	Electric		
	Electric - fingertip engag	ement		Electric - fingertip engagement		
	Lever / 12-position / spring-	assisted		Electric lift with 6-position		
		Automotive-style disc				
Adjustable Cub Comfort [™] high open back seat with armrests, 10° incline and slide	s, 10° incline and slide	Deluxe high-back seat with armrests and 6" slide				
15" x 6" Multi-Trac	16" x 6.5" Turf Master					
20" x 8" Multi-Trac		23" x 10.5" Turf Master				
	4-year unlimited hours (includes powertrain) and 5-year chassis and front axle unlimited hours / limited lifetime fabricated deck shell and drive shaft [*]					

POWERFUL CHOICES.

EXCEPTIONAL CONTROL

Cub Cadet has created the industry's strongest line-up of zero-turn riders — all designed to deliver ultimate maneuverability, efficient performance and beautiful results. Whether it's a completely redesigned lap bar or the innovation of steering wheel control — an advance pioneered by Cub Cadet — expect the kind of exceptional experience that only comes from the best.



10

Synchro Steer™ Technology

Zero-turn technology with zero learning curve. Four-wheel steering and steering-wheel control reduces mowing time and provides ultimate stability on hills. Plus, the patented synchronized steering system minimizes turf damage for an unbeatable cut.

Lap Bar Control

Achieve beautiful results, while significantly cutting mowing time compared to a traditional rider. Agile handling is combined with incredible comfort features like easy-adjust lap bars with full-length comfort grips and plenty of leg room.

PRECISE CUTS

The difference is in the deck. With a suite of versatile options, Cub Cadet zero-turn mowers offer you two expertly designed decks to help you tackle the job. Choose from either a stamped or a fabricated deck for a superior cut that leads to beautiful results.

Stamped Decks

Stamped decks are engineered for greater air flow, meaning you get a more even cut. When clippings move through the deck more cleanly and efficiently, the blades cut the grass without any obstructions, leaving you with a pristine lawn.

Fabricated Decks

The strength of the fabricated deck starts in the design and ends with unparalleled durability. Not only do you get the quality cut you expect from a Cub Cadet zero-turn mower, but you have the added durability to withstand tough jobs time after time.



WORK HOUSE

"I've owned numerous riders over the years, and I have over 100 hours on this one and it's the best ever. I have some steep banks to mow and it's the safest rider I've ever owned. It'll mow straight up, straight down, sideways or whatever you need. Low center of gravity and wide track are perfect. West Virginia, U.S.

CUSTOMER RATING $\star\star\star\star\star$

THE ALL-NEW ULTIMA SERIES THE BEST CUT IN ITS CATEGORY





ULTIMA® ZT1 / ZT2 SERIES

- Stamped or fabricated deck
- Tubular steel frame and maintenance-free spindles
- Quick knob-adjust lap bars and ergonomic soft-touch rubber overmolded hand grips
- Fully adjustable premium cut-and-sew 18" high-back seat
- LED headlights and tow hitch come standard
- 3-year limited warranty/ no hour limit/llimited lifetime warranty on frame and deck shell⁺

Mulch kit

WE RECOMMEND THESE

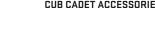




CUB CADET ACCESSORIES:

Bagger

Hauler



Z-FORCE[®] S / LX / SX SERIES

- Ideal for mowing flat and hilly terrain
- Soft touch steering wheel with quick adjust tilt column or lap bars with comfort grips
- Standard fabricated decks
- Adjustable 18" high-back seat with armrests, Elasticity Vibration Control (EVC) comfort seat on LX and SX models
- Standard rear tow hitch
- High profile rear bumper on LX and SX models
- 3-year limited warranty/ no hour limit on model S and 4-year limited warranty/ 500 hours limit on model LX and SX/limited lifetime fabricated deck[†]

MARKET EXCLUSIVE STEERING WHEEL MODEL



PREMIUM

PERFORMANCE

PACKAGE

WE RECOMMEND THESE CUB CADET ACCESSORIES:







Triple bagger

Snow blade

RZT[®] SX SERIES

- Ideal for mowing flat and hilly terrain
- Soft touch tilt steering wheel with console and led light
- Stamped or fabricated decks
- Cub Comfort[™] deluxe high-back seat
 - 3-year limited warranty/no hour limit/limited lifetime fabricated deck⁺

WE RECOMMEND THESE



CUB CADET ACCESSORIES:

Double bagger

Light kit

Mulch kit







ULTIMA® SERIES

Next-level comfort. Superior speed and control. BEST-IN-CLASS CUT QUALITY.

Step up to the ultimate all-around mowing experience.

ZT1 Get everything you need. And nothing you don't. The ZT1 was built to raise the bar for durability without sacrificing operator comfort.

Z72 Step up to maximum strength, comfort and durability with a more premium engine, a reinforced fabricated deck, tougher tires and a fully adjustable high-back seat with armrests.



Forged With Strength for Enhanced Strength and Durability

- A: Continuous square tubular steel frame
- **B:** Premium, powerful engines
- **C:** Corrosion defense e-coat system

Redefine Comfort for Maximum Speed

- D: Durable, advanced polymer seat suspension
- **E:** Rubber floor mat and ample leg room
- F: Industry-exclusive overmolded rubber hand grips
- **G:** Automotive-inspired, ergonomic, fully adjustable high-back seat

A DRIVING FORCE.

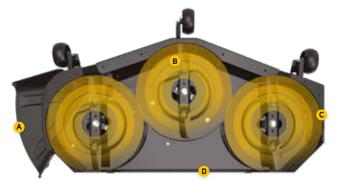
Best-in-class cut quality puts you a cut above.

AEROFORCE" DECK

The difference is in the deck. With the durability of a fabricated deck and the superior airflow of a stamped deck, the AeroForce[™] cutting system has been independently tested and proven to deliver a best-in-class cut; including:

- Fewer clumps and stragglers
- Finer clippings
- Increased evenness

And by adding our optimized bagging system, specifically designed to prevent clumping and blockage, you get even more from your mowing experience.



Fabricated Decks

Designed with unparalleled strength and durability to withstand even the toughest job time after time.

Stamped Decks

Engineered for greater airflow, stamped decks make sure clippings move through the deck cleanly and efficiently for a more even cut.

- A: Finely cut clippings and maximum vacuum
- B: Advanced baffling system
- C: Raised tunnel design with optimal airflow
- D: Fully welded, fabricated steel deck

* Based on testing and evaluation conducted with The Ohio State University of cut appearance in side discharge, mulch and bagging modes of current model Cub Cadet ZT1 54, John Deere Z355 E, Toro TimeCutter SS 5000, Hustler RAPTOR 52, Ariens ICON X 52 and Husqvarna Z 254 conducted on 5–7, June 2018. The Ohio State University does not endorse or promote Cub Cadet or any of its products and services.



Best-in-Class Cut Quality for the Perfect Pass

- **H:** Fully welded fabricated steel AeroForce $^{\scriptscriptstyle \rm M}$ deck
- I: 14 quarter-inch deck height adjustments
- J: Offset front axle for precise trimming
- K: Premium tire set

Maintain With Ease

- L: Maintenence-free spindles
- M: Hinged floor pan for easy deck access
- N: Best-in-class warranty, including deck shell and frame

ATTACHMENTS & ACCESSORIES

THE STRENGTH OF VERSATILITY.

Dial up the versatility of your rider by adding hardworking attachments that let you tackle your landscape with confidence and ease, year after year.



BAGGER SYSTEMS

Enhance the Cub Cadet Signature Cut[™] with breakthrough bagging performance. Twin and triple bagger options are available to fit every zero-turn mower.





CUB CADET HAULER

Featuring four collapsible sides, the hauler can be folded flat for larger loads. Side access allows for easy unloading, and 10 cu. ft. offer plenty of space. When folded flat, it takes up 70% less space than a typical cart.





SNOW BLADE

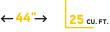
Quick-adjust 46-inch snow blade easily changes from straight ahead to 25 degrees for added versatility to clear snow and ice with ease. (Fits RZT® S/SX or Z-Force® S/SX).





LAWN SWEEPER

This 44-inch lawn sweeper has a brush that picks up more while skipping less. A 25 cu. ft. hopper holds it all and a dumping mechanism lets you easily empty even the largest loads without leaving the tractor's seat. With this offset design, you can both mow and sweep your lawn at the same time.



BROADCAST SPREADER

This heavy-duty 175 lbs multi-seasonal spreader can be used for snow and ice melting material or to spread fertilizer up to 4 ft. The time-saving easy installation requires minimal tools.





LIGHT KIT

High-illumination LEDs light up your mowing path, and provide safer mower operation in low visibility conditions for the ability to mow in early mornings or late evenings.







PRO Z^{**} 100

Exceeds expectations. Not budgets.

The PRO Z 100 allows you to go above and beyond without breaking the bank. Professional-grade suspension seats come standard. The 48-, 54- and 60-inch cutting decks featuring 10-gauge steel deck shells offer a variety of cutting widths. Maintenance-free sealed spindles and professional-grade EFI engines create a professional zero-turn rider that offers maximum value it its class.



Discharge restrictor kit



Power-assist twin bagger

PRO Z 100 accessories

		$- \bigcirc -$				
ATTACHMENT	148 L EFI	154 L EFI	160 L KW/KH EFI	148 S EFI	154 S EFI	160 S KW/KH EFI
Power-Assist Twin Bagger	•	•	•	•	•	•
48" Mulch Kit	•			•		
54" Mulch Kit		•			•	
60" Mulch Kit			•			•
Heavy-Duty Deck-Mounted Striping Kit	•	•	•	•	•	•
Discharge Restrictor Kit	•	•	•	•	•	•
12-Volt Outlet Kit	•	•	•	•	•	•
Light Kit	•	•	•	•	•	•
Wheel Weights	•	•	•	•	•	•
Tire Chains	•	•	•	•	•	•
Power Deck Lift	•	•	•	•	•	•





							RZISX				
	\bigcirc	\bigcirc	\bigcirc	\bigcirc	\bigcirc	\bigcirc	\bigcirc	\bigcirc	\bigcirc	\bigcirc	
	ZT1 42	ZT1 46	ZT1 50	ZT1 54	ZT2 50	ZT2 54	ZT2 60	RZT SX42 KH	RZT SX46 KH	RZT SX50	RZT SX54
ENGINE											
Cub Cadet certified engine		ıler® KT7000 in OHV, 725cc	23 HP Kawasaki® FR Series V-Twin OHV, 726cc	24 HP Kohler® KT7000 Series V-Twin OHV, 725cc		aki® FR Series HV, 726cc	24 HP Kawasaki® FR Series V-Twin OHV, 726cc	22 HP Kohler KT7000 Series, V-Twin OHV, 725 cc, with push button start	23 HP Kohler KT7000 Series, V-Twin OHV, 725 cc, with push button start	679cc Cub Cadet V-Twin EFI with push button start	23 HP Kawasaki ' FR Seriew V-Twin OH 726cc
MOWER DECK											
Deck type	Stamped	Aer	roForce [™] , fabric	ated		Force™, fabricate nforced leading		Stamped		Fabricated	1
Cutting width / blades	42" / twin blade	46" / twin blade	50" / triple blade	54" / triple blade	50" / triple blade	54" / triple blade	60" / triple blade	42" / twin blade	46" / twin blade	50" / triple blade	54" / tripl blade
Deck cutting height		1" -	4.5"			1"-4"			1.5"	- 4"	
Anti-scalping wheels	2 fro	ont ball	2 front bal	l + nose ball	2 f	ront ball + nose	ball		asable le gauge	3 greasable adjustable gauge	2 greasab adjustable gauge
Deck wash	Patented Sm	nartJet [™] high-pr	essure deck wa	ashing system		SmartJet [™] high ck washing sys		Patented Sm	artJet [™] high-pr	essure deck wa	shing syster
POWER SYSTEM											
Powertrain		Dual Hydro-Ge	ear® EZT-2200™		Dual H	⊣ydro-Gear® ZT	-2800™		Dual Hydro-Ge	ar® EZT-2200™	
Cruise control			-			-		Standard, foot operated			
STEERING											
Steering /turning radius	Lap bar / zero				Lap bar / zero			Steering-wheel with console and LED light / zero			
Front axle	2" X 2" tubular frame, offset to				2" X 2" tubular frame, offset to maximize trim edge and cut quality			Heavy-duty fabricated steel			
CHASSIS	maximize trim edge and cut quality										
Frame	Heavy-duty 2"x 2" tubular frame with e-coating corrosion defense system				Heavy-duty 2"x 2" tubular frame with e-coating corrosion defense system			Heavy-duty one-piece, full-length steel frame with e-coating corrosion defense system [†]			
ELECTRICAL SYSTEM											
Battery		12v 230 colo	d crank amps		12v 230 cold crank amps				12v 300 col	d crank amp	
OPERATION											
PTO clutch		Electric - finge	rtip engagemen	t	Electric - fingertip engagement				Electric - finger	tip engagemen	t
Deck lift	Foot oper	rated lift with 15	position dial he	eight adjust	Foot operated lift with 15 position dial height adjust			Hand lever / 8-position			
Seat		Premium high ba With patented su			Premium High Back Adjustable Seat with with Arm Rests and Patented Suspension System			Premium cushioned seat with armrests and increased stability and comfort			
Parking brake		tegrated Parking	. ,		Integrated Parking Brake in Lap Bars			Foot-operated pedal			
Mow in reverse	Re	evTek™ reverse r	mowing technol	ogy	RevTek [™] reverse mowing technology						
ADDITIONAL FEATURES			-							-	
FEATURES Front tires	11" x 6" - 5" Smooth			13" x 6.5" - 6" Smooth		13" x 5"	- 6" (rib)	13" x 5"	- 6" (rib)		
Rear tires	20" x 8" - 8'	" Turf Master		3" Turf Master	20" x 12" - 10" Turf Master		18″ x 8	.5" - 8"	18" x 9	9.5" - 8"	
Fuel tank capacity /gauge					3 Gallon (11.4 L)		(turf / Multi Trac) (turf / Multi Trac) 2.8 gal (10.6 L)				
Rear tow hitch	Standard			Standard				Optional			
WARRANTY ⁺									F		
Warranty	3-ye	ar limited reside	ential (no hour l Ibricated deck s	imit) / hell warranty ⁺		ed residential (n me frame and fa shell warranty	bricated deck	3-year limited residential (no hour limit) / limited lifetime fabricated deck shell warranty⁺			

😥 = Dealer Exclusive







Z-1	Z-FORCE SX			FORCE	LX	Z-FORCE S			
				\bigotimes					
Z-Force SX 48	Z-Force SX 54	Z-Force SX 60	Z-Force LX 48	Z-Force LX 54	Z-Force LX 60	Z-Force S 48	Z-Force S 54	Z-Force S 60	
24 HP Ka r	wasaki® FR V-Twin Ol	HV, 726cc	24 HP Kawasaki® FR V-Twin OHV, 726cc			24 HP Kohler® 7000 series KT-PRO V-Twin OHV, 725cc			
	Fabricated			Fabricated			Fabricated		
48" / triple blade	54" / triple blade	60" / triple blade	48" / triple blade	54" / triple blade	60" / triple blade	48" / triple blade	54" / triple blade	60" / triple blade	
	1"— 4"			1"— 4"			1"-4"		
2 greasable heavy-duty gauge	2 greasable hea 1 premium	vy-duty gauge / nose gauge	2 greasable heavy-duty gauge		vy-duty gauge / nose gauge	2 greasable heavy-duty gauge		avy-duty gauge / nose gauge	
	⊥ ed SmartJet™ high-pr deck washing system		Patent	⊥ ted SmartJet™ high-pr deck washing system			⊥ ed SmartJet™ high-pi deck washing systen		
Dua	al Hydro-Gear® ZT-31(00™	Du	al Hydro-Gear® ZT-31	00™	Dual Hydro-Gear® ZT-2800"			
S	Standard, foot-operate	d	-			Standard, foot-operated			
	Steering-wheel / zero)	Lap bar / zero			Steering-wheel / zero			
	lded / fabricated high- with tapered roller bea		Fully welded / fabricated high-strength steel with tapered roller bearings			Fully welded / fabricated high-strength steel with sealed ball bearings			
full-leng	reinforced fully welde gth steel frame with e rrosion defense syste	-coating	Heavy-duty reinforced fully welded one-piece full-length steel frame with e-coating corrosion defense system'			Heavy-duty reinforced fully welded one-piece full-length steel frame with e-coating corrosion defense system [†]			
1.	2v 230 cold crank am	p	12v 230 cold crank amp			12v 230 cold crank amp			
Elect	tric - fingertip engage	ment	Electric - fingertip engagement			Elect	tric - fingertip engage	ement	
Hand lever	r / 15 positions / sprin	g-assisted	Hand lever / 15 positions / spring-assisted			Hand lever / 15 positions / spring-assisted			
	justable high-back EV seat with armrests	-	Deluxe adjustable high back elasticity vibration control (EVC) comfort seat with armrests			Adjustable 18" high-back seat with armrests			
	Foot-operated pedal		Integrated system in lap bars			Foot-operated pedal			
RevTek	RevTek [™] reverse mowing technology		RevTek [™] reverse mowing technology			RevTek [™] reverse mowing technology			
13'	13" x 6.5" — 6" (Multi Trac)			3" x 6.5" — 6" (smooth	n)		13" x 5" — 6" (rib)		
22"	" x 9.5" — 12" (Multi Tr	ac)		22" x 9.5" — 12" (turf)	1		20" x 10" — 8" (turf)		
Twin 2.8 g	gal / 10.6 L (5.6 gal / 2 with sight gauge	1.2 L total)	Twin 2.8 gal / 10.6	L (5.6 gal / 21.2 L tota	al) with sight gauge	2.8 g	al (10.6 L) with sight	gauge	
Standard with high profile bumper			Standard with high profile bumper			Standard			
4-year	/ 500-hour limited wa	arrantyt	4-year	/ 500-hour limited wa	arranty ⁺	3-year lin	nited warranty / (no h	iour limit)†	

STRONG AS STEEL. EASY AS IT GETS.

Only Cub Cadet is pushing the boundaries of what walk-behind mowers can do. The Signature Cut™ Series offers ten models of push and self-propelled mowers unrivaled in their strength and power. And the one-of-a-kind driving system offers effortless and optimum maneuverability allowing you to cut around curved landscaping and hard-to-reach places.



MY SPEED® WALK-BEHIND MOWERS

- Variable My Speed® drive system for setting your own pace
- High wheels or caster wheels
- Push button start on select models
- 3-in-1 standard (bag, mulch and side discharge)
- Soft touch grip handles



ALL-WHEEL DRIVE MOWER

- Push button start with Autochoke and SureStart guarantee®
- Cub Cadet Signature Cut[™]
- 196cc Cub Cadet OHV engine
- 21" cutting width
- Selectable FWD, RWD or All Wheel Drive



WALK-BEHIND MOWERS

- Recoil start with Autochoke and SureStart guarantee®
- Cub Cadet Signature Cut[™]
- 3-in-1 standard (bag, mulch and side discharge) on select models



WIDE-AREA WALK-BEHIND MOWERS

- Push button or key start with Autochoke and SureStart guarantee®
- Cub Cadet Signature Cut[™]
- 195cc and 382cc Cub Cadet OHV engines
- 28" and 33" cutting width
- Caster front wheels



TRIMMER MOWER

- 159cc Cub Cadet OHV
- 22" cutting swath
- 0.155" guick no tools line replacement
- Dual line with adjustable trimming height
- Standard debris and trailing shield
- 14" x 2" rear tires with bearings



WE RECOMMEND THESE CUB CADET ACCESSORIES:

Extreme Blades

Engine oil

EFFORTLESS!

"I have had my mower for 2 weeks now. Mine cranked on the first pull. And all I had to do was walk behind it. Effortless!" Mississippi, U.S.

CUSTOMER RATING $\star \star \star \star \star$





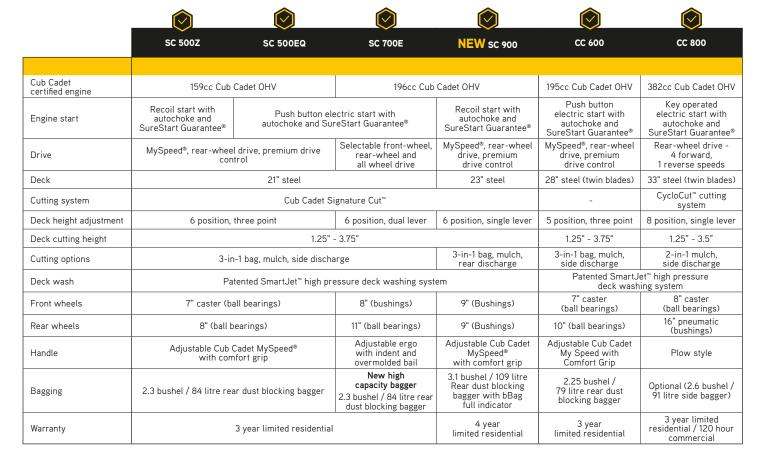
PUSH MOWERS

SELF-PROPELLED MOWERS

	CC 100	SC 100	SC 100HWH	SC 300	SC 300HW	SC 500HW	SC 500HW ES	
Cub Cadet certified engine		159cc Cub Cadet OHV			159cc Cub	Cadet OHV		
Engine start	Recoil start wit	h autochoke and SureS	tart Guarantee®	Recoil start wi	th autochoke and SureS	tart Guarantee®	Push button electric start with autochoke and SureStart Guarantee®	
Drive		Push		Single Speed Front-Wheel Drive	MySpeed®, front-wheel drive, premium drive control		ear-wheel drive, drive control	
Deck		21" steel		21" steel				
Cutting system	-	Cub Cadet S	ignature Cut™		Cub Cadet Signature Cut [™]			
Deck height adjustment		6 position, dual lever			6 position, dual lever			
Deck cutting height		1.25" - 3.75"		1.25" - 3.75"				
Cutting options	2-in-1 mulch, side discharge	3-In-1 bag, mulc	h, side discharge	3-In-1 bag, mulch, side discharge				
Deck wash	Patented SmartJ	et™ high pressure deck	washing system	Patented SmartJet [™] high pressure deck washing system			system	
Front wheels	7" (bushings)	8" (bu	shings)	8" (bu	shings)	8" (ball bearings)		
Rear wheels	8" (bus	8" (bushings) 11" (bushings)		8" (Bushings)	ings) 11" (ball bearings)			
Handle	3 way adjustable loop with indent			Adjustable Ergo with Indent and Overmolded Bail		ith comfort grip		
Bagging	N/A		67 litre rear ting bagger		67 litre rear ing bagger	2.3 bushel / 84 litre r	ear dust blocking bagger	
Warranty	3	year limited residentia	al		3 year limite	ed residential		

SELF-PROPELLED MOWERS

WIDE AREA MOWER



🚫 = Dealer Exclusive

CHOICES OF STRENGTH FOR THE TASK AT HAND

High-performance innovations meet heavy-duty strength to deliver the tools you need to keep your yard looking its best. From trimmers to log splitters, tillers to leaf blowers, and everything in between, Cub Cadet has engineered a line of products to not just help you get the job done, but get it done better.

SPLIT LOGS FAST. CUT THROUGH CHORES FASTER.

Cub Cadet log splitters deliver smart thinking that others can't match. Their precision-made beam, rugged cast-iron wedge, and robust cast-steel foot plate ensure years of operation.

25 TONS LOG SPLITTER

- 208cc Cub Cadet OHV engine
- 16" x 4.8" transport wheels
- Resharpenable cast-iron splitting wedge
- 19 seconds cycle with auto return
- 9.5 GPM hydro pump
- Polymer fenders

27 TONS LOG SPLITTER

- 277cc Cub Cadet OHV engine
- 16" x 4.8" transport wheels
- Resharpenable cast-iron splitting wedge
- 15 seconds cycle with auto return
- 13 GPM hydro pump

HORIZONTAL OR VERTICAL

Diamond-tread steel fenders

WASHES AWAY THE COMPETITION.

Blast through dirt and your to-do list with this high-performance pressure washer. The premium quality parts provide durability while the pumps provide steady pressure for consistency. So whether you're prepping your home for a new coat of paint or cleaning your patio, a Cub Cadet pressure washer will get the job done.

PRESSURE WASHER CC 3400

- 208cc Cub Cadet engine
- 3400 PSI / 2.5 GPM
- 10" 4-ply pneumatic wheels
- AAA Pro axial cam pump
- 5/16" x 25' Morflex hose

PRESSURE WASHER CC 4033

- 270cc Honda® GX270 engine
- 4000 PSI / 3.5 GPM
- 13" 4-ply pneumatic
- AAA Triplex with PowerBoost pump
- 3/8" x 50' Monster hose



PRESSURE WASHER CC 3600

- 200cc Honda[®] GX200 engine
- 3600 PSI / 2.5 GPM
- 10" 4-ply pneumatic wheels
- AAA Pro axial cam pump
- 5/16" x 25' Monster hose







TOUGH AND STEADY PRESSURE





FULL-FORCE STRENGTH. EXACT PRECISION.

There's a certain kind of strength in versatility. A kind of strength you'll find in Cub Cadet chore equipement. You can have professional results for years to come, without paying a professional. That's smart thinking.



CHALLENGE EVERYTHING. SACRIFICE NOTHING.

The Cub Cadet Challenger[™] Series of UTVs is redefining utility. With features that come standard, this fully stacked, fully loaded lineup offers unmatched versatility, strength and capability so you can seize any day. Whether you're putting in a hard day of work or play, the Challenger Series has everything you could need, want and didn't expect, because sometimes the grass is greener where there is no grass.



REAR ACCESSORY MOUNTING RACK

Save cargo space with our exclusive B-pillar mounting racks, which hold up to eight spring-loaded accessory rack tubes.

- 1. Accessory rack tubes
- 2. Spare tire mount
- 3. Chainsaw boot and mount kit
- 4. Gun boot and mount kit

FRONT ACCESSORY MOUNTING PANEL

The mounting panel above the windshield conveniently routes wires within the A-pillars.

Four-cube LED light
Dual 11.5" LED light bar



WINDSHIELDS AND WINDOWS

Enclose the cab quickly with the addition of upper doors and a rear window.

- 7. Upper doors
- 8. Scratch-resistant vented polycarbonate
- 9. Scratch-resistant folding polycarbonate
- 10. Rear window



MORE BOUNDS. LESS BOUNDARIES.

With the MX 550 and MX 750, there's no limit to your adventures or your imagination. Customize your UTV to fit you and your lifestyle. And only at Cub Cadet, premium features come standard. So whether you're tackling a tough job or some tough trails, you'll be ready from the minute you leave the dealership.



TIGHTLY PACKED POWER.

Compact enough to fit in the bed of a standard-sized pickup truck, this machine comes stacked with heavy-duty features, strong hauling capacities and an array of rugged attachments. The new Challenger[™] 400 4x4 comes equipped with four-wheel drive versatility and enhanced ground clearance.

Available colour Available fender kits (sold separately)



CHALLENGER 400 4x4

- 404cc Subaru[®] EX40 air-cooled engine
- Speed up to 40 kph (25 mph)
- 4WD, automatic CVT transmission
- Automatic locking front / selectable locking rear differential
- Heavy-duty coilover shocks

STANDARD PACKAGE INCLUDES:

Hard roof	Adjustable headrests
LED brake light	Led headlights
Adjustable driver's seat	Heavy-duty shocks
Steel bumper	Alloy wheels
Flip-down tailgate	Auto-locking front differential
Rear locking differential	Four-wheel disc brakes
Off-road tires	





*as rated by the engine manufacturer

+ Limited warranty – 5-year chassis and front axle, unlimited hours, 3-year and 4-year powertrain (engine and transmission) unlimited hours. Normal wear parts 30 days. For full warranty details visit cubcadet.ca or see your local dealer.

This brochure is for advertisement purposes only. The product depictions are not meant to be used or relied upon as a substitute for the safety and information that is published in the respective operator's manual. Before operating the machine, read, understand and follow all instructions in the manual and on the machine. Specifications and programs are subject to change without notice. For product details, see your participating Cub Cadet local dealer. Models subject to limited availability.

Images may not reflect dealer inventory and/or unit specifications.









