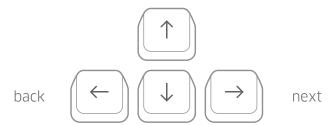

## Use the arrow keys to easily navigate through the course.




# **ELECTRIC FENCE**



#### **DESCRIPTION**

Steel wire that is highly resistant and highly conductive to electricity. It has a galvanized coating Class I and/or Class III.


#### **ELECTRIC FENCE**



#### **FEATURES**


- Highly resistant steel that is safer, tougher and has more tensile strength than average wire.
- Reeled in a special way which makes it easier to unwind.
- Comes in a new 25 kg size, making it easier to handle





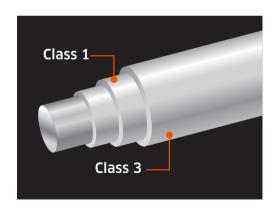
#### **FEATURES**


- High tensile.
- Heavy duty galvanized.
- Breaking strength of 170 to 200 ksi.
- UPC Coded.



#### **ADVANTAGES**

- Safer! Steel that is more resistant to cutting. Offers better electric conductivity.
- Made with high carbon steel that requires minimal maintenance, it will not sag.
- Resists rust due to its galvanized coating Class I and/or Class III.
- Allows spacing of 20 meters between posts without the wire sagging.





#### **ADVANTAGES**

- Extra strength.
- •Long lasting.
- •Saves 77% on posts.
- Added electric conductivity.
- Corrosion and rust resistant.
- Easy to unroll and install.
- Meets ASTM 845.
- Meets ASTM-A-641.



- Agricultural.
  - Stationary interior fencing for controlling livestock.
  - Predatory control, prevents the passage of undesired animals.
- Residential/Industrial.
  - Additional protection for the top of fences or walls.





















#### **TECHNICAL SPECIFICATIONS**

#### Electric Fence Wire Class 3

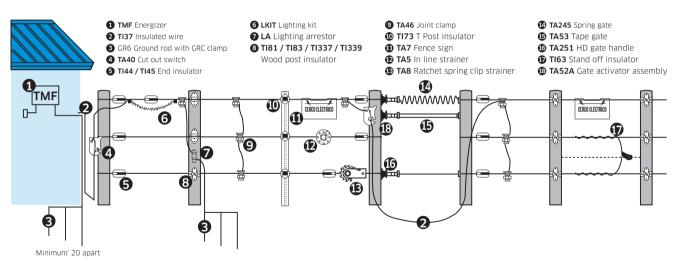
Gauge	Steel Grade	Wire Diameter	Weight	Length	Rolls Diam. Approx.	Rolls per Pallet	Deacero Part No.
		(")		(′)	(′)		
12.5	1049	0.099	66	2640	1.97	20	5655
12.5	1049	0.099	100	4000	1.97	20	5658
12.5	1049	0.099	100	4000	1.97	20	5663

#### **Electric Fence Wire Spools**

Gauge	Mile Length	Spools per Box	Approx. Weight per Box	Boxes per Pallet	Deacero Part No.
14	1/2	1	44	36	5681
14	1/4	2	44	36	5680
17	1/2	2	40	36	5683
17	1/4	4	40	36	5682

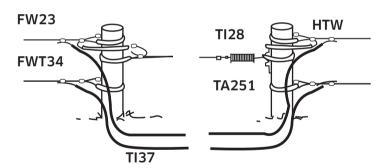


#### **INSTALLATION GUIDE**

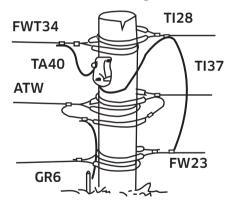


### **INSTALLATION GUIDE**

#### Underground insulated wire and gate handle



#### Cut off switch and ground rod



### Thanks!

Now it's time to test what you have learned in this course. Complete the Electric Fence guiz.

