Covers **2,500** sq. ft.







EARLY SPRING:

Apply Corn Gluten Weed Preventer plus Lawn Food. **LATE SPRING:** Apply Love Your Soil to feed the soil.

SUMMER: Apply Organic Lawn Food.

Apply Mag-i-Cal to feed your soil and adjust pH.



Ask for a FREE copy of our New American Lawn Guide or go to www.newamericanlawn.com

FEEDING AND WEEDING YOUR LAWN

Jonathan Green Corn Gluten Weed Preventer plus Lawn Food prevents crabgrass and other broadleaf weeds from growing while feeding your lawn. Apply in early spring, before target weeds germinate. For quicker greening and better weed control, apply up to 4 times a year, in early and late spring, early summer and early fall. Based on the nature of this product, it may take a few years to control severe weed populations. Please follow directions for use below for best results.

DIRECTIONS FOR USE

Apply to a dry, recently moved lawn using a broadcast-rotary or drop spreader. Apply one bag per 2,500 square feet. For best results, water lightly after applying if rain is not forecast within 24 hours. This product works best when applied, watered in, and allowed to dry for 2 to 3 days. Excessive rainfall or irrigation may require re-application for effective weed control.

GARDEN APPLICATIONS

Also for use in flower gardens, in and around bedding plants, annual and perennial bulbs, roses, shrubs and landscape plantings with established root systems. Prepare area to be treated by turning under or pulling established weeds. Apply one cup per 500 square feet into newly planted or established flower or planting beds. We recommend you use garden gloves or a hand spreader when applying. Water the treated area lightly after application.

The following settings are approximate. An accurate calculation can be made by application to 1,000 sq. ft. and adjusting spreader opening to apply 3 lbs. per 1,000 sq. ft. Settings are based on an average walking speed. Reduce setting for slower speed; raise setting for higher speed. Check your spreader on 250 square feet and adjust to apply at the rate of .75 lbs. per 250 square feet. Sweep (do not wash) all fertilizer materials from surfaces immediately after application, because certain fertilizer ingredients can cause permanent stains. Wash out spreader after each use and allow it to dry thoroughly. Treat any exposed metal spreader areas with oil to reduce corrosion.

Earthway

New American Lawn Deluxe & Pro 17

BROADCAST (ROTARY) SPREADERS

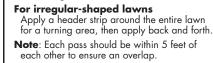
EZ Republic (Ortho) ACE - Greenthumb Agway - Fertilome Precision Greenling (Red Devil) Scotts Rotary Scotts EasyGreen

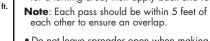
DROP SPREADERS EZ Republic (Ortho) Red Devil

For rectangular lawns Apply two header strips across each end for

a turning area. Then apply back and forth in the longest direction.

USAGE TIPS





- Do not leave spreader open when making turns. • For best results, do not apply on a windy day. Swath will vary due to weather conditions, product used and
- walking speed. • To determine how much coverage you need, multiply the length of your lawn by its width. This equals your total square footage. Deduct any non-lawn areas (house, gardens, walkways, etc.). One bag covers 2,500 sq. ft. of lawn area.

Hold eye open and rinse slowly and gently with water for 15-20 minutes Remove contact lenses, if present, after the first 5 minutes, then continue

rinsing eye. Call a poison control center or doctor for treatment advice.

If on Skin Rinse skin immediately with plenty of water for 15-20 minutes. Move

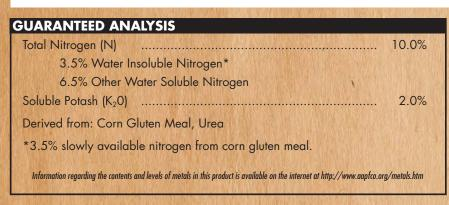
If Ingested Do not induce vomiting unless told to do so by a poison control center

Call a poison control center or doctor for further treatment advice.

from moisture and light. Seller makes no warranty, expressed or implied, concerning the use of this product

other than as indicated on the label. Buyer assumes all risk of use and/or handling if such use is contrary

If your spreader is not listed here, or if you bought a Jonathan Green spreader prior to 2017, please visit www.jonathangreen.com for the correct setting.



Apply this product only to your lawn or garden and sweep any product that lands on the driveway, sidewalk or street back onto your lawn or garden. Also, sweep fertilizer off concrete surfaces to avoid

FOR CHEMICAL SPILL, LEAK, FIRE OR EXPOSURE CALL: CHEMTREC 1-800-424-9300.

FOR MEDICAL EMERGENCIES ONLY CALL: 1-800-420-9347 We have made every effort in the



My Pledge Of Satisfaction Check with your local Cooperative Extension Agency to obtain specific information on local turf best management practices. Check with your county or city government to determine if there are local regulations for fertilizer use. any reason, you are not satisfied, please write and describe the problem. Our lawn specialists will make every effort to assure applications from late fall to early spring in certain areas.

Sign up to receive timely lawn tips applications from late fall to early spring in certain areas.





Distributed & Guaranteed by Jonathan Green, Inc. POB 326, Farmingdale, NJ 07727

In Maryland apply this product at no more than 6 lbs. per 1,000 sq. ft.

STORAGE AND DISPOSAL